


# WEATHERPROOF

Southwire weatherproof products provide rugged protection to the outdoor electrical wiring. Made with aluminum die cast that covered with powder coat paint to add layer of protection and engineered plastic with UV protection. Products are designed to meet the Underwriters Laboratories standards as well as NEC® electrical code.

Metallic Boxes & Covers
Nonmetallic Boxes & Covers
Metallic & Nonmetallic While in Use Covers
Lighting and Accessories



# DIE CAST ALUMINUM BOXES SINGLE GANG BOXES

## 3 HOLE

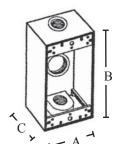








UL® Listed and 2011 NEC® NEMA® 3R Compliant NEMA FB 1



## **FEATURES**

- 18 cubic inch capacity
- 1/2", 3/4" or 1" threaded hub
- Superior commercial quality die cast metal construction
- Boxes include 2 closure plugs, grounding screws and mounting lugs
- Installation instructions included
- Gray, bronze and white

## **APPLICATIONS**

- UL listed for wet locations
- For wall or pole mounting of outdoor outlets, switches or floodlights

## STANDARD MATERIAL

• Copper free aluminum

## STANDARD FINISH

• Premium powder coat finish

PART #	THREADED HUB	COLOR	MASTER QTY.	WEIGHT/ Case (LBS.)	A	В	С
WB1350	1/2"	GRAY	25	15	2.81"	4.56"	2"
WB1350B	1/2"	BRONZE	25	15	2.81"	4.56"	2"
WB1350W	1/2"	WHITE	25	15	2.81"	4.56"	2"
WB1375	3/4"	GRAY	25	15	2.81"	4.56"	2"
WB1375B	3/4"	BRONZE	25	15	2.81"	4.56"	2"
WB1375W	3/4"	WHITE	25	15	2.81"	4.56"	2"
WB13100	1"	GRAY	25	13	2.81"	4.56"	2"

## 4 HOLE

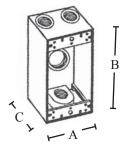


WB1450





UL® Listed and 2011 NEC® and NEMA® 3R Compliant



#### **FEATURES**

- 18 cubic inch capacity
- 1/2" or 3/4" threaded hub
- Superior commercial quality die cast metal construction
- Boxes include closure plugs, grounding screws and mounting lugs
- Installation instructions included
- Gray, bronze and white

## **APPLICATIONS**

- UL listed for wet locations
- For wall or pole mounting of outdoor outlets, switches or floodlights

## STANDARD MATERIAL

Copper free aluminum

## STANDARD FINISH

PART #	THREADED HUB	COLOR	MASTER QTY.	WEIGHT/ Case (LBS.)	A	В	С
WB1450	1/2"	GRAY	25	14	2.81"	4.56"	2"
WB1450B	1/2"	BRONZE	25	14	2.81"	4.56"	2"
WB1450W	1/2"	WHITE	25	14	2.81"	4.56"	2"
WB1475	3/4"	GRAY	25	14	2.81"	4.56"	2"

# DIE CAST ALUMINUM BOXES SINGLE GANG BOXES

## 5 HOLE

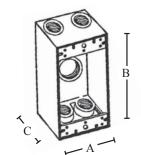


WB1550





UL® Listed and 2011 NEC® and NEMA® 3R Compliant



## **FEATURES**

- 18 cubic inch capacity
- 1/2" or 3/4" threaded hub
- Superior commercial quality die cast metal construction
- Boxes include closure plugs, grounding screws and mounting lugs
- Installation instructions included
- Gray

## **APPLICATIONS**

- UL listed for wet locations
- For wall or pole mounting of outdoor outlets, switches or floodlights

## STANDARD MATERIAL

Copper free aluminum

## STANDARD FINISH

• Premium powder coat finish

PART #	HUB	QTY.	CASE (LBS.)	A	В	C
WB1550	1/2"	25	13	2.81"	4.56"	2"
WB1575	3/4"	25	13	2.81"	4.56"	2"

## 5 HOLE SIDE OPENING

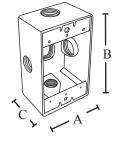


WB1550X





UL® Listed and 2011 NEC® and NEMA® 3R Compliant



## **FEATURES**

- 18 cubic inch capacity
- 1/2", 3/4" or 1"threaded hub
- Superior commercial quality die cast metal construction
- Boxes include closure plugs, grounding screws and mounting lugs
- Installation instructions included
- Gray

## **APPLICATIONS**

- UL listed for wet locations
- For wall or pole mounting of outdoor outlets, switches or floodlights

## STANDARD MATERIAL

Copper free aluminum

## STANDARD FINISH

PART #	THREADED Hub	MASTER QTY.	WEIGHT/ CASE (LBS.)	A	В	С
WB1550X	1/2"	25	13	2.81"	4.56"	2"
WB1575X	3/4"	25	13	2.81"	4.56"	2"
WB15100X	1"	25	13	2.81"	4.56"	2"

# **DIE CAST ALUMINUM BOXES SINGLE GANG BOXES**

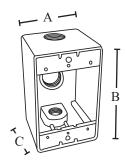
## 3 HOLE DEEP



WDB1350



UL® Listed and 2011 NEC® and NEMA® 3R Compliant



## **FEATURES**

- 28 cubic inch capacity
- 1/2", 3/4" or 1" threaded hub
- Superior commercial quality die cast metal construction
- Boxes include closure plugs, grounding screws and mounting lugs
- Installation instructions included
- · Gray, bronze and white

## **APPLICATIONS**

- UL listed for wet locations
- For wall or pole mounting of outdoor outlets, switches or floodlights

## STANDARD MATERIAL

Copper free aluminum

## STANDARD FINISH

• Premium powder coat finish

PART #	THREADED HUB	COLOR	MASTER QTY.	WEIGHT/ CASE (LBS.)	A	В	С
WDB1350	1/2"	GRAY	20	16	2.81"	4.56"	2.62"
WDB1350B	1/2"	BRONZE	20	16	2.81"	4.56"	2.62"
WDB1350W	1/2"	WHITE	20	16	2.81"	4.56"	2.62"
WDB1375	3/4"	GRAY	20	16	2.81"	4.56"	2.62"
WDB1375B	3/4"	BRONZE	20	16	2.81"	4.56"	2.62"
WDB1375W	3/4"	WHITE	20	16	2.81"	4.56"	2.62"
WDB13100	1"	GRAY	20	16	2.81"	4.56"	2.62"

## 5 HOLE DEEP SIDE OPENING



WDB1550X





UL® Listed and 2011 NEC® and NEMA® 3R Compliant



## **FEATURES**

- 28 cubic inch capacity
- 1/2", 3/4" or 1" threaded hub
- Superior commercial quality die cast metal construction
- · Boxes include closure plugs, grounding screws and mounting lugs
- Installation instructions included
- Gray

## **APPLICATIONS**

- UL listed for wet locations
- For wall or pole mounting of outdoor outlets, switches or floodlights

## STANDARD MATERIAL

Copper free aluminum

## STANDARD FINISH

# DIE CAST ALUMINUM BOXES DOUBLE GANG BOXES

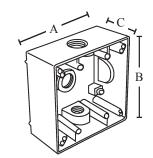
## 3 HOLE







UL® Listed and 2011 NEC® and NEMA® 3R Compliant



## **FEATURES**

- · 31 cubic inch capacity
- 1/2", 3/4" or 1" threaded hub
- Superior commercial quality die cast metal construction
- Boxes include closure plugs, grounding screws and mounting lugs
- Installation instructions included
- Gray, bronze and white

## **APPLICATIONS**

- UL listed for wet locations
- For wall or pole mounting of outdoor outlets, switches or floodlights

## STANDARD MATERIAL

Copper free aluminum

## STANDARD FINISH

• Premium powder coat finish

PART #	THREADED Hub	COLOR	MASTER QTY.	WEIGHT/ Case (LBS.)	A	В	C
WB2350	1/2"	GRAY	10	22	4.56"	4.56"	2"
WB2350B	1/2"	BRONZE	10	22	4.56"	4.56"	2"
WB2350W	1/2"	WHITE	10	22	4.56"	4.56"	2"
WB2375	3/4"	GRAY	10	22	4.56"	4.56"	2"
WB2375B	3/4"	BRONZE	10	22	4.56"	4.56"	2"
WB2375W	3/4"	WHITE	10	22	4.56"	4.56"	2"
WB23100	1"	GRAY	10	22	4.56"	4.56"	2"

## 4 HOLE



WB2450





UL® Listed and 2011 NEC® and NEMA® 3R Compliant

PART #	THREADED HUB	MASTER QTY.	WEIGHT/ CASE (LBS.)	A	В	С
WB2450	1/2"	10	21	4.56"	4.56"	2"
WB2475	3/4"	10	21	4.56"	4.56"	2"

## **FEATURES**

- 31 cubic inch capacity
- 1/2" or 3/4" threaded hub
- Superior commercial quality die cast metal construction
- Boxes include closure plugs, grounding screws and mounting lugs
- Installation instructions included
- Gray

## **APPLICATIONS**

- UL listed for wet locations
- For wall or pole mounting of outdoor outlets, switches or floodlights

## STANDARD MATERIAL

Copper free aluminum

## STANDARD FINISH

# DIE CAST ALUMINUM BOXES DOUBLE GANG BOXES

## 5 HOLE





PART #

WB2550

WB2575

THREADED

1/2"

3/4"



UL® Listed and 2011 NEC® and NEMA® 3R Compliant

WEIGHT/

CASE (LBS.)

20

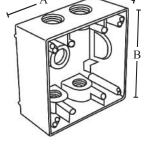
20

MASTER

QTY.

10

10



A

4.56"

4.56"

В

4.56"

4.56"

2"

2"

#### **FEATURES**

- 31 cubic inch capacity
- 1/2" or 3/4"threaded hub
- Superior commercial quality die cast metal construction
- Boxes include closure plugs, grounding screws and mounting lugs
- Installation instructions included
- Gray

## **APPLICATIONS**

- UL listed for wet locations
- For wall or pole mounting of outdoor outlets, switches or floodlights

## STANDARD MATERIAL

Copper free aluminum

## STANDARD FINISH

• Premium powder coat finish

## 7 HOLE



WB2750



C (UL) US

UL® Listed and 2011 NEC® and NEMA® 3R Compliant

PART #	THREADED HUB	MASTER QTY.	WEIGHT/ Case (LBS.)	A	В	С
WB2750	1/2"	10	20	4.56"	4.56"	2"
WB2775	3/4"	10	20	4.56"	4.56 "	2"

## **FEATURES**

- 31 cubic inch capacity
- 1/2" or 3/4" threaded hub
- Superior commercial quality die cast metal construction
- Boxes include closure plugs, grounding screws and mounting lugs
- Installation instructions included
- Gray

## **APPLICATIONS**

- UL listed for wet locations
- For wall or pole mounting of outdoor outlets, switches or floodlights

## STANDARD MATERIAL

• Copper free aluminum

## STANDARD FINISH

# **DIE CAST ALUMINUM BOXES DOUBLE GANG BOXES**

## 5 HOLE DEEP





PART#

WDB2550

WDB2575

WDB25100





UL® Listed and 2011 NEC® and NEMA® 3R Compliant

WEIGHT/

CASE (LBS.)

21

21

21

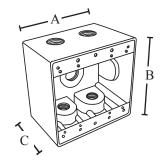
**MASTER** 

QTY.

10

10

10



4.56"

4.56"

4.56"

В

4.56"

4.56 '

4.56"

2.62"

2.62"

2.62"

- 40 cubic inch capacity
- 1/2", 3/4" or 1" threaded hub
- Superior commercial quality die cast metal construction
- Boxes include closure plugs, grounding screws and mounting lugs
- Installation instructions included

## **APPLICATIONS**

- UL listed for wet locations
- · For wall or pole mounting of outdoor outlets, switches or floodlights

## STANDARD MATERIAL

Copper free aluminum

## STANDARD FINISH

Premium powder coat finish

## 5 HOLE SIDE OPENING

**THREADED** 

HUB

1/2"

3/4"

1"



WB2550X







## **FEATURES**

- 31 cubic inch capacity
- 1/2", 3/4" or 1" threaded hub
- Superior commercial quality die cast metal construction
- Boxes include closure plugs, grounding screws and mounting lugs
- · Installation instructions included
- Gray

## **APPLICATIONS**

- UL listed for wet locations
- For wall or pole mounting of outdoor outlets, switches or floodlights

## STANDARD MATERIAL

• Copper free aluminum

## STANDARD FINISH

# **DIE CAST ALUMINUM BOXES DOUBLE GANG BOXES**

## 6 HOLE SIDE OPENING





PART#

WB2650X

WB2675X



UL® Listed and 2011 NEC® and NEMA® 3R Compliant

WEIGHT/

CASE (LBS.)

19

19

4.56"

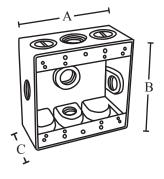
4.56'

**MASTER** 

QTY.

10

10



## **FEATURES**

- 31 cubic inch capacity
- 1/2" or 3/4" threaded hub
- Superior commercial quality die cast metal construction
- Boxes include closure plugs, grounding screws and mounting lugs
- Installation instructions included
- Gray

## **APPLICATIONS**

- UL listed for wet locations
- For wall or pole mounting of outdoor outlets, switches or floodlights

## STANDARD MATERIAL

• Copper free aluminum

#### STANDARD FINISH

• Premium powder coat finish

## 7 HOLE SIDE OPENING

THREADED

HUB

1/2"

3/4"



WB2775X







UL® Listed and 2011 NEC® and NEMA® 3R Compliant

PART #	THREADED Hub	Master Qty.	WEIGHT/ Case (LBS.)	A	В	C
WB2750X	1/2"	10	19	4.56"	4.56"	2"
WB2775X	3/4"	10	19	4.56"	4.56 "	2"

## **FEATURES**

2"

2"

4.56"

4.56 "

- · 31 cubic inch capacity
- 1/2" or 3/4" threaded hub
- · Superior commercial quality die cast metal construction
- Boxes include closure plugs, grounding screws and mounting lugs
- Installation instructions included
- Gray

## **APPLICATIONS**

- UL listed for wet locations
- For wall or pole mounting of outdoor outlets, switches or floodlights

## STANDARD MATERIAL

Copper free aluminum

## STANDARD FINISH

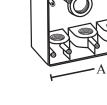
# DIE CAST ALUMINUM BOXES TRIPLE GANG BOXES

7 HOLE









UL® Listed and 2011 NEC® and NEMA® 3R Compliant

PART #	THREADED HUB	MASTER QTY.	WEIGHT/ CASE (LBS.)	A	В	С
WB3750	1/2"	5	11	6.374"	4.56"	2.625"
WB3775	3/4"	5	10	6.374"	4.56"	2.625"
WB37100	1"	5	9	6.374"	4.56"	2.625"

#### FEATURES

- 54 cubic inch capacity
- 1/2", 3/4" or 1" threaded hub
- Superior commercial quality die cast metal construction
- Boxes include closure plugs, grounding screws and mounting lugs
- Installation instructions included
- Gray

В

## **APPLICATIONS**

- UL listed for wet locations
- For wall or pole mounting of outdoor outlets, switches or floodlights

## STANDARD MATERIAL

Copper free aluminum

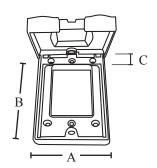
## STANDARD FINISH

# **DIE-CAST ALUMINUM COVERS SINGLE GANG COVERS**

## 10-IN-1 VERTICAL & HORIZONTAL MULTI-USE COVER









UL® Listed and 2011 NEC® and NEMA® 3R Compliant

PART #	COLOR	MASTER QTY.	WEIGHT/ CASE (LBS.)	A	В	С
WC1V12	GRAY	20	22	2.81"	4.56"	.551"
WC1V12B	BRONZE	20	22	2.81"	4.56"	.551"
WC1V12W	WHITE	20	22	2.81"	4.56"	.551"

## **FEATURES**

- Aluminum cast cover with spring loaded lid
- · Can be mounted vertically or horizontally
- Heavy duty die cast metal construction
- · Weather seal gasket to block moisture
- Roomy interior provides space for switches
- Lockable
- Snap in configuration enables tool free installation
- Maximum corrosion resistant fabrication
- Gray, bronze and white

## **APPLICATIONS**

- UL listed for wet locations
- For use with single gang outdoor device box

#### STANDARD MATERIAL

• Precision die cast aluminum

## STANDARD FINISH

• Premium powder coat finish

























## 1 OR 3 HOLE RECTANGLE



WCR1150

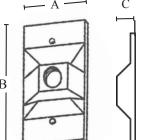


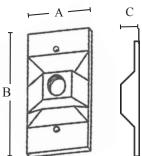
WCR1350











## **FEATURES**

- 1 or 3 hole 1/2" threaded hub
- Includes gasket and screws
- Fits FS device boxes
- · Superior commercial quality die cast metal construction
- · Installation instructions included
- Gray, bronze and white

## **APPLICATIONS**

- UL listed for wet locations
- Fits FS device boxes

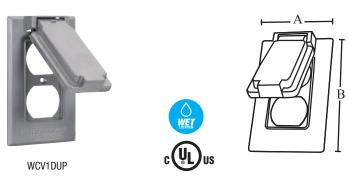
## STANDARD MATERIAL

Copper free aluminum

## STANDARD FINISH

PART#	# OF Holes	COLOR	THREADED HUB	MASTER QTY.	WEIGHT/ CASE (LBS.)	А	В	С
WCR1150	1	GRAY	1/2"	50	14	2.79 "	4.55"	.99"
WCR1150W	1	WHITE	1/2"	50	14	2.79 "	4.55"	.99"
WCR1350	3	GRAY	1/2"	50	14	2.79 "	4.55"	.99"
WCR1350B	3	BRONZE	1/2"	50	14	2.79 "	4.55"	.99"
WCR1350W	3	WHITE	1/2"	50	14	2.79 "	4.55"	.99"

## **DUPLEX VERTICAL**



UL® Listed and 2011 NEC® and NEMA® 3R Compliant

PART #	MASTER QTY.	WEIGHT/ CASE (LBS.)	A	В
WCV1DUP	50	25	2.81"	4.56"

#### **FEATURES**

- Aluminum cast cover with a spring loaded lid
- Weather seal gasket to block moisture
- Superior commercial quality die cast metal construction
- Installation instructions included
- Gray

## **APPLICATIONS**

- UL listed for wet locations
- For use with single gang outdoor device box

## **STANDARD MATERIAL**

Precision die cast zinc

## STANDARD FINISH

• Premium powder coat finish

## **DUPLEX HORIZONTAL**





UL® Listed and 2011 NEC® and NEMA® 3R Compliant NEMA FB 1

PART#	COLOR	MASTER QTY.	WEIGHT/ CASE (LBS.)	A	В
WCH1DUP	GRAY	50	35	4.56 "	2.81"
WCH1DUPB	BRONZE	50	35	4.56 "	2.81"
WCH1DUPW	WHITE	50	35	4.56 "	2.81"

## **FEATURES**

- Heavy aluminum cast cover with a spring loaded lid
- Weather seal gasket to block moisture
- Superior commercial quality die cast metal construction
- Installation instructions included
- Gray, bronze or white

## **APPLICATIONS**

- UL listed for wet locations
- Will fit all duplex receptacles in single outlet boxes

## STANDARD MATERIAL

• Precision die cast aluminum

## STANDARD FINISH

# **DIE-CAST ALUMINUM COVERS SINGLE GANG COVERS**

Α

## RECEPTACLE SWITCH







III @ Listed and 2011 NEC@ and NEMA® 3R Compliant

PART #	MASTER QTY.			В
WCV11	50	16	2.77"	4.52"

#### **FEATURES**

- · Heavy aluminum die cast cover with a spring loaded lid
- · Weather seal gasket to block moisture
- Superior commercial quality die cast metal construction
- Installation instructions included
- Grav

## **APPLICATIONS**

- UL listed for wet locations
- Will fit 1.406" diameter receptacle in single outlet box

## STANDARD MATERIAL

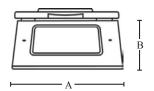
• Precision die cast aluminum

#### STANDARD FINISH

Premium powder coat finish

## HORIZONTAL GFCI







UL® Listed and 2011 NEC® and NEMA® 3R Compliant

PART#	COLOR	MASTER QTY.	WEIGHT/ Case (LBS.)	A	В
WCH1GFI	GRAY	50	20	4.56"	2.81"
WCH1GFIW	WHITE	50	20	4.56"	2.81"

## **FEATURES**

- Heavy zinc die cast cover with a spring loaded lid
- Weather seal gasket to block moisture
- Superior commercial quality die cast metal construction
- · Installation instructions included
- · Gray and white

## **APPLICATIONS**

- UL listed for wet locations
- For use with single gang outdoor device box

## STANDARD MATERIAL

Precision die cast zinc

## STANDARD FINISH

## **VERTICAL GFCI**

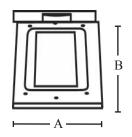


WCV1GFI









UL®	Listed	and	2011	<b>NEC®</b>	and
	NEMA	® 3	R Con	npliant	

PART #	COLOR	MASTER QTY.	WEIGHT/ CASE (LBS.)	A	В
WCV1GFI	GRAY	50	20	2.81"	4.56"
WCV1GFIW	WHITE	50	20	2.81"	4.56"

#### **FEATURES**

- Heavy zinc die cast cover with a spring loaded lid
- Weather seal gasket to block moisture
- Superior commercial quality die cast metal construction
- Installation instructions included
- · Gray and white

## **APPLICATIONS**

- UL listed for wet locations
- For use with single gang outdoor device box

## STANDARD MATERIAL

Precision die cast zinc

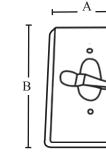
## STANDARD FINISH

Premium powder coat finish

## VERTICAL TOGGLE SWITCH HEAVY DUTY COVER











UL® Listed and 2011 NEC® and NEMA® 3R Compliant

PART #	MASTER QTY.	WEIGHT/ Case (LBS.)	A	В	С
WSC1VHD	25	7	2.81"	4.57"	.63"

#### **FEATURES**

- Designed to fit over a toggle light switch and mounted in a weatherproof box
- Weather seal gasket to block moisture
- Superior commercial quality die cast metal construction
- · Installation instructions included
- Grav

## **APPLICATIONS**

 $z_{\rm C}$ 

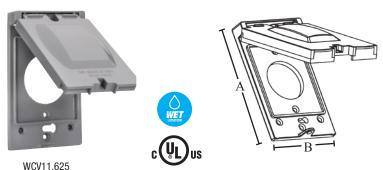
- UL listed for wet locations
- For use with single gang outdoor device box
- NEMA 3R compliant resistant to rain, ice, and snow

## STANDARD MATERIAL

Precision die cast aluminum

## STANDARD FINISH

# 20A/30A RECEPTACLE 30A/50A RECEPTACLE



UL®	Listed	and	2011	NEC®	and
	NEMA	® 3	R Con	pliant	

PART #	MASTER QTY.	WEIGHT/ CASE (LBS.)	A	В
WCV11.625	50	16	4.57"	2.80"
WCV12.125	50	16	4.57"	2.80"

#### **FEATURES**

- Heavy aluminum die cast cover with a spring loaded lid
- · Weather seal gasket to block moisture
- Superior commercial quality die cast metal construction
- Installation instructions included
- Gray

## **APPLICATIONS**

- UL listed for wet locations
- For use with single gang outdoor device box

## STANDARD MATERIAL

• Precision die cast aluminum

## STANDARD FINISH

• Premium powder coat finish

## **BLANK**



WC1B



В



UL® Listed and 2011 NEC® and NEMA® 3R Compliant

PART #	COLOR	Master QTy.	WEIGHT/ Case (LBS.)	A	В
WC1B	SILVER	100	5	2.77"	4.54"
WC1BB	BRONZE	100	5	2.77"	4.54"
WC1BW	WHITE	100	5	2.77"	4.54"

## **FEATURES**

- Weather seal gasket to block moisture
- Installation instructions included
- Natural, bronze and white

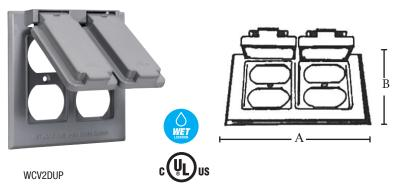
## **APPLICATIONS**

- UL listed for wet locations
- For use with single gang outdoor device box

## STANDARD MATERIAL

- Natural Stamped aluminum
- Bronze and White Steel

## **DUPLEX**



UL® Listed and 2011 NEC® and NEMA® 3R Compliant

PART #	MASTER QTY.	WEIGHT/ CASE (LBS.)	A	В
WCV2DUP	25	15	4.54"	4.54"

#### **FEATURES**

- Precision die cast zinc cover with a spring loaded lid
- Weather seal gasket to block moisture
- Superior commercial quality die cast metal construction
- Installation instructions included
- Gray

## **APPLICATIONS**

- UL listed for wet locations
- For use with double gang outdoor device box

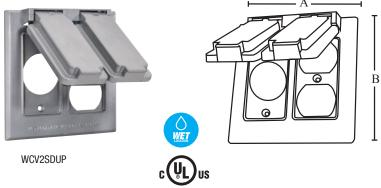
## STANDARD MATERIAL

Precision die cast zinc

#### STANDARD FINISH

Premium powder coat finish

## **DUPLEX & SWITCH**



UL® Listed and 2011 NEC® and NEMA® 3R Compliant

PART #	MASTER WEIGHT/ QTY. CASE (LBS		A	В
WCV2SDUP	25	16	4.54"	4.54"

## **FEATURES**

- Precision die cast zinc cover with a spring loaded lid
- Weather seal gasket to block moisture
- Superior commercial quality die cast metal construction
- Installation instructions included
- Gray

## **APPLICATIONS**

- UL listed for wet locations
- For use with double gang outdoor device box

## STANDARD MATERIAL

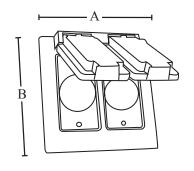
Precision die cast zinc

## STANDARD FINISH

## 15 AMP SWITCH







WCV21515

UL® Listed and 2011 NEC® and NEMA® 3R Compliant

PART#	MASTER QTY.	WEIGHT/ Case (LBS.)	A	В
WCV21515	25	16	4.54"	4.54"

#### **FEATURES**

- Zinc cast cover with a spring loaded lid
- Opening diameter 1.406" (2)
- Weather seal gasket to block moisture
- Superior commercial quality die cast metal construction
- · Installation instructions included
- Gray

## **APPLICATIONS**

- UL listed for wet locations
- For use with double gang outdoor device box

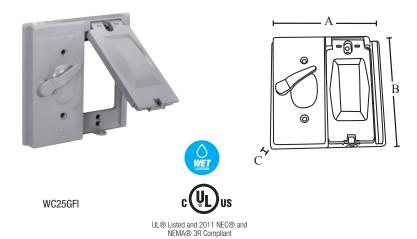
## STANDARD MATERIAL

Precision die cast zinc

## STANDARD FINISH

• Premium powder coat finish

## 5-IN-1 COMBO COVER TOGGLE SWITCH



PART #	MASTER QTY.	WEIGHT/ CASE (LBS.)	A	В	С
WC25GFI	12	7	4.57"	4.63"	.63"

## **FEATURES**

- Aluminum cast cover with a spring loaded lid with polycarbonate inserts
- Lockable design
- Pre-installed adhesive gasket
- Superior commercial quality die cast metal construction
- Installation instructions included
- NEMA 3R compliant
- Gray

#### **APPLICATIONS**

- UL listed for wet locations
- For use with double gang outdoor device box

## STANDARD MATERIAL

Copper free aluminum

## STANDARD FINISH

## **DUPLEX-GFCI**



UL® Listed and 2011 NEC® and NEMA® 3R Compliant

PART #	PART # MASTER QTY.		A	В
WCV2DUPGFI	25	12	4.54"	4.54"

## **FEATURES**

- Die cast zinc cover with a spring loaded lid
- · Weather seal gasket to keep moisture out
- Superior commercial quality die cast metal construction
- Installation instructions included
- Gray

## **APPLICATIONS**

- UL listed for wet locations
- For use with double gang outdoor device box

## STANDARD MATERIAL

Precision die cast zinc

#### STANDARD FINISH

Premium powder coat finish

## **VERTICAL-GFCI**



UL® Listed and 2011 NEC® and NEMA® 3R Compliant

PART #	MASTER QTY.	WEIGHT/ Case (LBS.)	A	В
WCV2GFI	50	35	4.54"	4.54"

## **FEATURES**

- Precision die cast zinc cover with a spring loaded lid
- Weather seal gasket to block moisture
- Superior commercial quality die cast metal construction
- Installation instructions included
- Gray

## **APPLICATIONS**

- UL listed for wet locations
- For use with double gang outdoor device box

#### STANDARD MATERIAL

• Precision die cast zinc

## STANDARD FINISH

## TOGGLE SWITCH HEAVY DUTY









UL® Listed and 2011 NEC® and NEMA® 3R Compliant

PART#	MASTER QTY.	WEIGHT/ Case (LBS.)	A	В	С
WSC22HD	12	7	4.57"	4.63"	.63"

#### FEATURE

- Designed to fit over a toggle light switch and mounted in a weatherproof box
- Polycarbonate inserts
- Weather seal gasket to block moisture
- Superior commercial quality die cast metal construction
- Installation instructions included
- NEMA 3R compliant
- Grav

## **APPLICATIONS**

- UL listed for wet locations
- For use with double gang outdoor device box
- Can be used in NEMA 3R application (resistant to rain, ice, and snow)

## STANDARD MATERIAL

• Precision die cast aluminum

## STANDARD FINISH

• Premium powder coat finish

## 20/50 AMP POWER OUTLET



PART #	MASTER QTY.	WEIGHT/ Case (LBS.)	A	В	HOLE DIAMETER
WCV22125	8	7	4.54"	4.54"	2.125"
WCV2264	8	7	4.54"	4.54"	2.64"

## **FEATURES**

- Aluminum cast cover with a spring loaded lid
- Weather seal gasket to block moisture
- Installation instructions included
- Gray

## **APPLICATIONS**

- UL listed for wet locations
- For use with double gang outdoor device box

## STANDARD MATERIAL

Copper free aluminum

## STANDARD FINISH

16-IN-1 VERTICAL MULTI-USE COVER



WC2225



В





LIL® Listed and 2011 NEC® and NEMA® 3R Compliant

## **FEATURES**

- Aluminum cast multi-use cover with spring loaded lid
- Weather seal gasket to block moisture
- Superior commercial quality die cast metal construction
- Installation instructions included
- Gray, bronze and white

#### **APPLICATIONS**

ΙC

- UL listed for wet locations
- For receptacles in damp or wet locations
- For use with double gang outdoor device box

## STANDARD MATERIAL

• Precision die cast aluminum

## STANDARD FINISH

• Premium powder coat finish

PART #	COLOR	Master Qty.	WEIGHT/ CASE (LBS.)	A	В	C
WC2225	GRAY	10	17	4.56"	4.56"	.551"
WC2225B	BRONZE	10	17	4.56"	4.56"	.551"
WC2225W	WHITE	10	17	4.56"	4.56"	.551"

В

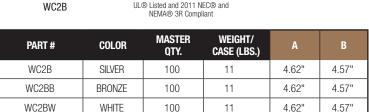
## **BLANK**







UL® Listed and 2011 NEC® and



## **FEATURES**

- · Aluminum cast cover
- Weather seal gasket to block moisture
- Installation instructions included
- Superior commercial quality die cast metal construction
- · Natural, bronze and white

## **APPLICATIONS**

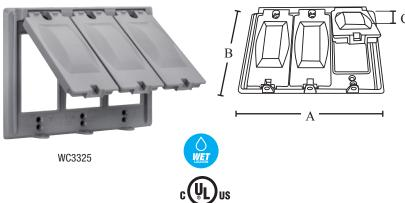
- UL listed for wet locations
- · For use with double gang outdoor device box

## STANDARD MATERIAL

- Natural Stamped aluminum
- Bronze and White Steel

# **DIE-CAST ALUMINUM COVERS TRIPLE GANG COVERS**

64-IN-1 VERTICAL MULTI-USE COVER



UL® Listed and 2011 NEC® and

6.338'

4.57"

WEIGHT/

CASE (LBS.)

6

MASTER

QTY.

5

1	1 1111	1 1 /111	diay
ļ	<u>'</u> //\	Д∭	<b>APPLICATIONS</b>

- UL listed for wet locations
- For use with triple gang outdoor device box

· Aluminum cast multi-use cover with a

· Weather seal gasket to block moisture • Installation instructions included

## STANDARD MATERIAL

spring loaded lid

Copper free aluminum

## STANDARD FINISH

**FEATURES** 

• Gray

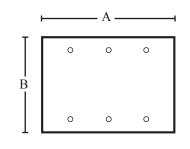
• Premium powder coat finish

# **BLANK**

PART#

WC3325





C

.551"



UL® Listed and 2011 NEC® and

PART #	MASTER QTY.			В
WC3B	20	8	6.338"	4.57"

## **FEATURES**

- · Aluminum cast cover
- · Weather seal gasket to block moisture
- Superior commercial quality die cast metal construction
- Installation instructions included
- Grav

## **APPLICATIONS**

- UL listed for wet locations
- For use with triple gang outdoor
- NEMA 3R compliant resistant to rain, ice and snow

## STANDARD MATERIAL

• Natural - Stamped aluminum

# **SINGLE GANG IN-USE COVERS - VERTICAL** OR HORIZONTAL

## 14-IN-1 EXTRA DUTY IN-USE COVER







WCIU1

UL® Listed and 2011 NEC® and NEMA® 3R Compliant

## **FEATURES**

- · Mounts vertically or horizontally
- · Pre-installed adhesive gasket
- Swivel device adapter enables tool free installation
- Snap in adapters enable tool free installation
- Lockable to prevent accidental disconnects
- Meets 2014 NEC article 406.8 (B) (1)
- NEMA 3R compliant
- · Gray with clear cover

## **APPLICATIONS**

- UL listed for wet locations
- For use with duplex receptacles, GFCI, toggle, 1-3/8" & 1-5/8" round

## STANDARD MATERIAL

High impact polycarbonate

PART #	MASTER QTY.	WEIGHT/ Case (LBS.)	A	В	C Depth
WCIU1	24	11	2.81"	4.56"	2.75"
WCIU1D	24	14	2.81"	4.56"	3.50"

## 14 possible snap in configurations



Duplex











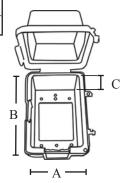














## 16-IN-1 EXTRA DUTY IN-USE SINGLE GANG COVER



## 16-1 snap in configurations



Duplex























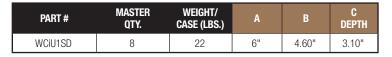












## **FEATURES**

- · Mounts vertically or horizontally
- Includes three inserts
- 16 Installation combinations
- Lockable
- Includes attached gasket and mounting hardware
- · Adapters included for duplex and GFCI
- Fast mounting screw attachment
- Super duty hinge system
- Compatible with full size padlocks
- Patent pending extra-duty hinge system

#### **APPLICATION**

- · UL listed for wet locations
- Use when an outdoor outlet requires weatherproof protection for both residential and commercial applications

## STANDARD MATERIAL

High impact polycarbonate



# **SINGLE GANG IN-USE COVERS**

## 7-IN-1 METAL EXTRA DUTY IN-USE COVER



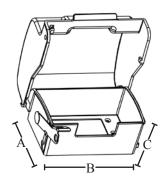




UL® Listed and 2011 NEC® and NEMA® 3R Compliant

Meets and exceeds start duly per 2011 NEC article 406.9.(B); UL 5140 and CSA C22.2 No. 42-100 NEMA 9R Bating Complaint; UL standard 514D, cULus Listed: E254321 Fed. Spec. AA-50563 NEMA F3 1

PART #	OPENING	MASTER QTY.	WEIGHT/ CASE (LBS.)	A	В	C Depth
WCIU1VM	2.75-3.50	10	11	4.61"	3.07"	2.39"
WCIU1HM	2.75-3.50	10	11	2.83"	4.6"1	2.39"









1-9/16"



1-5/8









#### FEATURES • Low r

- Low profile multi height metal extra duty in-use cover
- Impact rated, withstands today's destructive forces
- Reinforced hinge withstands 40 lbs. stress test
- Lockable to prevent accidental disconnects
- Patent snap in adapters enables tool free installation
- Swing bar up or down for patent multi height position
- Expands out to 3-1/2" to gain extra clearance and accommodate internal cords
- · Sleek industrial design
- Easy to open
- Extra large cord opening for heavy gauge cords

## **APPLICATIONS**

- UL listed for wet locations
- Extra duty metal in use covers are designed for use whenever weatherproof protection is required while an outlet is in use
- Provides superior protection for industrial, commercial and residential electrical receptacles

## STANDARD MATERIAL

Copper free aluminum

## STANDARD FINISH



# **DOUBLE GANG IN-USE COVERS**

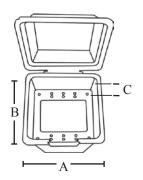
## 31-IN-1 EXTRA DUTY IN USE COVER







UL® Listed and 2011 NEC® and NEMA® 3R Compliant



## **FEATURES**

- Mounts vertically
- · Pre-installed adhesive gasket
- Swivel device adapter enables tool free installation
- Snap in adapters enable tool free installation
- Meets 2014 NEC article 406.8 (B) (1)
- NEMA 3R compliant
- · Gray with clear cover


## **APPLICATIONS**

- · UL listed for wet locations
- For use with duplex receptacles, GFCl, toggle, 1-3/8" & 1-5/8" round

## STANDARD MATERIAL

· High impact polycarbonate

PART #	Master QTy.	WEIGHT/ CASE (LBS.)	A	В	C Depth
WCIU2	10	10	4.40"	4.54"	3.50"



## 73-IN-1 EXTRA DUTY IN-USE COVER



PART #	MASTER QTY.	WEIGHT/ CASE (LBS.)	A	В	C Depth
WCiU2SD	6	35	6"	6"	3.10"

#### NEMA 3R Rated, NEC 2014 compliant [article 406.9 (A) & (B)(1)"extra duty"] cULus-5FX8

Multiple combinations of Duplex, GFCl, Decorator, Blank toggle, Large toggle, 1-1/4", 1-3/8", 1-9/16", 1-5/8", 1-11/16", 2-1/8", 2-1/4", 2-7/16"

## **FEATURES**

- Includes 7 inserts
- 73 Installation combinations
- Lockable
- Includes attached gasket and mounting hardware
- Adapters included for duplex and GFCI
- Fast mounting screw attachment
- Compatible with full size padlocks
- Patent pending extra-duty hinge system

## **APPLICATIONS**

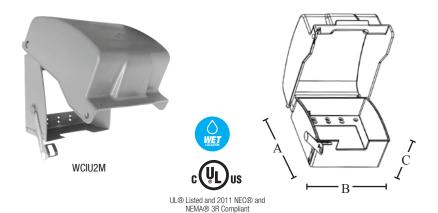
- UL listed for wet locations
- Use when an outdoor outlet requires weatherproof protection for both residential and commercial applications

## STANDARD MATERIAL


High impact polycarbonate

## **DOUBLE GANG IN-USE COVERS**

## 31-IN-1 METAL EXTRA DUTY IN-USE COVER



PART #	OPENING	MASTER QTY.	WEIGHT/ Case (LBS.)	A	В	C Depth
WCIU2M	3.50-4.50	6	13	4.61"	4.61"	2.39"



## **FEATURES**

- Low profile multi height metal extra duty in use cover
- Impact rated, withstands today's destructive forces
- Reinforced hinge withstands 40 lbs. stress test
- Lockable to prevent accidental disconnects
- Patent snap in adapters (no tools required)
- Swing bar up or down for patent multi height position
- Expands out to 4-1/2" to gain extra clearance and accommodate internal cords
- Sleek industrial design
- Easy to open
- Extra large cord opening for heavy gauge cords

#### **APPLICATIONS**

- UL listed for wet locations
- Extra duty metal in use covers are designed for use whenever weatherproof protection is required while an outlet is in use
- Provides superior protection for industrial, commercial and residential electrical receptacles

## STANDARD MATERIAL

• Copper free aluminum

## STANDARD FINISH

# **ROUND COVERS**

## 1, 2, OR 3 HOLE



UL® Listed and 2011 NEC® and NEMA® 3R Compliant

## **FEATURES**

- NPT threads
- Weather seal gasket blocks moisture
- Installation instructions included
- · Gray, bronze and white

## **APPLICATIONS**

- UL listed for wet locations
- For use with round outdoor device box

## STANDARD MATERIAL

• Precision die cast aluminum

## STANDARD FINISH

Premium powder coat finish

PART #	# Holes	THREADED Hub	COLOR	MASTER QTY.	WEIGHT/ Case (LBS.)	A	В	C
WRC150	1	1/2"	GRAY	50	9	4.50"	3.50"	8.75"
WRC150B*	1	1/2"	BRONZE	50	9	4.50"	3.50"	8.75"
WRC250	2	1/2"	GRAY	50	9	4.50"	3.50"	8.75"
WRC350	3	1/2"	GRAY	50	9	4.50"	3.50"	8.75"
WRC350B*	3	1/2"	BRONZE	50	9	4.50"	3.50"	8.75"
WRC150W**	1	1/2"	WHITE	50	9	4.50"	3.50"	8.75"
WRC250W**	2	1/2"	WHITE	50	10	4.50"	3.50"	8.75"
WRC350W**	3	1/2"	WHITE	50	10	4.50"	3.50"	8.75"

## **BLANK**







## **FEATURES**

- Weather seal gasket and screws to keep out moisture
- Will fit round outlet boxes
- Installation instructions included
- Natural finish

## **APPLICATIONS**

- UL listed for wet locations
- For use with round outdoor device box

## STANDARD MATERIAL

Stamped aluminum

## **CERTIFICATIONS**

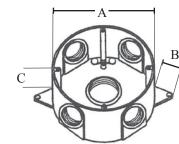
- UL Standard: UL 514A UL514D
- Fed. Spec: W-C-586D, AA-50563
- NEMA: FB 1-2014, NEMA 3R
- 2011 NEC®

# 4" ROUND BOX

## 5 HOLE



WRB1550W







UL® Listed and 2011 NEC® and

## **FEATURES**

- 17.2 cubic inch capacity
- Includes 4 closure plugs and grounding screws
- 1/2"or 3/4" threaded hub
- For wall or ceiling mounting
- Installation instructions included
- · Gray, bronze and white

## **APPLICATIONS**

- UL listed for wet locations
- For use with all round outlet box and lampholder covers

## STANDARD MATERIAL

• Copper free aluminum

## STANDARD FINISH

• Premium powder coat finish

PART #	THREADED Hub	COLOR	MASTER QTY.	WEIGHT/ CASE (LBS.)	A	В	C Depth
WRB1550	1/2"	GRAY	25	14	4.31"	.65"	1.58"
WRB1550B	1/2"	BRONZE	25	14	4.31"	.65"	1.58"
WRB1550W	1/2"	WHITE	25	14	4.31"	.65"	1.58"
WRB1575	3/4"	GRAY	25	14	4.31"	.65"	1.58"
WRB1575W	3/4"	WHITE	25	14	4.31"	.65"	1.58"

# 4" ROUND EXTENSIONS

## 4 HOLE



WRB450EXT



В



UL® Listed and 2011 NEC® and NEMA® 3R Compliant

PART #	THREADED Hub	MASTER QTY.	WEIGHT/ CASE (LBS.)	А	В
WRB450EXT	1/2"	10	6	4.31"	1.58"
WRB475EXT	3/4"	10	6	4.31"	1.58"

## **FEATURES**

- · Corrosion resistant die cast construction
- 1/2"or 3/4" threaded hub
- Installation instructions included

## **APPLICATIONS**

- UL listed for wet locations
- Expands cubic capacity and enables flush finish

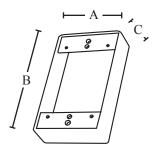
## STANDARD MATERIAL

• Copper free aluminum

# **SINGLE GANG EXTENSION**

## **RECTANGLE**





## **FEATURES**

- Installation instructions included
- Superior commercial quality die cast metal construction

## **APPLICATIONS**

• Expands cubic capacity and enables flush finish

## STANDARD MATERIAL

Copper free aluminum

## STANDARD FINISH

• Premium powder coat finish

PART#	MASTER QTY.	WEIGHT/ Case (LBS.)	A	В	C Depth
WB1EXT	25	6	2.81"	4.56"	1"

## 4 HOLE

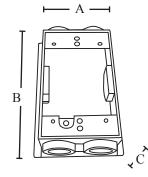








UL® Listed and 2011 NEC® and NEMA® 3R Compliant



## **FEATURES**

- 1/2"or 3/4" threaded hub
- Installation instructions included

#### **APPLICATIONS**

- UL listed for wet locations
- Expands cubic capacity and enables flush finish

## STANDARD MATERIAL

Copper free aluminum

## STANDARD FINISH

PART #	THREADED HUB	MASTER QTY.	WEIGHT/ Case (LBS.)	А	В	C Depth
WB1450EXT	1/2"	25	18	3.464"	5.236"	1.575"
WB1475EXT	3/4"	25	16	3.464"	5.236"	1.575"

## **SINGLE GANG EXTENSIONS**

## 6 HOLE





PART#

WB1650EXT

WB1675EXT



UL® Listed and 2011 NEC® and NEMA® 3R Compliant

MASTER

QTY.

25

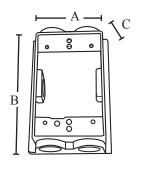
25

THREADED

HUB

1/2"

3/4"



В

5.236"

5.236"

1.575"

1.575"

3.464"

3.464"

## **FEATURES**

- NPT threads
- 1/2"or 3/4" threaded hub
- Installation instructions included

- UL listed for wet locations
- Expands cubic capacity and enables flush finish

#### STANDARD MATERIAL

Copper free aluminum

## STANDARD FINISH

• Premium powder coat finish

# **DOUBLE GANG EXTENSION**

WEIGHT/

CASE (LBS.)

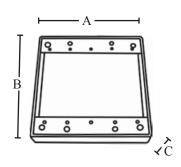
16

14

## **SQUARE**



WB2EXT



PART #	MASTER QTY.	WEIGHT/ Case (LBS.)	A	В	С
WB2EXT	25	25	4.56"	4.56"	1"

## **FEATURES**

- · Installation instructions included
- · Superior commercial quality die cast metal construction

## **APPLICATIONS**

• Expands cubic capacity and enables flush finish

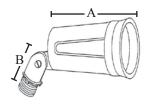
## STANDARD MATERIAL

• Copper free aluminum

## STANDARD FINISH

# **PAR LAMP HOLDERS**





PART#	SIZE	COLOR	MASTER QTY.	WEIGHT/ CASE (LBS.)	A	В
WPAR50	1/2"	GRAY	50	22	2.57"	2"
WPAR50B	1/2"	BRONZE	50	22	2.57"	2"
WPAR50W	1/2"	WHITE	50	22	2.57"	2"

## **FEATURES**

- Medium base
- 1/2" locknut and gasket included
- 150 Watts max, Par38
- Swivels 180°
- · Gray, bronze and white

## **APPLICATIONS**

• UL listed for wet locations

## STANDARD MATERIAL

Copper free aluminum

## STANDARD FINISH

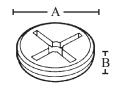
• Premium powder coat finish

## **CLOSURE PLUGS**





WP50PL



PART #	SIZE	COLOR	MASTER QTY.	WEIGHT/ Case (LBS.)	А	В
WP50	1/2"	GRAY	100	2	.79"	.33"
WP75	3/4"	GRAY	50	2	1"	.30"
WP100	1"	GRAY	25	2	1.23"	.28"
PLASTIC						
WP50PL	1/2"	GRAY	100	1	.79"	.33"
WP50PLB	1/2"	BRONZE	50	1	.79"	.33"
WP50PLW	1/2"	WHITE	50	1	.79"	.33"
WP75PL	3/4"	GRAY	50	1	1"	.30"

## **FEATURES**

- 1/2" 1" closure plugs
- · Gray, bronze and white

## **APPLICATIONS**

- UL listed for wet locations
- Safely seal off unused hubs in metallic outlet boxes

## STANDARD MATERIAL

• Cast aluminum with powder coat finish or plastic

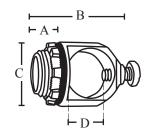
## STANDARD FINISH

Cast aluminum – premium powder coat finish

# **BOX HOLDER**









## **FEATURES**

- Can be used as an external means of support to meet the requirements of 2011 NEC Section 314-23
- Gray

## **APPLICATIONS**

- Stubs up electrical boxes, and fire alarms with rigid pipe between bar joists
- Installation is easy—simply insert the box support into the electrical box. The entire assembly is held secure with a 1/2" rigid steel conduit or water pipe

## STANDARD MATERIAL

• Corrosion resistant die cast zinc

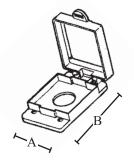
PART #	SIZE	MASTER QTY.	WEIGHT/ Case (LBS.)	A	В	C	D
WPBH150	1/2"	25	40	.38	1.55"	1.125"	.86"

## **RECEPTACLE COVER**

## SINGLE







## **FEATURES**

- Spring loaded lid; weather seal gasket
- Weatherproof cover when closed
- Cover must be matched to the capacity size of the receptacle

## **APPLICATIONS**

• Fits a single receptacle; prevents damage from water and other elements

## STANDARD MATERIAL

PVC

PART #	SIZE	HOLE Diameter	MASTER QTY.	WEIGHT/ CASE (LBS.)	A	В
1317	15 AMP	1.375	10	3	2.8125"	4.5625"
1318	20 AMP	1.625	10	3	2.8125"	4.5625"
1319	30 AMP	1.722	10	3	2.8125"	4.5625"
1320	50 AMP	2.187	10	3	2.8125"	4.5625"

# **GFI RECEPTACLE COVER**

## SINGLE



321



## **FEATURES**

- Spring loaded lid; weather seal gasket
- Weatherproof cover when closed
- Cover must be matched to the capacity size of the receptacle

## **APPLICATIONS**

 Fits a single gang FS type box and covers a standard ground fault interrupter receptacle

## STANDARD MATERIAL

PVC

PART #	MASTER QTY.	WEIGHT/ CASE (LBS.)	A	В
1321	10	3	2.8125"	4.5625"

# **DUPLEX RECEPTACLE COVER**

## SINGLE

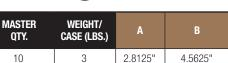


1323

PART#

1323





#### **FEATURES**

- Spring loaded lid; weather seal gasket
- Weatherproof cover when closed
- Cover must be matched to the capacity size of the receptacle

## **APPLICATIONS**

 Fits a single gang FS type box and covers a standard ground fault interrupter receptacle

## STANDARD MATERIAL

• PVC



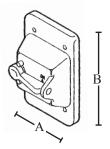
# **TOGGLE SWITCH COVER**

## SINGLE





WEIGHT/



$\sim$	
2	
\$16	
(2	

## **FEATURES**

· Weatherproof cover fits a single gang FS type box

## **APPLICATIONS**

• Toggle arm operates a standard 115 volt single or double pole switch which is completely enclosed

## STANDARD MATERIAL

PVC

PAKI#	QTY.	CASE (LBS.)	A	В
1316	10	2	2.8125"	4.5625"

MASTER

# **PLUNGER SWITCH COVER**

## **SINGLE**









//f//\\
Mar, B

## **FEATURES**

· Weatherproof cover fits a single gang FS type box

## **APPLICATIONS**

• Plunger operates a standard single or double pole 115 volt switch which is completely enclosed

## STANDARD MATERIAL

PVC

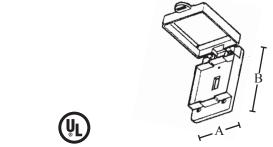
PART#	MASTER QTY.	WEIGHT/ Case (LBS.)	A	В
1326	10	3	2.8125"	4.5625"

# **SWITCH COVER**

## SINGLE







PART#	MASTER QTY.	WEIGHT/ Case (LBS.)	A	В
1315	10	3	2.8125"	4.5625"

## **FEATURES**

Weatherproof cover when closed

## **APPLICATIONS**

• Fits a single gang FS type box and covers a single or double pole standard 115 volt switch

## STANDARD MATERIAL

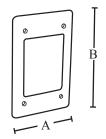
PVC

# **BLANK COVER**

## **SINGLE**







(Ū	
0	7

PART#	MASTER QTY.	WEIGHT/ CASE (LBS.)	A	В
1313TZ	50	6	2.875"	4.5625"

## **FEATURES**

- Companion to Topaz single PVC boxes
- Rust proof; corrosion resistant

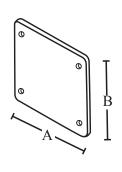
## **APPLICATIONS**

- For use with a single gang FS type box **STANDARD MATERIAL** 
  - PVC

## **DOUBLE**



1314



PART#	MASTER QTY.	WEIGHT/ CASE (LBS.)	A	В
1314	25	5	4.5625"	4.5625"

## **FEATURES**

- Companion to Topaz double PVC boxesRust proof; corrosion resistant

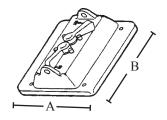
## **APPLICATIONS**

- For use with a double gang FS type box STANDARD MATERIAL
  - PVC

## TWO TOGGLE SWITCH COVER

## **DOUBLE**





## **FEATURES**

- Weatherproof when closed
- Easy to access toggle arms operate the enclosed switches

## **APPLICATIONS**

 Fits double gang FB box that encloses 2 single or double pole 115 volt standard switches

#### STANDARD MATERIAL

PVC

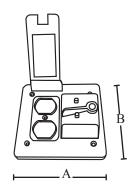
PART#	MASTER QTY.	WEIGHT/ Case (LBS.)	A	В
1324	10	3	4.5625"	4.5625"

# **DUPLEX & TOGGLE SWITCH COVER**

## **DOUBLE**







PART #	MASTER QTY.	WEIGHT/ CASE (LBS.)	A	В
1325	10	3	4.5625"	4.5625"

## **FEATURES**

- Spring loaded lid; weather seal gasket
- Weatherproof cover when closed
- Cover must be matched to the capacity size of the receptacle

## **APPLICATIONS**

- Fits a double gang FS type box and covers a standard ground fault interrupter receptacle
- Covers 1 single or double pole 115 volt switch & 1 standard 115 volt duplex receptacle

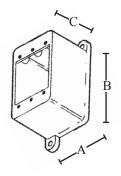
## **STANDARD MATERIAL**

PVC

## FD TYPE BOX

## **BLANK - SINGLE**





PART #	MASTER QTY.	WEIGHT/ CASE (LBS.)	A	В	С
1281	10	4	2.875"	4.5625"	2.375"

## **FEATURES**

- Mounting feet enable easy installation
- Accommodates standard covers and accessories

## **APPLICATIONS**

- Commonly used for telecommunications applications
- Use for terminations where hub requirements vary

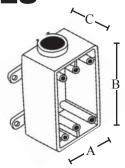
## STANDARD MATERIAL

PVC

## **FSE TYPE BOXES**







PART#	SIZE	MASTER QTY.	WEIGHT/ Case (LBS.)	A	В	С
1282	1/2"	10	5	2.875"	4.5625"	2.375"
1283	3/4"	10	5	2.875"	4.5625"	2.375"
1284	1"	10	4	2.875"	4.5625"	2.375"

#### **FEATURES**

- Mounting feet enable easy installation
- Accommodates standard covers and accessories
- Surface mounted electrical box which has only one conduit entrance hub with no outlet hub

## **APPLICATIONS**

• Use for dead end terminations

## **STANDARD MATERIAL**

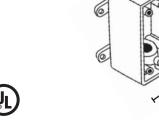
PVC

# **FSC TYPE BOXES**

## **SINGLE**







PART#	SIZE	MASTER QTY.	WEIGHT/ Case (LBS.)	A	В	С
1288	1/2"	10	5	2.875"	4.5625"	2.375"
1289	3/4"	10	5	2.875"	4.5625"	2.375"
1290	1"	10	5	2.875"	4.5625"	2.375"

## **FEATURES**

- Mounting feet enable easy installation
- Accommodates standard covers and accessories
- Surface mounted electrical box which has one conduit entrance hub in each of the two short walls of the box

## **APPLICATIONS**

- Use for straight line conduit runs, splices and through terminations
- Uses single gang electrical device cover

## STANDARD MATERIAL

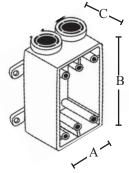
• PVC

## **FSS TYPE BOXES**

## **SINGLE**







10		· ↓
6		В
6		
	$\checkmark^{A}$	

PART#	SIZE	MASTER QTY.	WEIGHT/ CASE (LBS.)	A	В	С
1294	1/2"	10	5	2.875"	4.5625"	2.375"
1295	3/4"	10	5	2.875"	4.5625"	2.375"
1296	1"	10	4	2.875"	4.5625"	2.375"

## **FEATURES**

- Mounting feet enable easy installation
- Accommodates standard covers and accessories
- Surface mounted electrical box which has two conduit entrance hubs on one short wall of the box only

#### **APPLICATIONS**

- Use for straight line conduit runs, splices and for multiple dead end circuit terminations
- Ideal when additional support is required for stub ups
- Uses single gang electrical device cover

## STANDARD MATERIAL

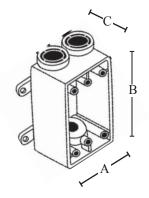
PVC

# **FSCC TYPE BOXES**

## **SINGLE**



1301TZ





PART #	SIZE	MASTER QTY.	WEIGHT/ Case (LBS.)	A	В	С
1301TZ	1/2"	10	5	2.875"	4.5625"	2.375"
1302TZ	3/4"	10	5	2.875"	4.5625"	2.375"
1303	1"	10	4	2.875"	4.5625"	2.375"

## **FEATURES**

- Mounting feet enable easy installation
- · Accommodates standard covers and accessories
- Surface mounted electrical box that has two conduit entrance hubs in one wall of the box and one hub in the opposite

## **APPLICATIONS**

- Use for straight line conduit runs, splices and multiple through terminations
- Ideal when additional support is required for stub ups
- Uses single gang electrical device cover

## STANDARD MATERIAL

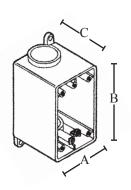
PVC

# **FDC TYPE BOXES**

## SINGLE



1307



# (ÎL)

PART #	SIZE	MASTER QTY.	WEIGHT/ CASE (LBS.)	A	В	С
1307	1/2"	10	6	2.875"	4.5625"	3"
1308	3/4"	10	6	2.875"	4.5625"	3"
1309	1"	10	5	2.875"	4.5625"	3"

## **FEATURES**

 Surface mounted electrical box with grounding lug has one conduit entrance hub in each of the two short walls of the box

## **APPLICATIONS**

- Use for straight line conduit runs and splices
- Uses single gang electrical device cover

## STANDARD MATERIAL

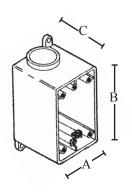
PVC

# **FDS TYPE BOXES**

## SINGLE



1310





PART #	SIZE	MASTER QTY.	WEIGHT/ CASE (LBS.)	A	В	C
1310	1/2"	10	4	2.875"	4.5625"	3"
1311	3/4"	10	6	2.875"	4.5625"	3"
1312	1"	10	5	2.875"	4.5625"	3"

## **FEATURES**

 Surface mounted electrical box with grounding lug has one conduit hub on short wall side

## **APPLICATIONS**

- Use for straight line conduit runs and splices
- Uses single gang electrical device cover

## **STANDARD MATERIAL**

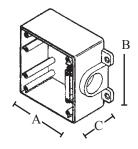
• PVC

## **FSE TYPE BOXES**

## **DOUBLE**



1285





PART #	SIZE	MASTER QTY.	WEIGHT/ CASE (LBS.)	A	В	С
1285	1/2"	5	3	4.5625"	4.5625"	2.375"
1286	3/4"	5	3	4.5625"	4.5625"	2.375"
1287	1"	5	3	4.5625"	4.5625"	2.375"

#### **FEATURES**

- Mounting feet enable easy installation
- Accommodates standard covers and accessories
- Surface mounted electrical box which has only one conduit entrance hub with no outlet hub

#### **APPLICATIONS**

- Use for dead end terminations
- Uses double gang device covers

## STANDARD MATERIAL

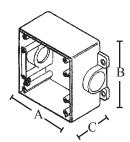
PVC

# **FSC TYPE BOXES**

## **DOUBLE**



1291





PART #	SIZE	MASTER QTY.	WEIGHT/ Case (LBS.)	A	В	С
1291	1/2"	5	4	4.5625"	4.5625"	2.375"
1292	3/4"	5	4	4.5625"	4.5625"	2.375"
1293	1"	5	3	4.5625"	4.5625"	2.375"

## **FEATURES**

- Mounting feet enable easy installation
- Accommodates standard covers and accessories
- Surface mounted electrical box which has one conduit entrance hub in each of the two opposite walls of the box

## **APPLICATIONS**

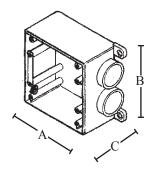
- Use for straight line conduit runs, splices and through terminations
- Uses double gang electrical device cover **STANDARD MATERIAL** 
  - PVC

## **FSS TYPE BOXES**

## **DOUBLE**



1297





PART #	SIZE	MASTER QTY.	WEIGHT/ CASE (LBS.)	A	В	С
1297	1/2"	5	4	4.5625"	4.5625"	2.375"
1298	3/4"	5	3	4.5625"	4.5625"	2.375"
1299	1"	5	3	4.5625"	4.5625"	2.375"

## **FEATURES**

- Detachable mounting feet enable easy installation
- Accommodates standard covers and accessories
- Surface mounted electrical box which has two conduit entrance hubs on one wall of the box only

## **APPLICATIONS**

- Use for straight line conduit runs, splices and for multiple dead end circuit terminations
- Ideal when additional support is required for stub ups
- Uses double gang electrical device cover

## STANDARD MATERIAL

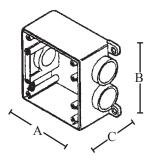
• PVC

# **FSCC TYPE BOXES**

## **DOUBLE**



1304





PART #	SIZE	MASTER QTY.	WEIGHT/ CASE (LBS.)	А	В	С
1304	1/2"	5	4	4.5625"	4.5625"	2.375"
1305	3/4"	5	4	4.5625"	4.5625"	2.375"
1306	1"	5	3	4.5625	4.5625	2.375

## **FEATURES**

- Mounting feet enable easy installation
- Accommodates standard covers and accessories
- Surface mounted electrical box that has two conduit entrance hubs in one wall of the box and one hub in the opposite wall

## **APPLICATIONS**

- Use for straight line conduit runs, splices and multiple through terminations
- Ideal when additional support is required for stub ups
- Uses double gang electrical device cover

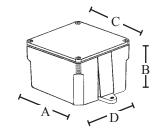
## **STANDARD MATERIAL**

• PVC

# **JUNCTION BOXES**







## **FEATURES**

- NEMA 3 rated where indicated
- A surface mounted enclosure without entrance hubs which allows multiple conduits to be connected and wire splices made within

## **APPLICATIONS**

- Appropriate round hole for conduit entrance must be cut
- Male adapters or box adapters may be used to secure conduit to the box
- May be concrete encased or buried (not warranted or listed to be watertight for all circumstances)

## STANDARD MATERIAL

- PVC
- Screws Zinc plated steel

PART#	INSIDE DIMENSION	MASTER QTY.	WEIGHT/ CASE (LBS.)	A	В	С	D
1221*	4" x 4" x 2"	10	7	4.375"	2.375"	4.375"	4.375"
1222*	4" x 4" x 4"	10	11	4.25"	4.375"	4.25"	4.25"
1223*	4" x 4" x 6"	10	15	4.25"	6.3125"	4.25"	4.25"
1224*	5" x 5" x 2"	10	9	5.25"	2.3125"	5.25"	5.25"
1225TZ*	6" x 6" x 4"	10	23	6.375"	4.375"	6.75"	6.375"
1226*	6" x 6" x 6"	5	14	6.375"	6.3125"	6.6875"	6.375"
1227*	8" x 8" x 4"	5	18	8.50"	4.50"	8.875"	8.50"
1228	8" x 8" x 6"	4	18	8.3125"	6.4375"	9"	8.3125"
1229*	8" x 8" x 7"	4	21	8.75"	7.75"	9"	8.75"
1230TZ*	12" x 12" x 4"	2	14	12.50"	4.4375"	12.875"	12.50"
1231*	12" x 12" x 6"	2	18	12.375"	6.50"	12.875"	12.375"
1232*	16" x 14" x 6"	1	12	16.75"	6.75"	17.125" x 15.125"	14.75"
1233**	24" x 18" x 8"	1	23	24.125"	8.25"	24.25" x 18.75"	18.25"
1234†	24" x 24" x 8"	1	36	24.25"	8.25"	24.1875"	24.25"
1235TZ†	36" x 24" x 8"	1	34	24.25"	8.25"	24.25" x 36.25"	36.25"

<sup>\*</sup> NEMA 3 rated

<sup>\*\*</sup> UL listed with only a Type 1 NEMA rating

<sup>†</sup> Not UL listed

## **VAPORPROOF FIXTURES**



PART#	# OF HOLES	THREAD SIZE	SHIP CASE	WEIGHT/ CASE (LBS.)	A	В	С	
VFI100W50*	5	1/2"	6	13	5.25"	8.50"	3.25"	
VFI100W75*	5	3/4"	6	13	5.25"	8.50"	3.25"	
VFI100W50CG*	5	1/2"	6	16	5.25"	9"	4.13"	
VFI100W75CG*	5	3/4"	6	16	5.25"	9"	4.13"	
VFI200W50CG**	5	1/2"	6	16	5.25"	11.50"	5.15"	
VFI200W75CG**	5	3/4"	6	16	5.25"	11.50"	5.15"	
VFIB0X50	5	1/2"	12	13	5.25"	3.50"	4.13"	
VFIB0X75	5	3/4"	12	13	5.25"	3.50"	4.13"	
VFP100W50CG*	-	1/2"	6	16	4.13"	10.25"	3.88"	
VFP100W75CG*	-	3/4"	6	16	4.13"	10.25"	3.88"	
VFW100W50CG*	5	1/2"	6	19	7.25"	10"	4.13"	
VFW100W75CG*	5	3/4"	6	19	7.25"	10"	4.13"	
VAPORPROOF 7" GLASS GLOBE								
VFIGLS			6	6	3.25"	7"	3"	
7" CAST CAGE								
VFICC			16	11	4.25"	7.25"	4.13"	

## **FEATURES**

- Ceiling, wall or pendant mounting
- All assembled fixtures are equipped with 5 holes and available with 1/2" & 3/4" threaded holes
- Socket with leads
- · Heat resistant glass globe
- Prevents moisture entry
- Industrial grade, fully gasketed
- Designed to protect the interior from deteriorating effect of ice, corrosive fumes, and non-explosive vapors
- Gray

## **APPLICATIONS**

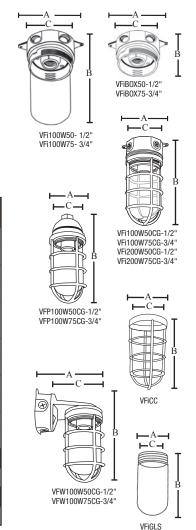
- UL listed for wet locations
- Maintains illumination for safety and performance in inclement weather
- Input Voltage: 120V

## STANDARD MATERIAL

Rugged die cast copper free aluminum

## STANDARD FINISH

Premium powder coat finish



## **UL Listing:**

Suitable for wet locations for use in dwellings. Suitable for use with 90° C supply wiring. Complies with UL Standard 1598. For non-hazardous locations where the lamp, socket and wiring require protection from rain, corrosive fumes, non-explosive vapors and gases.

<sup>\*</sup>Approved for maximum 100W incandescent. \*\*Approved for maximum 200W incandescent.



**SCAN TO LEARN MORE**