



Southwire[™] BOXES & COVERS COVERS CATALOG




SOUTHWIRE.COM

BOXES AND COVERS

Southwire's line of steel boxes and covers is one of the largest lines in the industry.

4" Square Boxes & Covers 4-11/16" Square Boxes & Covers 5" Square Boxes & Covers 6" Boxes & Covers Pan Boxes & Covers 4" Octagon Boxes & Covers **Ceiling Fan Support Masonry Boxes** Handy Boxes & Covers Switch Boxes Multi-Gang Boxes & Covers Life Safety Boxes & Covers Plenum Boxes & Covers Romex[®] Brand SmartBox[™] Non-Metallic Boxes Accessories Low Voltage/Media Plates




4" SQUARE BOXES 1-1/4" DEEP - DRAWN WITH CONDUIT KNOCKOUTS

52141-1/2	LISTED ELE	 FEATURES 1-1/4" deep shallow box design allows conduits to be run into shallow stud walls APPLICATIONS 4" square boxes are used to distribute power to a number of electrical devices where multiple conductor runs are split into two or more directions STANDARD MATERIAL Galvanized steel CERTIFICATIONS UL Listed

PART #	# DESCRIPTION		CUBIC INCHES (CM ³)	MASTER OTY.	
	DESCRIPTION	SIDE CONDUIT	BOTTOM CONDUIT		MASTER UTT.
52141-1/2	FLAT BOTTOM	(12) 1/2"	(5) 1/2"	17.5 (286.8)	50

1-1/2" DEEP - DRAWN WITH CONDUIT KNOCKOUTS



FEATURES

PART #	DESCRIPTION	KNOCKOUTS CUBIC INCHES		CUBIC INCHES	MASTER
		SIDE CONDUIT	BOTTOM CONDUIT	(CM ³)	QTY.
52151-1/2DR	FLAT BOTTOM	(12) 1/2"	(3) 1/2"& (2) 3/4"	21.0 (344.1)	50
52151-3/4DR	FLAT BOTTOM	(8) 3/4"	(3) 1/2"& (2) 3/4"	21.0 (344.1)	50
52151-SDR	CONCENTRIC KO'S	(6) 1/2" & (4) 1/2" - 3/4"	(3) 1/2"& (2) 3/4"	21.0 (344.1)	50
52151-BLNK	BLANK, NO KO'S			21.0 (344.1)	50
52151-BLNKSS	BLANK, 316 STAINLESS STEEL			21.0 (344.1)	50
52151-SDRPT	Raised Ground With 7-1/2" Pigtail And Ground Screw	(8) 1/2" & (4) 3/4"	(2) 1/2" & (2) 3/4"	21.0 (344.1)	50

4" SQUARE BOXES 1-1/2" DEEP - WELDED WITH CONDUIT KNOCKOUTS



52151-1/2









52151-3/4

52151-S

52151-SPT

52151-0W

FEATURES

- Combination knockouts allow for greater wiring flexibility
- Special application product available in this box/style depth. Reference catalog section starting on page 11-164 for details: Painted Red

APPLICATIONS

• 4" square boxes are used to distribute power to a number of electrical devices where multiple conductor runs are split into two or more directions

STANDARD MATERIAL

Galvanized steel

- CERTIFICATIONS
 - UL Listed

DADT #	DECODIDITION	KNOCKOL	CUBIC INCHES	MASTER	
PART #	DESCRIPTION	SIDE CONDUIT	BOTTOM CONDUIT	(CM ³)	QTY.
52151-1/2	RAISED GROUND	(12) 1/2"	(2) 1/2" & (2) 3/4"	21.0 (344.1)	50
52151-3/4	RAISED GROUND	(8) 3/4"	(2) 1/2" & (2) 3/4"	21.0 (344.1)	50
52151-S	ECCENTRIC KO'S, RAISED GROUND	(8) 1/2" & (4) 1/2" - 3/4"	(2) 1/2" & (2) 3/4"	21.0 (344.1)	50
52151-SPT	ECCENTRIC KO'S, WITH 8" (12 GA) PIGTAIL INSTALLED	(8) 1/2" & (4) 1/2" - 3/4"	(2) 1/2" & (2) 3/4"	21.0 (344.1)	50
52151-0W	OLD WORK WITH EARS & CLIPS	(6) 1/2"	(2) 1/2" & (2) 3/4"	21.0 (344.1)	25

4" SQUARE BRACKETED BOXES 1-1/2" DEEP - WELDED WITH CONDUIT KNOCKOUTS



52151-AB



52151-F



52151-3/4F





52151-FS

52151-B



52151-MS







52151-DWS

DADT #	DECODIDITION	BRACKET	KNOCH	CUBIC INCHES	MASTER	
PART #	DESCRIPTION	TYPE	SIDE CONDUIT	BOTTOM CONDUIT	(CM ³)	QTY.
52151-AB	Stud face mount, Eccentric Ko's	AB	(6) 1/2" & (3) 1/2" – 3/4"	(3) 1/2" & (2) 1/2" – 3/4"	21.0 (344.1)	25
52151-F	FLAT, STUD SIDE MOUNT	F	(9) 1/2"	(3) 1/2" & (2) 1/2" – 3/4"	21.0 (344.1)	25
52151-3/4F	FLAT, STUD SIDE MOUNT	F	(6) 3/4"	(3) 1/2" & (2) 3/4"	21.0 (344.1)	25
52151-FS	FLAT, STUD SIDE MOUNT, ECCENTRIC KO'S	F	(6) 1/2" & (3) 1/2" – 3/4"	(3) 1/2" & (2) 1/2" – 3/4"	21.0 (344.1)	25
52151-B	stud face mount, Raised ground	В	(9) 1/2"	(2) 1/2" & (2) 3/4"	21.0 (344.1)	25
52151-MS	METAL STUD MOUNT, ECCENTRIC KO'S	MS	(6) 1/2" & (3) 1/2" – 3/4"	(3) 1/2" & (2) 1/2" – 3/4"	21.0 (344.1)	25
52151-WB	WOOD STUD MOUNT WITH HOOKS	WB	(9) 1/2"	(2) 1/2" & (2) 3/4"	21.0 (344.1)	25
52151-SWB	WOOD STUD MOUNT WITH HOOKS, ECCENTRIC KO'S	WB	(6) 1/2" & (3) 1/2" – 3/4"	(3) 1/2" & (2) 1/2" – 3/4"	21.0 (344.1)	25
52151-DWS	STUD FACE MOUNT, OFF SET, ECCENTRIC KO'S	w	(6) 1/2" & (3) 1/2" - 3/4"	(3) 1/2" & (2) 3/4"	21.0 (344.1)	25

FEATURES

- · Combination knockouts allow for greater wiring flexibility
- 52151-DWS is drawn construction
- Reference page 11-221 of the catalog for complete description of bracket types and features

APPLICATIONS

• 4" square boxes are used to distribute power to a number of electrical devices where multiple conductor runs are split into two or more directions

STANDARD MATERIAL

- Galvanized steel
- **CERTIFICATIONS**
 - UL Listed

4" SQUARE BOXES 1-1/2" DEEP - WELDED WITH CLAMPS







52151-0WBX

52151-R





• Reference page 11-221 of the catalog for complete description of internal clamps

APPLICATIONS

• 4" square boxes are used to distribute power to a number of electrical devices where multiple conductor runs are split into two or more directions

STANDARD MATERIAL

Galvanized steel

- **CERTIFICATIONS**
 - UL Listed









52151-0WR

52151-BX

52151-BXPT

PART #	DESCRIPTION	CLAMP	KNOCKOU	CUBIC INCHES	MASTER	
	DESCRIPTION	TYPE	SIDE CONDUIT	BOTTOM CONDUIT	(CM ³)	QTY.
52151-R	NMSC CLAMPS	NMSC	(6) 1/2" & (4) NM	(1) 1/2"	21.0 (344.1)	50
52151-0WR	NMSC CLAMPS, OLD WORK WITH EARS & CLIPS *	NMSC	(6) 1/2" & (4) NM	(1) 1/2"	21.0 (344.1)	25
52151-BX	MC/BX CLAMPS	MC/BX	(6) 1/2" & (4) MC/BX	(1) 1/2"	21.0 (344.1)	50
52151-0WBX	MC/BX CLAMPS, OLD WORK WITH HEARS & CLIPS *	MC/BX	(6) 1/2" & (4) MC/BX	(1) 1/2"	21.0 (344.1)	25
52151-BXPT	MC/BX CLAMPS WITH 10/32 GROUND SCREW & 7-1/2" PIGTAIL	MC/BX	(4) 1/2", (2) 1/2" & 3/4" ECC	(1) 1/2"	21.0 (344.1)	25

*From UL Listed components

4" SQUARE BRACKETED BOXES 1-1/2" DEEP - WELDED WITH CLAMPS





FEATURES

• Reference page 11-221 of the catalog for complete description of bracket types and features

APPLICATIONS

• 4" square boxes are used to distribute power to a number of electrical devices where multiple conductor runs are split into two or more directions

STANDARD MATERIAL

Galvanized steel

- **CERTIFICATIONS**
 - UL Listed



		CLAMP BRACKET		KNOCKOUTS		CUBIC INCHES	MASTER
PART #	DESCRIPTION	TYPE	ТҮРЕ	SIDE CONDUIT	BOTTOM Conduit	(CM ³)	QTY.
52151-FR	FLAT, STUD SIDE MOUNT, NMSC Clamps	NMSC	F	(2) 1/2" & (1) 1/2" – 3/4" & (4) NM	(1) 1/2"	21.0 (344.1)	25
52151-BR	STUD FACE MOUNT, NMSC Clamps*	NMSC	В	(2) 1/2" & (1) 1/2" - 3/4" & (4) NM	(1) 1/2"	21.0 (344.1)	25
52151-MSR	METAL STUD MOUNT, NMSC CLAMPS	NMSC	MS	(2) 1/2" & (1) 1/2" - 3/4" & (4) NM	(1) 1/2"	21.0 (344.1)	25
52151-WBR	WOOD STUD MOUNT WITH HOOKS, NMSC CLAMPS*	NMSC	WB	(2) 1/2" & (1) 1/2" - 3/4" & (4) NM	(1) 1/2"	21.0 (344.1)	25
52151-FBX	Flat, stud side mount, MC/BX Clamps	MC/BX	F	(2) 1/2" & (1) 1/2" - 3/4" & (4) MC/BX	(1) 1/2"	21.0 (344.1)	25
52151-BBX	Stud Face Mount, MC/BX Clamps	MC/BX	В	(3) 1/2" & (4) MC/BX	(1) 1/2"	21.0 (344.1)	25
52151-MSBX	METAL STUD MOUNT, MC/BX Clamps	MC/BX	MS	(2) 1/2" & (1) 1/2" - 3/4" & (4) MC/BX	(1) 1/2"	21.0 (344.1)	25
52151-FBXPT	FLAT, STUD SIDE MOUNT, MC/BX CLAMPS WITH 10/32 GROUND SCREW & 7-1/2" PIGTAIL	MC/BX	F	(2) 1/2" & (1) 1/2" & 3/4" ECCENTRIC	(1) 1/2"	21.0 (344.1)	25

*From UL Listed components

4" SQUARE BOXES 2-1/8" DEEP - DRAWN WITH CONDUIT KNOCKOUTS



52171-1/2DR















52171-SDR





52171-3/4DR

52171-1DR

52171-BLNK

52171-BLNKSS

DADT #	DEGODIDITION	KNOCKO	CUBIC INCHES	MASTER	
PART #	DESCRIPTION	SIDE CONDUIT	BOTTOM CONDUIT	(CM ³)	QTY.
52171-1/2DR	FLAT BOTTOM	(12) 1/2"	(4) 1/2"	30.3 (496.5)	25
52171-3/4DR	FLAT BOTTOM	(8) 3/4"	(2) 1/2" & (2) 3/4"	30.3 (496.5)	25
52171-SDR	CONCENTRIC KO'S	(6) 1/2" & (6) 1/2" – 3/4"	(3) 1/2" & (2) 3/4"	30.3 (496.5)	25
52171-1DR	RAISED GROUND	(8) 1"	(2) 1/2" & (2) 3/4"	30.3 (496.5)	25
52171-BLNK	BLANK, NO KO'S			30.3 (496.5)	25
52171-BLNKSS	BLANK, 316 stainless steel			30.3 (496.5)	25
52171-1/2-3/4	RAISED GROUND	(8) 1/2" & (4) 3/4"	2) 1/2" & (2) 3/4"	21.0 (344.1)	24

FEATURES

- Combination knockouts allow for greater wiring flexibility
- Special application product available in this box/style depth. Reference catalog section starting on page 11-164 for details: Painted Red

APPLICATIONS

• 4" square boxes are used to distribute power to a number of electrical devices where multiple conductor runs are split into two or more directions

STANDARD MATERIAL

- Galvanized steel or 316 stainless steel **CERTIFICATIONS**
 - UL Listed

4" SQUARE BOXES 2-1/8" DEEP - WELDED WITH CONDUIT KNOCKOUTS





52171-3/4





52171-1



52171-3/4-1

Ę





52171-KOR

52171-SPT

52171-0W

52171-1/2

DART #	DESCRIPTION	KNOCKO	CUBIC INCHES	MASTER	
PART #	DESCRIPTION	SIDE CONDUIT	BOTTOM CONDUIT	(CM ³)	QTY.
52171-1/2	RAISED GROUND	(12) 1/2"	(4) 1/2"	30.3 (496.5)	25
52171-3/4	RAISED GROUND	(8) 3/4"	(2) 1/2" & (2) 3/4"	30.3 (496.5)	25
52171-3/4-1	RAISED GROUND	(4) 3/4" & (4) 1"	(2) 1/2" & (2) 3/4"	30.3 (496.5)	25
52171-1	RAISED GROUND	(8) 1"	(2) 1/2" & (2) 3/4"	30.3 (496.5)	25
52171-S	RAISED GROUND, ECCENTRIC KO'S,	(8) 1/2" & (4) 1/2"-3/4"	(2) 1/2" & (2) 3/4"	30.3 (496.5)	50
52171-KOR	ECCENTRIC KO'S RAISED 2 SIDES FOR STEEL WALLS	(8) 1/2" & (4) 1/2"-3/4"	(2) 1/2" & (2) 3/4"	30.3 (496.5)	25
52171-SPT	ECCENTRIC KO'S, WITH 8" (12 GA) PIGTAIL INSTALLED	(8) 1/2" & (4) 1/2"-3/4"	(2) 1/2" & (2) 3/4"	30.3 (496.5)	25
52171-0W	OLD WORK WITH EARS & CLIPS	(8) 1/2" & (2) 3/4"	(2) 1/2" & (2) 3/4"	30.3 (496.5)	25

FEATURES

- Combination knockouts allow for greater wiring flexibility
- Special application product available in this box style/depth. Reference catalog section starting on page 11-164 for details: Painted Red

APPLICATIONS

 4" square boxes are used to distribute power to a number of electrical devices where multiple conductor runs are split into two or more directions

STANDARD MATERIAL

- Galvanized steel
- CERTIFICATIONS
 - UL Listed

4" SQUARE BRACKETED BOXES 2-1/8" DEEP - WELDED WITH CONDUIT KNOCKOUTS



52171-AB







FEATURES

• Reference page 11-221 of the catalog for complete description of the bracket types and features

APPLICATIONS

• 4" square boxes are used to distribute power to a number of electrical devices where multiple conductor runs are split into two or more directions

STANDARD MATERIAL

CERTIFICATIONS

UL Listed

Galvanized steel



52171-3/4AB

52171-MS



52171-SXT

52171-3/4F

52171-WB





52171-SWB

PART #	DESCRIPTION	BRACKET	KNOC	CUBIC INCHES	MASTER	
PARI #	DESCRIPTION	TYPE	SIDE CONDUIT	BOTTOM CONDUIT	(CM ³)	QTY.
52171-SXT	EXTERNAL MOUNT TABS For surface mount *	TABS	(6) 1/2" & (6) 1/2" – 3/4"	(2) 1/2" & (2) 1/2" – 3/4"	30.3 (496.5)	25
52171-AB	STUD FACE MOUNT	AB	(6) 1/2" & (3) 1/2" – 3/4"	(3) 1/2" & (2) 1/2" – 3/4"	30.3 (496.5)	25
52171-3/4AB	STUD FACE MOUNT *	AB	(6) 3/4"	(3) 1/2" & (2) 3/4"	30.3 (496.5)	25
52171-F	FLAT, STUD SIDE MOUNT	F	(9) 1/2"	(3) 1/2" & (2) 1/2" – 3/4"	30.3 (496.5)	25
52171-3/4F	FLAT, STUD SIDE MOUNT *	F	(6) 3/4"	(3) 1/2" & (2) 3/4"	30.3 (496.5)	25
52171-FS	FLAT, STUD SIDE MOUNT	F	(6) 1/2" &(3) 1/2" - 3/4"	(3) 1/2" & (2) 1/2" – 3/4"	30.3 (496.5)	25
52171-MS	METAL STUD MOUNT	MS	(4) 1/2" & (5) 1/2" - 3/4"	(3) 1/2" & (2) 3/4"	30.3 (496.5)	25
52171-WB	WOOD STUD MOUNT WITH HOOKS	WB	(9) 1/2"	(3) 1/2" & (2) 1/2" – 3/4"	30.3 (496.5)	25
52171-SWB	WOOD STUD MOUNT WITH HOOKS	WB	(4) 1/2" & (5) 1/2" – 3/4"	(3) 1/2" & (2) 1/2" – 3/4"	30.3 (496.5)	25

BOXES AND COVERS

4" SQUARE BOXES 2-1/8" DEEP - WELDED WITH CLAMPS





52171-0WR





52171-BX

52171-0WBX

52171-l	BXPT
---------	------

PART #	DESCRIPTION	CLAMP	KNOCKOUTS		CUBIC INCHES	MASTER
FANI#	DESCRIPTION	TYPE	SIDE CONDUIT	BOTTOM CONDUIT	(CM ³)	QTY.
52171-R	NMSC CLAMPS	NMSC	(6) 1/2" & (4) NM	(1) 1/2"	30.3 (496.5)	25
52171-0WR	NMSC CLAMPS, OLD WORK WITH EARS & CLIPS*	NMSC	(6) 1/2" & (4) NM	(1) 1/2"	30.3 (496.5)	25
52171-BX	MC/BX CLAMPS	MC/BX	(6) 1/2" & (4) MC/BX	(1) 1/2"	30.3 (496.5)	25
52171-0WBX	MC/BX CLAMPS & OLD WORK WITH EARS & CLIPS*	MC/BX	(6) 1/2" & (4) MC/BX	(1) 1/2"	30.3 (496.5)	25
52171-BXPT	MC/BX CLAMPS, PIG TAIL	MC/BX	(4) 1/2" & (2) 1/2" – 3/4" & (4) MC/BX	(1) 1/2"	30.3 (496.5)	25

*From UL Listed components

FEATURES

• Reference page 11-221 of the catalog for complete description of the bracket types and features

APPLICATIONS

• 4" square boxes are used to distribute power to a number of electrical devices where multiple conductor runs are split into two or more directions

STANDARD MATERIAL

- Galvanized steel CERTIFICATIONS
 - UL Listed

4" SQUARE BRACKETED BOXES 2-1/8" DEEP - WELDED WITH CLAMPS



PART # DESCRIPTION CLAMP BRACKET Type type		CLAMP	BRACKET	KNOCKOUTS		CUBIC INCHES	MASTER
		TYPE	SIDE CONDUIT	BOTTOM CONDUIT	(CM ³)	QTY.	
52171-FR	FLAT, STUD SIDE MOUNT, NMSC CLAMPS	NMSC	F	(2) 1/2" & (1) 1/2" - 3/4" & (4) NM	(1) 1/2"	30.3 (496.5)	25
52171-MSR	METAL STUD MOUNT, NMSC CLAMPS	NMSC	MS	(3) 1/2" & (4) NM	(1) 1/2"	30.3 (496.5)	25
52171-WBR	WOOD STUD MOUNT WITH HOOKS, NMSC CLAMPS *	NMSC	WB	(3) 1/2" & (4) NM	(1) 1/2"	30.3 (496.5)	25
52171-FBX	FLAT, STUD SIDE MOUNT, MC/BX CLAMPS	MC/BX	F	(2) 1/2" & (1) 1/2" - 3/4"& (4) MC/BX	(1) 1/2"	30.3 (496.5)	25
52171-MSBX	Metal Stud Mount, MC/ BX Clamps	MC/BX	MS	(2) 1/2"& (1) 1/2" – 3/4" & (4) MC/BX	(1) 1/2"	30.3 (496.5)	25
52171-WBBX	WOOD STUD MOUNT WITH HOOKS, MC/BX CLAMPS *	MC/BX	WB	(2) 1/2"& (1) 1/2" - 3/4" & (4) MC/BX	(1) 1/2"	30.3 (496.5)	25
52171-BBX	STUD FACE MOUNT, MC/BX CLAMPS	MC/BX	В	(2) 1/2" & (1) 1/2" - 3/4" & (4) MC/BX	(1) 1/2"	30.3 (496.5)	25
52171-FBXPT	Flat, stud side mount, MC/BX clamps, pigtail	MC/BX	F	(2) 1/2" & (1) 1/2"- 3/4" & (4) MC/BX	(1) 1/2"	30.3 (496.5)	25

*From UL Listed components

4" SQUARE BOXES 3-1/2" DEEP - WELDED WITH CONDUIT KNOCKOUTS





52181-3/4





52181-3/4-1

52181-1







52181-0W

52181-BLNK



FEATURES

- 3-1/2" deep box allows for additional wiring capacity
- Combination knockouts allow for greater wiring flexibility
- Special application product available in this box style/depth. Reference catalog section starting on page 11-164 for details: Painted Red

APPLICATIONS

• 4" square boxes are used to distribute power to a number of electrical devices where multiple conductor runs are split into two or more directions

• Galvanized steel

- Gaivanized ste
 CERTIFICATIONS
 - UL Listed

PART #	DESCRIPTION	KNOCKOL	CUBIC INCHES	MASTER	
PARI #	DESCRIPTION	SIDE CONDUIT	BOTTOM CONDUIT	(CM ³)	QTY.
52181-3/4	RAISED GROUND	(8) 3/4"	(2) 1/2" & (2) 3/4"	50.0 (819.4)	25
52181-3/4-1	RAISED GROUND, CONCENTRIC KO'S	(4) 1" & (4) 3/4 – 1"	(2) 1/2" & (2) 3/4"	50.0 (819.4)	25
52181-1	RAISED GROUND	(8) 1"	(2) 1/2" & (2) 3/4"	50.0 (819.4)	10
52181-S	RAISED GROUND, CONCENTRIC KO'S,	(4) 1/2" – 3/4" & (2) 1/2" & (2) 3/4"	(2) 1/2" & (2) 3/4"	50.0 (819.4)	25
52181-0W	CONCENTRIC KO'S, OLD WORK WITH EARS & CLIPS	(8) 1/2" & (4) 1/2" – 3/4"	(3) 1/2" & (2) 1/2" – 3/4"	50.0 (819.4)	10
52181-BLNK	BLANK, NO KO'S			50.0 (819.4)	10
52181-VTBAR	4" Square Box With Adjustable 24" T-Bar For Drop Ceilings	(4) 1/2" & (2) 3/4"	(2) 1/2" & (2) 3/4"	50.0 (819.4)	10

4" SQUARE BRACKETED BOXES 3-1/2" DEEP- WELDED WITH CONDUIT KNOCKOUTS



52181-AB



52181-FS



FEATURES

- 3-1/2" deep box allows for additional wiring capacity
- Combination knockouts allow for greater wiring flexibility
- Reference page 11-221 of the catalog for complete description of bracket types and features
- Special application product available in this box style/depth. Reference catalog section starting on page 11-164 for details: Painted Red

APPLICATIONS

 4" square boxes are used to distribute power to a number of electrical devices where multiple conductor runs are split into two or more directions


STANDARD MATERIAL

Galvanized steel

- CERTIFICATIONS
 - UL Listed

PART #	DESCRIPTION BRACKET TYPE		KNOCKOU	CUBIC INCHES	MASTER	
PART#	DESCRIPTION	DNAGKET TIPE	SIDE CONDUIT	BOTTOM CONDUIT	(CM ³)	QTY.
52181-AB	Concentric Ko's, Stud Face Mount	AB	(4) 1/2" – 3/4", (2) 3/4", (2) 1"	(2) 1/2" & (2) 3/4"	50.0 (819.4)	10
52181-FS	CONCENTRIC KO'S, FLAT, STUD SIDE MOUNT	F	(5) 1/2" & (5) 1/2" – 3/4"	(2) 1/2" & (2) 3/4"	50.0 (819.4)	10


4" SQUARE BOXES 4" DEEP - WELDED WITH CONDUIT KNOCKOUTS



DADT #	DECODIDITION	KNOCK	CUBIC INCHES	MASTER	
PART #	DESCRIPTION	SIDE CONDUIT	BOTTOM CONDUIT	(CM ³)	QTY.
52191-BLNK	BLANK, NO KO'S *			56.0 (917.7)	10
52191-3/4	RAISED GROUND	(8) 3/4"	(2) 1/2" & (2) 3/4"	56.0 (917.7)	25
52191-1	RAISED GROUND	(8) 1"	(4) 1/2" – 3/4", (2) 3/4", (2) 1"	56.0 (917.7)	10
52191-S	RAISED GROUND, CONCENTRIC KO'S,	(4) 1/2" – 3/4", (2) 1/2", (2) 3/4"	(2) 1/2" & (2) 3/4"	56.0 (917.7)	25
52191-0W	CONCENTRIC KO'S, OLD WORK WITH EARS & CLIPS	(2) 1/2" & (2) 3/4"	(6) 1/2" & (6) 1/2" - 3/4"	56.0 (917.7)	10

*From UL Listed components

4" SQUARE EXTENSION RINGS 1-1/4" DEEP - WELDED WITH CONDUIT KNOCKOUTS



PART #	DESCRIPTION	RING TYPE	KNOCKOUTS SIDE CONDUIT	CUBIC INCHES (CM ³)	MASTER QTY.
53141-1/2	STANDARD EXTENSION RING	WELDED	(12) 1/2"	18.0 (295.0)	50

4" SQUARE EXTENSION RINGS

1-1/2" DEEP - DRAWN OR WELDED WITH CONDUIT KNOCKOUTS



PART #	DESCRIPTION	RING TYPE	KNOCKOUTS Side conduit	CUBIC INCHES (CM ³)	MASTER QTY.
53151-1/2	STANDARD EXTENSION RING	WELDED	(12) 1/2"	21.0 (344.1)	50
53151-3/4	STANDARD EXTENSION RING	WELDED	(8) 3/4"	21.0 (344.1)	50
53151-S	CONCENTRIC KO'S, STANDARD EXTENSION RING	WELDED	(6) 1/2" & (6) 1/2" – 3/4"	21.0 (344.1)	50
53151-SUB	3" x 2" SWITCH BOX TO 4" SQ. CONVERSION RING	WELDED	(6) 1/2" & (6) 1/2" – 3/4"	21.0 (344.1)	50
53151-BLNK	BLANK, NO KO'S	DRAWN		21.0 (344.1)	50

BOX EXTENDER - WELDED



BEX-450



BEX-475



BEX-4100

FEATURES

• Special application product available in this extension ring style/depth.

APPLICATIONS

- 4" square extension rings are added to junction boxes to increase wiring capacity and provide access for additional conduit runs and electrical wire
- Extension rings prevent the need to remove old conduit boxes and wiring from circuits when additional capacity is needed

STANDARD MATERIAL

Galvanized steel

PART #	DESCRIPTION	RING TYPE	KNOCKOUTS Side conduit	CUBIC INCHES (CM ³)	MASTER QTY.
BEX-450	4" SQ BOX EXT, 1/2" RAISED TO FINISH SURFACE	WELDED		6.75 (110.6)	25
BEX-475	4" SQ BOX EXT, 3/4" RAISED TO FINISH SURFACE	WELDED		10.6 (173.7)	25
BEX-4100	4" DQ BOX EXT, 1" RAISED TO FINISH SURFACE	WELDED	25	14.5(237.6)	50

4" SQUARE EXTENSION RINGS

2-1/8" DEEP - DRAWN OR WELDED WITH CONDUIT KNOCKOUTS



- · Galvanized steel
- **CERTIFICATIONS** • UL Listed

PART #	DESCRIPTION	RING TYPE	KNOCKOUTS SIDE CONDUIT	CUBIC INCHES (CM ³)	MASTER QTY.
53171-3/4	STANDARD EXTENSION RING	DRAWN	(8) 3/4"	30.3 (496.5)	25
53171-1	STANDARD EXTENSION RING	DRAWN	(8) 1"	30.3 (496.5)	25
53171-S	CONCENTRIC KO'S, STANDARD EXTENSION RING	WELDED	(8) 1/2" & (4) 1/2"-3/4"	30.3 (496.5)	25
53171-SUB	3" x 2" SWITCH BOX TO 4" SQ. CONVERSION RING	WELDED	(8) 1/2" & (4) 1/2"-3/4"	30.3 (496.5)	50
53171-A45*	45 DEG ANGLE, SLOPE: .875" RISE TO 2.85" RISE	WELDED		21.0 (344.1)	10
53171-BLNK*	BLANK, NO KO'S	DRAWN		30.3 (496.5)	25

53171-A45

53171-BLNK

*Not UL Listed

53171-1

53171-S

53171-SUB

4" SQUARE FLAT COVERS



52C1



52C6



PART #	DESCRIPTION	MASTER QTY.
52C1	BLANK	50
52C6	1/2" KNOCKOUT IN CENTER	50

FEATURES

- Keyhole mounting holes for easy installation
- Special application product available in this cover style. Reference catalog section starting on page 11-164 for details: Painted Red

APPLICATIONS

• 4" square blank flat covers are used to en close a 4" square box wiring and provide a means for access when future conduit runs are required

STANDARD MATERIAL

· Galvanized steel

CERTIFICATIONS

• UL, cULus Listed

4" SQUARE SINGLE DEVICE RINGS



US LISTED

52C62A





52C26

FEATURES

· Angled slots on the covers compensate for up to 12° of box misalignment on upright framing members

APPLICATIONS

• 4" square single device rings are used with 4" square boxes to mount switches, receptacles and devices

STANDARD MATERIAL

- Galvanized steel or 316 stainless steel CERTIFICATIONS
 - UL, cULus Listed

PART #	DESCRIPTION	RAISED	CUBIC INCHES (CM ³)	MASTER QTY.
52C62A	FOR DRYWALL	FLAT		50
52C62	FOR DRYWALL	1/4"	1.5 (24.6)	50
52C13	FOR DRYWALL	1/2"	3.5 (57.3)	50
52C14-5/8	FOR DRYWALL	5/8"	4.5 (73.7)	50
52C14	FOR DRYWALL	3/4"	5.5 (90.1)	50
52C15	FOR DRYWALL	1"	7.5 (122.9)	25
52C16	FOR DRYWALL	1-1/4"	8.5 (139.3)	25
52C22	FOR DRYWALL	1-1/2"	11.3 (185.2)	25
52C23	FOR DRYWALL	2"	14.5 (237.6)	25
52C26	FOR DRYWALL OR TILE *	2-1/2"	16.0 (262.1)	25
52C28	FOR DRYWALL OR TILE *	3-1/2"	22.5 (368.7)	25
52C62A-SS		FLAT		50
52C62-SS		1/4"	1.5 (24.6)	50
52C13-SS		1/2"	3.5 (57.3)	50
52C14-SS		3/4"	4.5 (73.7)	50
52C15-SS	FOR DRYWALL FINISH , 316 STAINLESS STEEL	1"	7.5 (122.9)	25
52C16-SS		1-1/4"	7.5 (122.9)	25
52C22-SS		1-1/2"	11.3 (185.2)	25
52C23-SS		2"	14.5 (237.6)	25

*From UL Listed components

4" SQUARE SINGLE DEVICE RINGS

ADJUSTABLE



AMR158





AMR0

(JL)

AMR1

FEATURES

- Adjustable device rings allow a perfect flush installation to finished surfaces, ensuring that devices are securely fastened and well grounded to rings
- Telescoping one gang inner ring adjusts to finished wall surface for a perfect fit every time
- Great for prefabricated assemblies

APPLICATIONS

- 4" square adjustable single device rings are used with 4" square boxes to mount switches, receptacles and devices
- Adjustable device rings are used in ceilings, walls and floors when finished surface depth is unknown

STANDARD MATERIAL

Galvanized steel

- CERTIFICATIONS
 - UL Listed

PART #	DESCRIPTION	DEPTH ADJUSTMENT	MASTER QTY.
AMR158	4" SQUARE, SINGLE DEVICE ADJUSTABLE	5/8" TO 1-1/4"	25
AMR1	4" SQUARE, SINGLE DEVICE ADJUSTABLE	3/4" T0 1-1/2"	25
AMR0	4" SQUARE TO 4" ROUND, 2-3/4" ON CENTER FIXTURE EARS ADJUSTABLE	3/4" T0 1-1/2"	25

4" SQUARE SINGLE GANG DEVICE RINGS



52C22SQ



FEATURES

- 90°, welded corners
- Angled slots on the covers compensate for up to 12° of box misalignment on upright framing members

APPLICATIONS

- 4"square single device rings are used with 4" square boxes to mount switches, receptacles and devices
- 90° square corners allow for easy, clean tile installation

STANDARD MATERIAL

Galvanized steel

CERTIFICATIONS

• UL, cULus Listed

PART #	DESCRIPTION	RAISED	CUBIC INCHES (CM ³)	MASTER QTY.
52C13SQ		1/2"	3.5 (57.3)	50
52C14SQ		3/4"	5.5 (90.1)	50
52C15SQ	FOR TILE FINISH	1"	7.5 (122.9)	25
52C16SQ		1-1/4"	7.5 (122.9)	25
52C22SQ	-	1-1/2"	11.3 (185.2)	25
52C23SQ		2"	14.5 (237.6)	25

4" SQUARE SINGLE GANG DEVICE RINGS

OFFSET FOR TRIM MOLDINGS



52C11



FEATURES

- Offset device ring design positions wiring device away from finish trim moldings
- · Angled slots on the covers compensate for up to 12° of box misalignment on upright framing members

APPLICATIONS

• 4" square single device rings are used with 4" square boxes to mount switches, receptacles and devices

STANDARD MATERIAL

- Galvanized steel **CERTIFICATIONS**
 - UL, cULus Listed

PART #	DESCRIPTION	RAISED	CUBIC INCHES (CM ³)	MASTER QTY.
52C09	FLAT			25
52C10	RAISED	1/4"	1.5 (24.6)	25
52C11	RAISED	1/2"	3.5 (57.3)	25
52C12	RAISED	5/8"	4.5 (73.7)	25
52C12-3/4	RAISED	3/4"	5.5 (90.1)	25
52C12-1	RAISED	1"	7.5 (122.9)	25

4" SQUARE SINGLE GANG EXTRA SLIM DEVICE RING 5/8" RAISED



52C2-5/8

PART #	DESCRIPTION	RAISED	MASTER QTY.
52C2-5/8	RAISED	5/8"	50

FEATURES

• Angled slots on the covers compensate for up to 12° of box misalignment on upright framing members

APPLICATIONS

- 4" square single device rings are used with 4" square boxes to mount switches, receptacles and devices
- Eliminates the need for a backplate when using narrow fixtures or devices

STANDARD MATERIAL

· Galvanized steel

4" SQUARE DOUBLE GANG DEVICE RINGS



52C20A



52C18-5/8

FEATURES

 Angled slots on the covers compensate for up to 12° of box misalignment on upright framing members

APPLICATIONS

• 4" square two device rings are used with 4" square boxes to mount switches, receptacles and devices

STANDARD MATERIAL

- Galvanized steel or 316 stainless steel
 CERTIFICATIONS
 - UL, cULus Listed



52C19





PART #	DESCRIPTION	RAISED	CUBIC INCHES (CM ³)	MASTER QTY.
52C20A		FLAT		50
52C20		1/4"	3.0 (49.2)	50
52C17		1/2"	5.5 (90.1)	50
52C18-5/8		5/8"	7.3 (119.6)	50
52C18	FOR DRYWALL FINISH	3/4"	8.8 (144.2)	50
52C19		1"	12.0 (196.6)	25
52C21		1-1/4"	15.0 (245.8)	25
52C24		1-1/2"	15.5 (253.9)	25
52C25		2"	20.5 (335.9)	25
52C20A-SS		FLAT		50
52C20-SS		1/4"	3.0 (49.2)	50
52C17-SS		1/2"	5.5 (90.1)	50
52C18-SS	FOR DRYWALL FINISH, 316 STAINLESS STEEL	3/4"	7.3 (119.6)	50
52C19-SS		1"	12.0 (196.6)	25
52C21-SS		1-1/4"	15.0 (245.8)	25
52C24-SS		1-1/2"	15.5 (253.9)	25

4" SQUARE DOUBLE GANG DEVICE RINGS

ADJUSTABLE



AMR2



FEATURES

- Adjustable device rings allow a perfect flush installation to finished surfaces, ensuring that devices are securely fastened and well grounded to rings
- Telescoping two gang inner ring adjusts to finished wall surface for a perfect fit every time
- Great for prefabricated assemblies

APPLICATIONS

- 4" square adjustable two device rings are used with 4" square boxes to mount switches, receptacles and devices
- Adjustable device rings are used in ceilings, walls and floors when finished surface depth is unknown

STANDARD MATERIAL

Galvanized steel

- CERTIFICATIONS
 - UL Listed

PART #	DESCRIPTION	DEPTH ADJUSTMENT	MASTER QTY.
AMR2	4" SQUARE, TWO DEVICE ADJUSTABLE	3/4" T0 1-1/2"	25

90° CORNERS FOR TILE



52C17SQ



FEATURES

- 90°, welded corners
- Angled slots on the covers compensate for up to 12° of box misalignment on upright framing members

APPLICATIONS

- 4" square two device rings are used with 4" square boxes to mount switches, receptacles and devices
- 90° square corners allow for easy, clean tile installation

STANDARD MATERIAL

Galvanized steel

CERTIFICATIONS

• UL, cULus Listed

PART #	DESCRIPTION	RAISED	CUBIC INCHES (CM ³)	MASTER QTY.
52C17SQ		1/2"	5.5 (90.1)	50
52C18SQ		3/4"	8.8 (144.2)	50
52C19SQ	FOR TILE FINISH	1"	12.0 (196.6)	25
52C21SQ		1-1/4"	15.0 (245.8)	25
52C24SQ		1-1/2"	15.5 (253.9)	25
52C25SQ		2"	20.5 (335.9)	25

4" SQUARE DEVICE RING PARTITIONS



LVP41

FEATURES

- Score lines guide for proper fit with device ring
- To prevent breaking off too many scored tabs it is recommended that the partition is in place in the box before the scored tab is broken off

APPLICATIONS

- Device partitions are used when low voltage and power devices are installed next to each other in one 4" square box
- Partitions separate line voltage and low voltage into their own compartments, preventing any harmful interference that power devices can induce in low voltage devices that are installed next to them

STANDARD MATERIAL

Galvanized steel

PART #	DESCRIPTION	FOR RAISED DEVICE COVERS	MASTER QTY.
LVP41	FOR BOX DEPTH 1-1/2"	1/2", 3/4", 1"	50
LVP42		5/8", 1-1/4", 1-1/2", 2"	50
LVP41D	FOR BOX DEPTH 2-1/8"	1/2", 3/4", 1"	50
LVP42D		FOR RAISED DEVICE COVERS () 1/2", 3/4", 1" () 5/8", 1-1/4", 1-1/2", 2" () 1/2", 3/4", 1" ()	50

4" SQUARE DEVICE EXTENDER RINGS SINGLE AND DOUBLE DEVICE



DEX-150



DEX-250

FEATURES

- 2" long 6-32 mounting screws provided
- Mounting provisions allow ring to be quickly and easily installed to a wall box or existing device ring
- Rugged steel construction ensures solid mounting and also seals the box against the back of the drywall, tile, or plaster preventing energy loss due to air infiltration

APPLICATIONS

- Device Extender Rings are mounted to existing device rings and switch boxes that are set back in the wall .56" or more
- Unique design allows devices to be raised flush with finished wall surface

STANDARD MATERIAL

Galvanized steel

PART #	DESCRIPTION	FOR RAISED Device covers	MASTER QTY.
DEX-150	ONE DEVICE. EXTENDER. INCL. 6-32 HARDWARE	.56"	50
DEX-175	UNE DEVICE, EXTENDER, INCL. 0-32 HANDWARE	.81"	50
DEX-250		.56"	25
DEX-275	TWO DEVICE, EXTENDER, INCL. 6-32 HARDWARE	.81"	25

4" SQUARE TO OCTAGON FIXTURE RINGS



52C4-5/8



FEATURES

- Angled slots on the covers compensate for up to 12° of box misalignment on upright framing members
- Patent #10,027,099
- Not rated for ceiling fan support, static fixture load only

APPLICATIONS

- 4" square to octagon raised device rings are used to mount light fixtures in walls and ceilings
- Rings convert a 4" square box to a 4" octagon opening with 8-32 threaded mounting tabs for lighting retrofit applications
- Octagon design allows additional space for led drivers that do not fit in traditional square to round rings

STANDARD MATERIAL

• Galvanized steel

PART #	DESCRIPTION	RAISED	ON CENTER Fixture ears	CUBIC INCHES (CM ³)	MASTER QTY.
52C4-F		FLAT			25
52C4-1/2		1/2"		6.0 (98.4)	25
52C4-5/8		5/8"	0.1/01	6.5 (106.6)	25
52C4-3/4	4" SQUARE TO 4" OCTAGON	3/4"	3-1/2"	8.7 (142.6)	25
52C4-1		1"		11.4 (186.9)	25
52C4-1-1/4		1-1/4"		14.0 (229.5)	25

4" SQUARE TO ROUND FIXTURE RINGS

52C3-2







52C3-F

52C3-5/8



FEATURES

- Angled slots on the covers compensate for up to 12° of box misalignment on upright framing members
- Not rated for ceiling fan support, static fixture load only
- Fixture Ears 2-3/4" on center

APPLICATIONS

- 4" square to round raised device rings are used to mount light fixtures in walls and ceilings
- Rings convert a 4" square box to a 3-1/2" round opening with 8-32 threaded mounting tabs for lighting retrofit applications
- **STANDARD MATERIAL**
- Galvanized steel
- CERTIFICATIONS
 - UL, cULus Listed

PART #	DESCRIPTION	RAISED	0.C FIXTURE EARS	CUBIC INCHES (CM ³)	MASTER QTY.
52C3-F		FLAT			50
52C3		1/2"	 	3.3 (54.1)	50
52C3-5/8		5/8"		4.3 (70.5)	50
52C3-3/4	4" SQUARE TO 3-1/2" ROUND	3/4"		5.8 (95.1)	50
52C3-1	4 SQUARE TO 5-1/2 NOUND	1"	2-3/4	6.8 (111.5)	50
52C3-1-1/4		1-1/4"		9.5 (155.7)	25
52C3-1-1/2		1-1/2"		10.3 (168.8)	25
52C3-2		2"		13.5 (221.3)	25

SOUTHWIRE "UNIVERSAL DESIGN"



52C3-1/2U



PART #	DESCRIPTION	RAISED	0.C FIXTURE EARS	CUBIC INCHES (CM ³)	MASTER QTY.
52C3-1/2U	4" SQUARE TO 4"	1/2"		5.0 (81.9)	50
52C3-5/8U	ROUND, UNIVERSAL	5/8"	2-3/4" OR 3-1/2"	6.5 (106.6)	50
52C3-3/4U	COVER	3/4"	/=	7.8 (127.9)	50

FEATURES

- Universal Rings feature fixture holes on both 2-3/4" or 3-1/2" centers and will accommodate 5/8" or 3/4" tile, drywall or plaster
- Multiple 8-32 mounting hole pattern assures a perfect alignment of mounted fixture
- Not rated for ceiling fan support

APPLICATIONS

 4" square to round raised Universal Rings are used to mount lights, security cameras, exit signs, speakers, emergency lights and any other lighting fixtures

STANDARD MATERIAL

- Galvanized steel
- CERTIFICATIONS
- UL, cULus Listed

4" SQUARE TO ROUND FIXTURE RINGS SOUTHWIRE "PERFECT FIT DESIGN"



EXR-F



EXR-5/8



LISTED



EXR-2

FEATURES

- Dual-direction 8-32 device mounting tabs allow the installer to obtain a perfect fit for signal, lighting and security cameras without having to disassemble canopies fixture
- Not ceiling fan support rated (Static fixture load only)
- Fixture Ears 2-3/4" on center

APPLICATIONS

- 4" square to round raised Perfect Fit rings are mounted in ceiling or wall applications where proper alignment of any device or fixture is needed with canopy installed
- They are typically used on exit signs, emergency lights, ceiling fixtures, security cameras, wall sconce lights and electronic devices


STANDARD MATERIAL Galvanized steel

CERTIFICATIONS

• UL, cULus Listed

PART #	DESCRIPTION	RAISED	0.C FIXTURE EARS	CUBIC INCHES (CM ³)	MASTER QTY.
EXR-F		FLAT			25
EXR-1/2		1/2"		3.3 (54.1)	25
EXR-5/8		5/8"	2-3/4"	4.3 (70.5)	25
EXR-3/4	4" SQUARE TO 4" ROUND, PERFECT FIT	3/4"		5.0 (81.9)	25
EXR-1	4 SQUARE TO 4 NOUND, PERFECT FIT	1"	2-3/4	6.8 (111.5)	25
EXR-1-1/4		1-1/4"		8.5 (139.3)	25
EXR-1-1/2		1-1/2"]	10.3 (168.8)	25
EXR-2		2"		13.5 (221.3)	25

4" SQUARE COVERS INDUSTRIAL EXPOSED WORK, RAISED 1/2"



PART #	DEVICE OPENING(S)	CUBIC INCHES (CM ³)	MASTER QTY.
G1929	BLANK	7.0 (114.8)	50
G1930	1/2" KO CENTERED	7.0 (114.8)	50
G1938	(1) DUPLEX	7.0 (114.8)	50
G1939	(2) DUPLEX	7.0 (114.8)	50
G1935	(1) TOGGLE	7.0 (114.8)	50
BP-1935	(1) TOGGLE, GAS BURNER, RED	7.0 (114.8)	25
BPO-1935	(1) TOGGLE, OIL BURNER, RED	7.0 (114.8)	25
G1936	(2) TOGGLES	7.0 (114.8)	50
BP-1936	(2) TOGGLES, GAS BURNER, RED	7.0 (114.8)	25
BPO-1936	(2) TOGGLES, OIL BURNER, RED	7.0 (114.8)	25
G1947	(1) DECORATOR & GFCI	7.0 (114.8)	50
G1950	(2) DECORATOR/GFCI	7.0 (114.8)	50
G1941	(1) TOGGLE & (1) DUPLEX	7.0 (114.8)	50
G1948	(1) TOGGLE, & (1) DECORATOR/GFCI	7.0 (114.8)	50
G1951	(1) DUPLEX & (1) DECORATOR/GFCI	7.0 (114.8)	50
G1932	(1) 1.406" DIAMETER	7.0 (114.8)	50
G1944	(1) 30-50A 2.141" DIAMETER	7.0 (114.8)	50
G1942	(1) 20A 1.594"DIAMETER	7.0 (114.8)	50
G1943	(1) 30A 1.719" DIAMETER	7.0 (114.8)	50
G1949	(1) 30-60A 2.441" DIAMETER	7.0 (114.8)	50
G1933	(2) 1.406"DIAMETER	7.0 (114.8)	50
G1937	(1) 1.406" DIAMETER & (1) TOGGLE	7.0 (114.8)	50
G1940	(1) 1.406" DIAMETER & (1) DUPLEX	7.0 (114.8)	50
G1952	(1) 1.406" DIAMETER & (1) DECORATOR/GFCI	7.0 (114.8)	50
G1929-SS	BLANK, 316 STAINLESS STEEL	6.5 (106.5)	50
G1938-SS	(1) DUPLEX, 316 STAINLESS STEEL	6.5 (106.5)	50
G1939-SS	(2) DUPLEX, 316 STAINLESS STEEL	6.5 (106.5)	50
G1935-SS	(1) TOGGLE, STAINLESS STEEL	6.5 (106.5)	50
G1936-SS	(2) TOGGLES, 316 STAINLESS STEEL	6.5 (106.5)	50
G1947-SS	(1) DECORATOR & GFCI, 316 STAINLESS STEEL	6.5 (106.5)	50
G1950-SS	(2) DECORATOR/GFCI, 316 STAINLESS STEEL	6.5 (106.5)	50
G1953	(2) 1.60" DIAMETER	7.0(114.8)	50
C3452	(1) TOGGLE & (1) DUPLEX	6.6 (108.5)	50
C3453	(1) 1.406" DIAMETER & (1) DUPLEX	6.6 (108.5)	50
C3454	(1) DUPLEX	6.6 (108.5)	50

4" SQUARE SWIVEL FIXTURE HANGERS

20° MAX SWING FROM VERTICAL



SC-5075HF





SC-50







MFHS50-75



34S



• UL, cULus Listed, E22445

· Galvanized steel

PART #	DESCRIPTION	FITS CONDUIT	MASTER QTY.
SC-5075HF	HANDS-FREE DESIGN FOR WIRING OF FIXTURE	1/2" OR 3/4"	10
SC-50	STANDARD TYPE	1/2" ONLY	25
SC-75	STANDARD TYPE	3/4" ONLY	25
GSC-5075	STANDARD TYPE WITH GROUND WIRE	1/2" OR 3/4"	25
MFHS50-75	STANDARD TYPE	1/2" OR 3/4"	10
34S	STANDARD TYPE	1/2" OR 3/4"	25

*Painted UL Listed component

FEATURES

- · Keyhole slots allow for fast installation
- SC-5075HF features hinged door design that allows the installer to mount the cover on box and hang fixtures in one easy step
- Wire termination can be completed with the or open reducing time and labor expenses
- Special application product available in this cover style. Reference catalog section starting on page 11-164 for details: Painted Red

APPLICATIONS

• 4" square swivel fixture hangers are used to hang commercial or industrial lighting fixtures, security cameras, motion detectors, occupancy sensors and other electrical/electronic devices from overhead ceiling installations

• Perfect for commercial or industrial applications where the pipe stem or fixture might be subjected to motion or vibration STANDARD MATERIAL

4" SQUARE STATIONARY FIXTURE HANGERS



FEATURES

- Mounting slots allow for fast installation
- Threaded fixture stem affixed to cover

APPLICATIONS

- 4" square fixture covers are used to hang commercial or industrial lighting fixtures, security cameras, motion detectors, occupancy sensors and other electrical/electronic devices from overhead ceiling installations
- Perfect for commercial or industrial applications where the pipe stem or fixture is not subjected to motion or vibration

CERTIFICATIONS

• Made from UL Listed components

PART #	DESCRIPTION	CONDUIT SIZE	MASTER QTY.
52C50		1/2"	25
52C75		3/4"	25
52C100	STATIONARY, WILL NOT SWING OR ROTATE, ZINC PLATED -	1"	25
52C125		1-1/4"	25

4–11/16" SQUARE BOXES 1-1/2" DEEP - DRAWN WITH CONDUIT KNOCKOUTS



72151-S



72151-3/4



FEATURES

- Southwire 1-1/2" deep design allows
- conduits to be run into shallow stud wallsCombination knockouts allow for greater wiring flexibility
- Special application product available in this box depth/style. Reference catalog section starting on page 11-164 for details: Painted Red

APPLICATIONS

 4-11/16" square boxes are used to distribute power to a number of electrical devices where multiple conductor runs are split into two or more directions

STANDARD MATERIAL

Galvanized steel CERTIFICATIONS

UL Listed

PART #	DESCRIPTION	KNOCI	CUBIC INCHES	MASTER	
		SIDE CONDUIT	BOTTOM CONDUIT	(CM ³)	QTY.
72151-S	Concentric Ko's, Raised Ground	(8) 1/2" & (4) 1/2" – 3/4"	(2) 1/2" & (2) 3/4"	29.5 (483.3)	25
72151-3/4	FLAT BOTTOM	(12) 3/4"	(3) 1/2" & (2) 3/4"	29.5 (483.3)	25

4-11/16" SQUARE BOXES 2-1/8" DEEP - DRAWN WITH CONDUIT KNOCKOUTS





72171-BLNK





72171-1/2

72171-3/4





72171-S



72171-1

72171-1-1/4

72171-BLNKSS

72171-1/2-3/4E

PART #	DESCRIPTION	KNOCKOUTS		CUBIC INCHES	MASTER
		SIDE CONDUIT	BOTTOM CONDUIT	(CM ³)	QTY.
72171-BLNK*	BLANK, NO KO'S			42.0 (688.2)	25
72171-1/2	FLAT BOTTOM	(12) 1/2"	(2) 1/2" & (2) 3/4"	42.0 (688.2)	25
72171-3/4	FLAT BOTTOM	(12) 3/4"	(2) 1/2" & (2) 3/4"	42.0 (688.2)	25
72171-S	FLAT BOTTOM, CONCENTRIC KO'S,	(8) 1/2" & (4) 1/2" -3/4"	(2) 1/2" & (2) 3/4"	42.0 (688.2)	25
72171-3/4-1	RAISED GROUND	(6) 3/4"& (4) 1" OPP SIDES	(2) 1/2" & (2) 3/4"	42.0 (688.2)	25
72171-1	RAISED GROUND	(8) 1"	(2) 1/2" & (2) 3/4"	42.0 (688.2)	25
72171-1-1/4	RAISED GROUND	(4) 1 – 1/4" & (4) 1"	(2) 1/2" & (2) 3/4"	42.0 (688.2)	25
72171-BLNKSS	BLANK, 316 STAINLESS STEEL			42.0 (688.2)	25
72171-1/2-3/4E	RAISED GROUND, CONCENTRIC KO'S	(4) 1/2", (6) 1/2" & 3/4" CONCENTRIC	(2) 1/2", (2) 1/2" & 3/4" CONCENTRIC	42.0(688.2)	20

*Not UL Listed

FEATURES

- · Combination knockouts allow for greater wiring flexibility
- Special application product available in this box depth/style. Reference catalog section starting on page 11-164 for details: Painted Red

APPLICATIONS

• 4-11/16" square boxes are used to distribute power to a number of electrical devices where multiple conductor runs are split into two or more directions

STANDARD MATERIAL

• Galvanized steel or 316 stainless steel

CERTIFICATIONS

UL Listed

4–11/16" SQUARE BOXES 2-1/8" DEEP - WELDED WITH CONDUIT KNOCKOUTS



72171-BLNKW





LISTED

72171-1/2W

72171-3/4-1W





72171-3/4W





72171-1W

72171-SW

72171-1-1/4W 72171

72171-SWPT

PART #	DESCRIPTION	KNOCKOUTS		CUBIC INCHES	MASTER
		SIDE CONDUIT	BOTTOM CONDUIT	(CM ³)	QTY.
72171-BLNKW*	BLANK			42.0 (688.2)	25
72171-1/2W	RAISED GROUND	(12) 1/2"	(2) 1/2", (2) 3/4"	42.0 (688.2)	25
72171-3/4W	RAISED GROUND	(12) 3/4"	(2) 1/2", (2) 3/4"	42.0 (688.2)	25
72171-3/4-1W	RAISED GROUND	(6) 3/4", (4) 1"	(2) 1/2", (2) 3/4"	42.0 (688.2)	25
72171-1W	RAISED GROUND	(8) 1"	(2) 1/2", (2) 3/4"	42.0 (688.2)	25
72171-SW	RAISED GROUND, CONCENTRIC KO'S	(2) 1/2", (10) 1/2"-3/4"	(2) 1/2", (2) 3/4"	42.0 (688.2)	25
72171-1-1/4W	RAISED GROUND	(4) 1-1/4", (4) 1"	(2) 1/2", (2) 3/4"	42.0 (688.2)	25
72171-SWPT	RAISED GROUND, 10/32 GROUND SCREW & 7-1/2" PIGTAIL	(12) 1/2" & 3/4" ECC	(2) 1/2", (2) 1/2" & 3/4" ECC	42.0(688.2)	20

*Not UL Listed

FEATURES

 Combination knockouts allow for greater wiring flexibility

APPLICATIONS

- 4-11/16" square boxes are used to distribute power to a number of electrical devices where multiple conductor runs are split into two or more directions
- **STANDARD MATERIAL**

Galvanized steel

- CERTIFICATIONS
 - UL Listed

4-11/16" SQUARE BOXES

2-1/8" DEEP - WELDED WITH CLAMPS



72171-BXW



FEATURES

 Combination knockouts allow for greater wiring flexibility

APPLICATIONS

 4-11/16" square boxes are used to distribute power to a number of electrical devices where multiple conductor runs are split into two or more directions

STANDARD MATERIAL

- Galvanized steel
- CERTIFICATIONS

UL Listed

PART #	DESCRIPTION	CLAMP KNOCKOUTS		CUBIC INCHES	MASTER	
PARI #	DESCRIPTION	TYPE	SIDE CONDUIT	BOTTOM CONDUIT	(CM ³)	QTY.
72171-BXW	CONCENTRIC KO'S, MC/BX CLAMPS	MC/BX	(6) 1/2" – 3/4" & (4) MC/BX	(3) 1/2" & (2) 3/4"	42.0 (688.2)	25

4–11/16^{III} SQUARE BRACKETED BOXES 2-1/8^{III} DEEP - WELDED WITH CONDUIT KNOCKOUTS





72171-MSW

FEATURES

 Combination knockouts allow for greater wiring flexibility

APPLICATIONS

 4-11/16" square boxes are used to distribute power to a number of electrical devices where multiple conductor runs are split into two or more directions

STANDARD MATERIAL

Galvanized steel

CERTIFICATIONS

UL Listed

PART #	DESCRIPTION	BRACKET	BRACKET KNOCKOUTS		CUBIC INCHES	MASTER
FANI#	DESCRIPTION	TYPE	SIDE CONDUIT	BOTTOM CONDUIT	(CM ³)	QTY.
72171-FSW	CONCENTRIC KO'S, FLAT, STUD SIDE MOUNT	F	(2) 1/2",(7) 1/2" - 3/4"	(2) 1/2", (2) 3/4"	42.0 (688.2)	25
72171-MSW	CONCENTRIC KO'S, METAL STUD MOUNT	MS	(2) 1/2", (7) 1/2" - 3/4"	(2) 1/2", (2) 3/4"	42.0 (688.2)	25

4-11/16" SQUARE BRACKETED BOXES

2-1/8" DEEP - WELDED WITH CLAMPS





72171-MSBXW



FEATURES

 Combination knockouts allow for greater wiring flexibility

APPLICATIONS

 4-11/16" square boxes are used to distribute power to a number of electrical devices where multiple conductor runs are split into two or more directions

STANDARD MATERIAL

- Galvanized steel
- CERTIFICATIONS
 - UL Listed

		CLAMP	BRACKET	BACKET KNOCKOUTS		CUBIC	MASTER
PART #	DESCRIPTION	TYPE	TYPE	SIDE CONDUIT	BOTTOM CONDUIT	INCHES (CM ³)	QTY.
72171-FBXW	Concentric Ko's, Flat, Stud Side Mount, MC/BX Clamps	MC/BX	F	(6) 1/2" - 3/4", (4) MC/BX	(3) 1/2", (2) 3/4"	42.0 (688.2)	25
72171-MSBXW	CONCENTRIC KO'S, METAL STUD MOUNT, MC/BX CLAMPS	MC/BX	MS	(3) 1/2" - 3/4", (4) MC/BX	(3) 1/2", (2) 3/4"	42.0 (688.2)	25

4–11/16" SQUARE BOXES 3" DEEP - WELDED WITH CONDUIT KNOCKOUTS



72181-BLNK



72181-1





72181-3/4

72181-S

72181-1-1/4

72181-1-1/2

ŀ	E/	A		U	K	E	S		
			-		n,	~ r	n	h	

- Combination knockouts allow for greater wiring flexibility
- 3" depth allows for additional wiring capacity

APPLICATIONS

 4-11/16" square boxes are used to distribute power to a number of electrical devices where multiple conductor runs are split into two or more directions

STANDARD MATERIAL

- Galvanized steel
- CERTIFICATIONS

UL Listed

PART #	DESCRIPTION	KNOCK	OUTS	CUBIC INCHES	MASTER
FANI#	DESCRIPTION	SIDE CONDUIT	BOTTOM CONDUIT	(CM ³)	QTY.
72181-BLNK*	BLANK			60.0 (983.3)	25
72181-3/4	RAISED GROUND	(12) 3/4"	(2) 1/2", (2) 3/4"	60.0 (983.3)	25
72181-S	RAISED GROUND, CONCENTRIC KO'S	(6) 1/2", (6) 1/2" - 3/4"	(2) 1/2", (2) 3/4"	60.0 (983.3)	25
72181-1	RAISED GROUND	(8) 1"	(2) 1/2", (2) 3/4"	60.0 (983.3)	25
72181-1-1/4	RAISED GROUND	(8) 1-1/4"	(2) 1/2", (2) 3/4"	60.0 (983.3)	20
72181-1-1/2	RAISED GROUND	(4) 1-1/2"	(2) 1/2", (2) 3/4"	60.0 (983.3)	20

4–11/16^{III} SQUARE BOXES FOR DATA CABLE, 3^{III} DEEP- WELDED WITH CONDUIT KNOCKOUTS







72181-DTAB

(

FEATURES

- Combination knockouts allow for greater wiring flexibility
- 3" depth allows for additional wiring capacity
- Special application product available in this box depth/style. Reference catalog section starting on page 11-164 for details: Painted Red

APPLICATIONS

• Southwire 4-11/16" data boxes are used for audio, video, data and power applications, providing plenty of space for Cat 6A and fiber optic cable bends

STANDARD MATERIAL

Galvanized steel

CERTIFICATIONS

UL Listed

PART #	DESCRIPTION	BRACKET	KNOCKOUTS		CUBIC INCHES	MASTER
PART#	DESCRIPTION	TYPE	SIDE CONDUIT	BOTTOM CONDUIT	(CM ³)	QTY.
72181-DTA	RAISED GROUND		(2) 1/2" - 3/4", (2) 1" - 1-1/4", (2) 1", 1-1/4 -1-1/2" & 2"	(2) 1/2" - CONCENTRIC (2) 1/4" & 1"	60.0 (983.3)	10
72181-DTAB	STUD FACE MOUNT	AB	(2) 1/2" - 3/4", (2) 1" - 1-1/4", (2) 1", 1-1/4 - 1-1/2" & 2"	(2) 1/2" - CONCENTRIC (2) 1/4" & 1"	60.0 (983.3)	10

4–11/16" SQUARE EXTENSION RINGS 1-1/2" DEEP - DRAWN OR WELDED WITH CONDUIT KNOCKOUTS



73151-S



73151-SW

FEATURES

 Combination knockouts allow for greater wiring flexibility

APPLICATIONS


- 4-11/16" square extension rings are added to junction boxes to increase wiring capacity and provide access for additional conduit runs and electrical wire
- Extension rings prevent the need to remove old conduit boxes and wiring from circuits when additional capacity is needed

STANDARD MATERIAL

- UL Listed
 - UL LISTED

PART #	DESCRIPTION	RING TYPE	KNOCKOUTS Side conduit	CUBIC INCHES (CM ³)	MASTER QTY.
73151-S	STANDARD EXTENSION RING, CONCENTRIC KO'S	DRAWN	(2) 1/2" & (10) 1/2" - 3/4"	29.5 (483.4)	25
73151-SW	STANDARD EXTENSION RING, CONCENTRIC KO'S	WELDED	(2) 1/2" & (10) 1/2" - 3/4"	29.5 (483.4)	25

4–11/16" SQUARE EXTENSION RINGS 2-1/8" DEEP - DRAWN OR WELDED WITH CONDUIT KNOCKOUTS



PART #	DESCRIPTION	RING TYPE	KNOCKOUTS	CUBIC INCHES	MASTER
			SIDE CONDUIT	(CM ³)	QTY.
73171-1/2	STANDARD EXTENSION RING	DRAWN	(12) 1/2"	43.0 (704.6)	25
73171-3/4	STANDARD EXTENSION RING	DRAWN	(12) 3/4"	43.0 (704.6)	25
73171-S	STANDARD EXTENSION RING, CONCENTRIC KO'S	DRAWN	(2) 1/2" & (10) 1/2" - 3/4"	43.0 (704.6)	25
73171-1	STANDARD EXTENSION RING	DRAWN	(8) 1"	43.0 (704.6)	25
73171-3/4W	STANDARD EXTENSION RING	WELDED	(12) 3/4"	43.0 (704.6)	25
73171-SW	STANDARD EXTENSION RING, CONCENTRIC KO'S	WELDED	(2) 1/2" & (10) 1/2" - 3/4"	43.0 (704.6)	25
73171-1W	STANDARD EXTENSION RING	WELDED	(8) 1"	43.0 (704.6)	25
73171-1-1/4W	STANDARD EXTENSION RING	WELDED	(8) 1-1/4"	43.0 (704.6)	25
73171-SUB	3" x 2" SWITCH BOX TO 4-11/16" SQ. CONVERSION RING	WELDED	2) 1/2" & (10) 1/2" - 3/4"	43.0 (704.6)	50
73171-BLNK	BLANK, NO KO'S	DRAWN		43.0 (704.6)	25
73171-BLNKW	BLANK, NO KO'S	WELDED		43.0 (704.6)	25

4-11/16" SQUARE EXTENSION RINGS

3" DEEP - WELDED WITH CONDUIT KNOCKOUTS



73181-BLNK



73181-SW



FEATURES

• Combination knockouts allow for greater wiring flexibility

APPLICATIONS

- 4-11/16" square extension rings are added to junction boxes to increase wiring capacity and provide access for additional conduit runs and electrical wire
- Extension rings prevent the need to remove old conduit boxes and wiring from circuits when additional capacity is needed

STANDARD MATERIAL

Galvanized steel

CERTIFICATIONS

• UL Listed

PART #	DESCRIPTION	RING TYPE	RING TYPE SIDE CONDUIT		MASTER QTY.
73181-BLNK	BLANK, NO KO'S	WELDED		60.0 (983.3)	25
73181-SW*	STANDARD EXTENSION RING	WELDED	(6) 1/2", (6) 1/2" - 3/4"	60.0 (983.3)	25

*Not UL Listed

4-11/16" SQUARE FLAT COVERS



72C1





72C6

PART #	DESCRIPTION	MASTER QTY.
72C1	BLANK	50
72C6	1/2" KO IN CENTER	50

FEATURES

- Keyhole mounting holes for easy installation
- Special application product available in this cover style/depth. Reference catalog section starting on page 11-164 for details: Painted Red

APPLICATIONS

 4-11/16" square blank flat covers are used to enclose a 4-11/16" square box wiring and provide a means for access when future conduit runs are required

STANDARD MATERIAL

Galvanized steel

CERTIFICATIONS

UL, cULus Listed

4-11/16" SQUARE SINGLE DEVICE RINGS





72C14-5/8



72C23



FEATURES

 Angled slots on the covers compensate for up to 12° of box misalignment on upright framing members

APPLICATIONS

• 4-11/16" square single device rings are used with 4-11/16" square boxes to mount switches, receptacles and devices

STANDARD MATERIAL Galvanized steel

- **CERTIFICATIONS**
 - UL, cULus Listed

72C62A



PART #	DESCRIPTION	RAISED	CUBIC INCHES (CM ³)	MASTER QTY.
72C62A		FLAT		50
72C62		1/4"	1.5 (24.6)	50
72C13		1/2"	3.5 (57.3)	50
72C14-5/8		5/8"	4.5 (73.7)	50
72C14	FOR DRYWALL FINISH	3/4"	5.5 (90.1)	25
72C15		1"	7.5 (122.9)	25
72C16		1-1/4"	9.5 (155.6)	25
72C22		1-1/2"	11.0 (180.2)	25
72C23		2"	16.0 (126.1)	25

4-11/16" SQUARE SINGLE DEVICE RINGS ADJUSTABLE



AMR111B



AMR011B

PART #	DESCRIPTION	DEPTH ADJUSTMENT	MASTER QTY.
AMR111B	4-11/16" SQUARE, SINGLE DEVICE ADJUSTABLE	3/4" T0 1-1/2"	25
AMR011B	4-11/16" SQ. TO 4" ROUND, 2-3/4" ON CENTER FIXTURE EARS ADJUSTABLE	3/4" T0 1-1/2"	25


FEATURES

- Adjustable device rings allow a perfect flush installation to finished surfaces, ensuring that devices are securely fastened and well grounded to rings
- Telescoping one gang inner ring adjusts to finished wall surface for a perfect fit everv time
- Great for prefabricated assemblies **APPLICATIONS**

- 4-11/16" square adjustable single device rings are used with 4-11/16" square boxes to mount switches, receptacles and devices
- Adjustable device rings are used in ceilings, walls and floors when finished surface depth is unknown

STANDARD MATERIAL

4-11/16" SQUARE DOUBLE GANG **DEVICE RINGS FEATURES**



• Angled slots on the covers compensate for up to 12° of box misalignment on upright framing members

APPLICATIONS

• 4-11/16" square two device rings are used with 4-11/16" square boxes to mount switches, receptacles and devices

STANDARD MATERIAL

Galvanized steel

CERTIFICATIONS

• UL, cULus Listed

4-11/16" SQUARE DOUBLE GANG DEVICE RINGS

ADJUSTABLE



AMR211B

FEATURES

- Adjustable device rings allow a perfect flush installation to finished surfaces, ensuring that devices are securely fastened and well grounded to rings
- Telescoping two gang inner ring adjusts to finished wall surface for a perfect fit every time
- Great for prefabricated assemblies

APPLICATIONS

- 4-11/16" square adjustable two device rings are used with 4-11/16" square boxes to mount switches, receptacles and devices
- Adjustable device rings are used in ceilings, walls and floors when finished surface depth is unknown

STANDARD MATERIAL

Galvanized steel

_				
	PART #	DESCRIPTION	depth Adjustment	MASTER QTY.
	AMR211B	4-11/16" Square, Two Device Adjustable	3/4" TO 1-1/2"	10

4-11/16" SQUARE DEVICE RING PARTITIONS



LVP51



LV52

PART #	DESCRIPTION	FOR RAISED DEVICE RINGS	MASTER QTY.
LVP51	FOR BOX DEPTH 2-1/8"	FLAT, 1/4", 1/2", 3/4", 1"	25
LVP52	FUR BUX DEPTH 2-1/6	5/8", 1-1/4", 1-1/2", 2"	25

FEATURES

- Score lines guide for proper fit with device ring
- To prevent breaking off too many scored tabs it is recommended that the partition is in place in the box before the scored tab is broken off

APPLICATIONS

- Device partitions are used when low voltage and power devices are installed next to each other in one 4-11/16" square box
- Partitions separate line voltage and low voltage into their own compartments, preventing any harmful interference that power devices can induce in low voltage devices that are installed next to them

STANDARD MATERIAL

4-11/16" SQUARE TO OCTAGON FIXTURE RING



72C4-5/8

FEATURES

- Angled slots on the covers compensate for up to 12° of box misalignment on upright framing members
- Not rated for ceiling fan support, static fixture load only

APPLICATIONS

- 4-11/16" square to octagon raised device rings are used to mount light fixtures in walls and ceilings
- Rings convert a 4-11/16" square box to a 4" octagon opening with 8-32 threaded mounting tabs for lighting retrofit applications
- Octagon design allows additional space for led drivers that do not fit in traditional square to round rings

STANDARD MATERIAL

PART #	DESCRIPTION	RAISED	0.C. Fixture Ear	CUBIC INCHES (CM ³)	MASTER QTY.
72C4-5/8	4-11/16" SQUARE TO 4" OCTAGON	5/8"	3-1/2"	6.5 (106.6)	25

4-11/16" SQUARE TO ROUND FIXTURE RINGS



72C3-1

73

72C3-1-1/4

72C3-1-1/2

72C3-2

FEATURES

- Angled slots on the covers compensate for up to 12° of box misalignment on upright framing members
- Not rated for ceiling fan support, static fixture load only
- Fixture Ears 2-3/4" on center

APPLICATIONS

- 4-11/16" square to round raised device rings are used to mount light fixtures in walls and ceilings
- Rings convert a 4-11/16" square box to a 3-1/2" round opening with 8-32 threaded mounting tabs for lighting retrofit applications

STANDARD MATERIAL

- CERTIFICATIONS
 - UL, cULus Listed

PART #	DESCRIPTION	RAISED	0.C. Fixture Ear	CUBIC INCHES (CM ³)	MASTER QTY.
72C3-F		FLAT	2-3/4"		25
72C3		1/2"	2-3/4"	3.5 (57.4)	25
72C3-5/8		5/8"	2-3/4"	4.8 (78.7)	25
72C3-3/4	4-11/16" SQUARE	3/4"	2-3/4"	5.4 (88.5)	25
72C3-1	TO 3-1/2" ROUND	1"	2-3/4"	6.5 (106.6)	25
72C3-1-1/4		1-1/4"	2-3/4"	9.5 (155.7)	25
72C3-1-1/2		1-1/2"	2-3/4"	10.0 (163.9)	25
72C3-2		2"	2-3/4"	12.9 (211.39)	25

4-11/16" SQUARE TO ROUND FIXTURE RINGS

SOUTHWIRE "PERFECT FIT DESIGN"





72EXR-F

72EXR-1/2

FEATURES

- Dual-direction 8-32 device mounting tabs allow the installer to obtain a perfect fit for signal, lighting and security cameras without having to disassemble canopies fixture
- Patent 10,027,099
- Fixture Ears 2-3/4" on center
- Not rated for ceiling fan support, static fixture load only

APPLICATIONS

- 4-11/16" square to round raised Perfect Fit rings are mounted in ceiling or wall applications where proper alignment of any device or fixture is needed with canopy installed
- They are typically used on exit signs, emergency lights, ceiling fixtures, security cameras, wall sconce lights and electronic devices

STANDARD MATERIAL

PART #	DESCRIPTION	RAISED	0.C. Fixture Ear	MASTER QTY.
72EXR-F		FLAT	2-3/4"	25
72EXR-1/2		1/2"	2-3/4"	25
72EXR-5/8		5/8"	2-3/4"	25
72EXR-3/4	4-11-16" SQUARE TO 4" ROUND, PERFECT FIT	3/4"	2-3/4"	25
72EXR-1		1"	2-3/4"	25
72EXR-1-1/4		1-1/4"	2-3/4"	25
72EXR-1-1/2		1-1/2"	2-3/4"	25

4-11/16" SQUARE EXPOSED WORK RAISED 1/2" COVERS

72C42	72C44	72C45	72C50	72C37	72C40	MASTER QTY.	
72C49	72C48	72C41	72051	72C32		1	
			81	2000			
72C38	72C39	72C35	72C36	72C47			
	88				CERTIFICA	nized steel TIONS ULus Listed	
72C29) US D		stand • Devic APPLICATI • 4-11, work squar devic indus STANDARD	ned corner design all lard box cover screw ce mounting hardwar ONS /16" square, 1/2 in r covers are used to c re junction box or to e(s) in a surface mou strial setting D MATERIAL	s e inc aisec lose attac

FFATURES

- use of
- ncluded
- ed exposed e a 4-11/16" ich a

PART #	DEVICE OPENING(S)	CUBIC INCHES (CM ³)	MASTER QTY.
72C29	BLANK	10.3 (168.7)	25
72C38	(1) DUPLEX	10.3 (168.7)	25
72C39	(2) DUPLEX	10.3 (168.7)	25
72C35	(1) TOGGLE	10.3 (168.7)	25
72C36	(2) TOGGLES	10.3 (168.7)	25
72C47	(1) DECORATOR/GFCI	10.3 (168.7)	25
72C49	(2) DECORATOR/GFCI	10.3 (168.7)	25
72C48	(1) TOGGLE & (1) DECORATOR/GFCI	10.3 (168.7)	25
72C41	(1) TOGGLE & (1) DUPLEX	10.3 (168.7)	25
72C51	(1) DUPLEX & (1) DECORATOR/GFCI	10.3 (168.7)	25
72C32	(1) 1.406" DIAMETER	10.3 (168.7)	25
72C42	(1) 1.594" DIAMETER	10.3 (168.7)	25
72C44	(1) 30-50A 2.141" DIAMETER	10.3 (168.7)	25
72C45	(1) HUBBELL CS-6369, 50A TWIST LOCK	10.3 (168.7)	25
72C50	(1) 50A 2.141" DIAMETER	10.3 (168.7)	25
72C37	(2) 1.406" DIAMETER	10.3 (168.7)	25
72C40	(2) 1.620" DIAMETER	10.3 (168.7)	25
72C52	1.719 DIAMETER	10.3(168.7)	25

4-11/16" SQUARE SWIVEL FIXTURE HANGERS

20° MAX SWING FROM VERTICAL





SC-507511BHF

SC-507511B



PART # DESCRIPTION		CONDUIT SIZE	MASTER QTY.
SC-507511BHF	Hands-Free Wiring OF Fixture	1/2" OR 3/4"	10
SC-507511B	STANDARD TYPE	1/2" OR 3/4"	10

FEATURES

- Keyhole slots allow for fast installation
- SC-507511BHF features hinged door design that allows the installer to mount the cover on box and hang fixtures in one easy step
- Wire termination can be completed with the door open reducing time and labor expenses
- Special application product available in this cover style/depth. Reference catalog section starting on page 11-164 for details: Painted Red

APPLICATIONS

- 4-11/16" square swivel fixture hangers are used to hang industrial lighting fixtures, security cameras, motion detectors, occupancy sensors and other electrical/ electronic devices from overhead ceiling installations
- Perfect for industrial applications where the pipe stem or fixture might be subjected to motion or vibration

STANDARD MATERIAL

- Galvanized steel
- CERTIFICATIONS
 - UL, cULus Listed

4-11/16" SQUARE TO 4" SQUARE COVER ADAPTERS





72CP

72C4S-3/4



PART #	PART # DESCRIPTION ACT		MASTER QTY.
72CP	ADAPTS 4-11/16" SQ. BOX TO	FLAT	50
72C4S-1/2	ACCEPT ALL 4" SQ. DEVICE	.56"	25
72C4S-3/4	RINGS OR COVERS	.81"	25
72CP-SS	4-11/16" TO 4" ADAPTER PLATE, 316 STAINLESS STEEL	FLAT	25

FEATURES

- 8-32 mounting tabs
- Angled slots on the covers compensate for up to 12° of box misalignment on upright framing members

APPLICATIONS

- 4-11/16" to 4" square adapter covers convert 4-11/16" square boxes so they will accept 4" square covers
- Raised rings allow for additional wire capacity

STANDARD MATERIAL


Galvanized steel or 316 stainless steel

CERTIFICATIONS

• Only 72CP UL, cULus Listed

5" SQUARE BOXES

2-7/8" DEEP - WELDED WITH CONDUIT KNOCKOUTS



PART #	DESCRIPTION	KNOCI	KOUTS	CUBIC INCHES MASTER	MASTER
FANT#	DESCRIPTION	SIDE CONDUIT	BOTTOM CONDUIT	(CM ³)	QTY.
5SQBLNK*	BLANK, FLAT BOTTOM	67.0 (1097.9)		67.0 (1097.9)	10
5SQ5075	FLAT BOTTOM, CONCENTRIC KO'S	67.0 (1097.9)	(12) 1/2" – 3/4"	67.0 (1097.9)	10
5SQ50100	FLAT BOTTOM	67.0 (1097.9)	(4) 1/2" & (8) 1"	67.0 (1097.9)	10
5SQ5075100	FLAT BOTTOM, CONCENTRIC KO'S	67.0 (1097.9)	(4) 1/2" – 3/4", (4) 1/2", (4) 1"	67.0 (1097.9)	10
5SQ100125	FLAT BOTTOM	67.0 (1097.9)	(4) 1" & (4) 1–1/4"	67.0 (1097.9)	10
5SQ50750W	OLD WORK WITH EARS & CLIPS	67.0 (1097.9)	(2) 1/2"& 10 1/2" – 3/4"	67.0 (1097.9)	10

*Not UL Listed

BOXES AND COVERS

5" SQUARE EXTENSION RING 2-7/8" DEEP - WELDED WITH CONDUIT KNOCKOUTS





FEATURES


 Combination knockouts allow for greater wiring flexibility

APPLICATIONS

- 5" square extension rings are added to junction boxes to increase wiring capacity and provide access for additional conduit runs and electrical wire
- Extension rings prevent the need to remove old conduit boxes and wiring from circuits when additional capacity is needed

STANDARD MATERIAL

5" SQUARE FLAT COVERS



PART #	DESCRIPTION	MASTER QTY.
5BC	BLANK	25

FEATURES

· Mounting slots for easy installation


APPLICATIONS

 5" square blank flat covers are used to en close a 5" square box wiring and provide a means for access when future conduit runs are required

STANDARD MATERIAL

- Galvanized steel
- **CERTIFICATIONS**
 - UL, cULus Listed

5" SQUARE TO 4" SQUARE COVER ADAPTERS



PART #	DESCRIPTION	ACTUAL 4" RAISED	CUBIC INCHES (CM ³)	MASTER QTY.
5CP	ADAPTS 5" SQ. BOX TO ACCEPT ALL 4" SQ. DEVICE RINGS OR COVERS	FLAT		25

FEATURES

- 8-32 mounting tabs
- · Angled slots on the covers compensate for up to 12° of box misalignment on upright framing members

APPLICATIONS

• 5" to 4" square adapter covers convert 5" square boxes so they will accept 4" square covers

STANDARD MATERIAL

· Galvanized steel

CERTIFICATIONS

• UL, cULus Listed

5" SQUARE SINGLE DEVICE RINGS





5158

51200

FEATURES

 Angled slots on the covers compensate for up to 12° of box misalignment on upright framing members

APPLICATIONS

 5" square single device rings are used with 5" square boxes to mount switches, receptacles and devices

STANDARD MATERIAL

Galvanized steel

CERTIFICATIONS

• Uses UL, cULus Listed components

PART #	DESCRIPTION	RAISED	CUBIC INCHES (CM ³)	MASTER QTY.
5158		5/8"	4.5 (73.7)	25
5175		3/4"	5.5 (90.1)	25
51100	FOR DRYWALL FINISH	1"	7.5 (122.9)	25
51125		1-1/4"	8.5 (139.3)	25
51150		1-1/2"	11.3 (185.2)	25
51200		2"	14.5 (237.6)	25

ADJUSTABLE



51AMR-158

PART #	DESCRIPTION	depth Adjustment	MASTER QTY.
51AMR-158	5" SQUARE,	5/8" TO 1-1/4"	25
51AMR-1	SINGLE DEVICE ADJUSTABLE	3/4" T0 1-1/2"	25

FEATURES

- Adjustable device rings allow a perfect flush installation to finished surfaces, ensuring that devices are securely fastened and well grounded to rings
- Telescoping one gang inner ring adjusts to finished wall surface for a perfect fit every time
- Great for prefabricated assemblies

APPLICATIONS

- 5" square adjustable single device rings are used with 5" square boxes to mount switches, receptacles and devices
- Adjustable device rings are used in ceilings, walls and floors when finished surface depth is unknown

STANDARD MATERIAL

5" SQUARE DOUBLE GANG DEVICE RINGS



FEATURES

 Angled slots on the covers compensate for up to 12° of box misalignment on upright framing members

APPLICATIONS

• 5" square single device rings are used with 5" square boxes to mount switches, receptacles and devices

STANDARD MATERIAL

Galvanized steel

PART #	DESCRIPTION	RAISED	CUBIC INCHES (CM ³)	MASTER QTY.
5258		5/8"	7.3 (119.6)	50
5275		3/4"	8.8 (144.2)	50
52100		1"	12.0 (196.6)	25
52125	FOR DRYWALL FINISH	1-1/4"	15.0 (245.8)	25
52150		1-1/2"	15.5 (253.9)	25
52200		2"	20.5 (335.9)	25

ADJUSTABLE



52AMR-2

PART #	DESCRIPTION	depth Adjustment	MASTER QTY.
52AMR-2	5" SQUARE, TWO DEVICE ADJUSTABLE	3/4" TO 1-1/2"	25

FEATURES

- Adjustable device rings allow a perfect flush installation to finished surfaces, ensuring that devices are securely fastened and well grounded to rings
- Telescoping one gang inner ring adjusts to finished wall surface for a perfect fit every time
- Great for prefabricated assemblies
- **APPLICATIONS**
 - 5" square adjustable single device rings are used with 5" square boxes to mount switches, receptacles and devices
 - Adjustable device rings are used in ceilings, walls and floors when finished surface depth is unknown

5" SQUARE BOXES 3" DEEP, WITH HINGED PLATE ASSEMBLIES



5PF5075

PART #



HP-0000



DESCRIPTION

5" SQ. BOX WITH 4" SQ. HINGED

DEVICE RING MOUNTING PLATE 5" SQ. BOX WITH HINGED PLATE AND

4" BLANK COVER

KNOCKOUTS

BOTTOM CONDUIT

(2) 3/4" & (3) 1/2"

(2) 3/4" & (3) 1/2"

SIDE CONDUIT

(12) 1/2" - 3/4"

(12) 1/2" - 3/4"

FEATURES

- 5" square hinged assemblies allows easy wiring access to large capacity box
- 5PF5075 assembly allows any 4" square device cover to mounted to a 5" square box
- HP-0000 includes flat cover so assembly can be used in a large capacity junction box

APPLICATIONS

- 5" square boxes are used to distribute power to a number of electrical devices where multiple conductor runs are split into two or more directions
- Large cu. in. capacity provides additional space for conductors or devices
- Perfect solution for sensitive bend radius data cable
- Unbracketed assemblies are used in surface mount applications

STANDARD MATERIAL

Galvanized steel

CUBIC INCHES

(CM³)

67.0 (1097.9)

67.0 (1097.9)

- CERTIFICATIONS
 - HP-0000 made from UL Listed components

MASTER

QTY.

10

25

	5PF5075
	HP-0000
S	
Ξ.	
S	
5	
X	

5" SQUARE BOXES

3" DEEP WITH BRACKETS AND HINGED PLATE ASSEMBLIES



5PF5075AB

FEATURES

- 5" square hinged assemblies allows easy wiring access to large capacity box
- 5PF5075AB assembly allows any 4" square device cover to mounted to a 5" square box
- AB style bracket allows box to be positioned on either side of metal or wood stud

APPLICATIONS

- 5" square boxes are used to distribute power to a number of electrical devices where multiple conductor runs are split into two or more directions
- Large cu. in. capacity provides additional space for conductors or devices
- Perfect solution for sensitive bend radius data cable
- STANDARD MATERIAL
- Galvanized steel

CERTIFICATIONS

• From UL Listed components

		BUILT-I		KNOCI	KOUTS	CUBIC INCHES	MASTER
PART #	DESCRIPTION	TYPE	STANDOFF SUPPORT	SIDE CONDUIT	BOTTOM CONDUIT	(CM ³)	QTY.
5PF5075AB	HINGED DEVICE RING MOUNTING PLATE WITH RAISED SINGLE DEVICE RING	AB	3-1/2"	(12) 1/2" – 3/4"	(2) 3/4" & (3) 1/2"	67.0 (1097.9)	4

6^{III} SQUARE BOXES 1-1/2" DEEP - WELDED WITH CONDUIT KNOCKOUTS



6150-BLNK



6150-S



FEATURES

- Combination knockouts allow for greater wiring flexibility
- Large design ensures there are no sharp bends that may damage the cables inner conductors ensuring the inner conductor remains intact and capable of fast signal transmission (reference cable manufacturers to comply with the minimum bend radius of cable manufactures)

APPLICATIONS

- 6" square junction boxes provide extra wire capacity allowing electric and data wires and cables to be properly routed and housed
- The large cubic capcity supports CAT 5E, CAT 6, augmented CAT 6, CAT 7, augmented CAT 7, and fiber optic cables

STANDARD MATERIAL

Galvanized steel

CERTIFICATIONS

UL Listed

PART #	DESCRIPTION	KNOCK	CUBIC INCHES	MASTER	
PART # DESCRIPTION	DESCRIPTION	SIDE CONDUIT	BOTTOM CONDUIT	(CM ³)	QTY.
6150-BLNK*	BLANK, FLAT BOTTOM			50.0 (819.4)	10
6150-S	Concentric Ko's, Raised Ground	(6) 1/2" & (6) 1/2" - 3/4"	(2) 1/2" & (2) 3/4"	50.0 (819.4)	10
6150-3/4	RAISED GROUND	(12) 3/4"	(2) 1/2" & (2) 3/4"	50.0 (819.4)	10

6" SQUARE BOXES

2-1/2" DEEP - WELDED WITH CONDUIT KNOCKOUTS





6250-S

6250-3/4

6250-1-1/4

6250-1

FEATURES

- Combination knockouts allow for greater wiring flexibility
- Large design ensures there are no sharp bends that may damage the cables inner conductors ensuring the inner conductor remains intact and capable of fast signal transmission (reference cable manufacturers to comply with the minimum bend radius of cable)

APPLICATIONS

- 6" square junction boxes provide extra wire capacity allowing electric and data wires and cables to be properly routed and housed
- The large cubic capacity supports CAT 5E, CAT 6, augmented CAT 6, CAT 7,

augmented CAT 7, and fiber optic cables

- Galvanized steel
- CERTIFICATIONS
 - UL Listed

DADT #	DECODIDITION	KNOCK	CUBIC INCHES	MASTER	
PART #	DESCRIPTION	SIDE CONDUIT	BOTTOM CONDUIT	(CM ³)	QTY.
6250-BLNK*	BLANK, FLAT BOTTOM			84.0 (1376.6)	10
6250-S	CONCENTRIC KO'S, FLAT BOTTOM	(6) 1/2" & (6) 1/2" – 3/4"	(2) 1/2" & (2) 3/4"	84.0 (1376.6)	10
6250-3/4	RAISED GROUND	(12) 3/4"	(2) 1/2" & (2) 3/4"	84.0 (1376.6)	10
6250-1	RAISED GROUND	(12) 1"	(2) 1/2" & (2) 3/4"	84.0 (1376.6)	10
6250-1-1/4	RAISED GROUND	(8) 1-1/4"	(2) 1/2" & (2) 3/4"	84.0 (1376.6)	10

6" SQUARE BOXES

3-1/2" DEEP - WELDED WITH CONDUIT KNOCKOUTS





635	0-S

6350-3/4

6350-1

6350-1-1/2

FEATURES

- · Combination knockouts allow for greater wiring flexibility
- Large design ensures there are no sharp bends that may damage the cables inner conductors ensuring the inner conductor remains intact and capable of fast signal transmission (reference cable manufacturers to comply with the minimum bend radius of cable)

APPLICATIONS

- 6" square junction boxes provide extra wire capacity allowing electric and data wires and cables to be properly routed and housed
- The large cubic capcity supports CAT 5E, CAT 6, augmented CAT 6, CAT 7, augmented CAT 7, and fiber optic cables

STANDARD MATERIAL

• Galvanized steel

CERTIFICATIONS • UL Listed

DADT #	PART # DESCRIPTION		OUTS	CUBIC INCHES	MASTER
FANI#	DESCRIPTION	SIDE CONDUIT	BOTTOM CONDUIT	(CM ³)	QTY.
6350-BLNK*	BLANK, FLAT BOTTOM			118.0 (1933.4)	10
6350-S	CONCENTRIC KO'S, RAISED GROUND	(6) 1/2", (6) 1/2" – 3/4"	(2) 1/2" & (2) 3/4"	118.0 (1933.4)	10
6350-3/4	RAISED GROUND	(12) 3/4"	(2) 1/2" & (2) 3/4"	118.0 (1933.4)	10
6350-1	RAISED GROUND	(12) 1"	(2) 1/2" & (2) 3/4"	118.0 (1933.4)	10
6350-1-1/4	RAISED GROUND	(8) 1-1/4"	(2) 1/2" & (2) 3/4"	118.0 (1933.4)	10
6350-1-1/2	RAISED GROUND	(8) 1-1/2"	(2) 1/2" & (2) 3/4"	118.0 (1933.4)	10

6350-1-1/4

6" SQUARE EXTENSION RINGS 1-1/2", 2-1/2", 3-1/2" DEEP - WELDED WITH CONDUIT KNOCKOUTS







6250-EXT





6350-EXT

FEATURES

· Combination knockouts allow for greater wiring flexibility

APPLICATIONS

- 6" square extension rings are added to junction boxes to increase wiring capacity and provide access for additional conduit runs and electrical wire
- Extension rings prevent the need to remove old conduit boxes and wiring from circuits when additional capacity is needed

STANDARD MATERIAL

Galvanized steel


CERTIFICATIONS

UL Listed

PART #	DESCRIPTION	RING DEPTH	KNOCKOUTS Side conduit	CUBIC INCHES (CM3)	MASTER QTY.
6150-EXT*	STANDARD EXTENSION RING, CONCENTRIC KO'S	1-1/2"	(6) 1/2" & (6) 1/2" – 3/4"	50.0 (819.4)	10
6250-EXT	STANDARD EXTENSION RING, CONCENTRIC KO'S	2-1/2"	(6) 1/2" & (6) 1/2" – 3/4"	84.0 (1376.6)	10
6350-EXT	STANDARD EXTENSION RING, CONCENTRIC KO'S	3-1/2"	(6) 1/2"& (6) 1/2" – 3/4"	118.0 (1933.4)	10

*Not UL Listed

6" SQUARE FLAT COVERS



PART #	DESCRIPTION	MASTER QTY.
6BC	BLANK	25

FEATURES

· Slotted mounting holes for easy installation **APPLICATIONS**

• 6" square blank flat covers are used to enclose a 6" square box wiring and provide a means for access when future conduit runs are required

STANDARD MATERIAL

Galvanized steel

CERTIFICATIONS

• UL, cULus Listed

6" SQUARE TO 4" SQUARE COVER ADAPTERS







PART #	DESCRIPTION	ACTUAL 4" RAISED DIMENSION	CUBIC INCHES (CM ³)	MASTER QTY.
6CP	Adapts 6" Sq. Box To Accept All 4" Sq. Device Rings or Covers	FLAT		25

FEATURES

- 8-32 mounting tabs
- · Angled slots on the covers compensate for up to 12° of box misalignment on upright framing members

APPLICATIONS

- 6" to 4" square adapter covers convert 6" square boxes so they will accept
- 4" square covers

STANDARD MATERIAL

Galvanized steel

CERTIFICATIONS

• UL, cULus Listed

6" SQUARE SINGLE DEVICE RINGS



61-1/2



FEATURES

• Angled slots on the covers compensate for up to 12° of box misalignment on upright framing members

APPLICATIONS

• 6" square single device rings are used with 6" square boxes to mount switches, receptacles and devices

STANDARD MATERIAL

Galvanized steel

CERTIFICATIONS

• UL, cULus Listed

PART #	DESCRIPTION	RAISED	CUBIC INCHES (CM ³)	MASTER QTY.
61-1/2	FOR DRYWALL	1/2"	4.0 (65.6)	25
61-5/8	FOR DRYWALL	5/8"	5.0 (81.9)	25
61-3/4	FOR DRYWALL	3/4"	6.0 (98.4)	25
61-1	FOR DRYWALL	1"	8.0 (131.1)	25
61-1-1/4	FOR DRYWALL	1-1/4"	10.0 (163.9)	25
61-1-1/2	FOR DRYWALL	1-1/2"	12.0 (196.7)	25
61-2	FOR DRYWALL	2"	16.0 (126.1)	25

6" SQUARE SINGLE DEVICE RINGS

ADJUSTABLE



61AMR-158

PART #	DESCRIPTION	depth Adjustment	MASTER QTY.
61AMR-158	6" SQUARE, SINGLE DEVICE	DEPTH 5/8" TO 1-1/4"	10
61AMR-1	6" SQUARE, SINGLE DEVICE	DEPTH 3/4" TO 1-1/2"	10

FEATURES

- Adjustable device rings allow a perfect flush installation to finished surfaces, ensuring that devices are securely fastened and well grounded to rings
- Telescoping one gang inner ring adjusts to finished wall surface for a perfect fit every time
- Great for prefabricated assemblies

APPLICATIONS

- 6" square adjustable single device rings are used with 6" square boxes to mount switches, receptacles and devices
- Adjustable device rings are used in ceilings, walls and floors when finished surface depth is unknown

STANDARD MATERIAL

Galvanized steel

6" SQUARE TWO GANG DEVICE RINGS



62-1/2













62-1-1/4





62-2

PART #	DESCRIPTION	RAISED	CUBIC INCHES (CM ³)	MASTER QTY.
62-1/2	FOR DRYWALL	1/2"	6.0 (98.4)	25
62-5/8	FOR DRYWALL	5/8"	7.3 (119.7)	25
62-3/4	FOR DRYWALL	3/4"	8.8 (144.3)	25
62-1	FOR DRYWALL	1"	11.7 (191.8)	25
62-1-1/4	FOR DRYWALL	1-1/4"	15.0 (245.9)	25
62-1-1/2	FOR DRYWALL	1-1/2"	15.5 (253.9)	25
62-2	FOR DRYWALL	2"	20.5 (335.9)	25

62-1

FEATURES

• Angled slots on the covers compensate for up to 12° of box misalignment on upright framing members

APPLICATIONS

- 6" square two device rings are used with 6" square boxes to mount switches, receptacles and devices
- STANDARD MATERIAL

Galvanized steel

CERTIFICATIONS

UL, cULus Listed

6" SQUARE TWO GANG AND THREE GANG DEVICE RINGS







62AMR-2

63AMR-3

PART #	DESCRIPTION	DEPTH Adjustment	MASTER QTY.
62AMR-2	2 DEVICE, ADJUSTABLE RING	3/4" T0 1-1/2"	10
63AMR-3	3 DEVICE, ADJUSTABLE RING	3/4" T0 1-1/2"	10

FEATURES

- Adjustable device rings allow a perfect flush installation to finished surfaces, ensuring that devices are securely fastened and well grounded to rings
- Telescoping two and three gang inner ring adjusts to finished wall surface for a perfect fit every time
- Great for prefabricated assemblies

APPLICATIONS

- 6" square adjustable two and three device rings are used with 6" square boxes to mount switches, receptacles and devices
- Adjustable device rings are used in ceilings, walls and floors when finished surface

STANDARD MATERIAL

Galvanized steel

LOW VOLTAGE RINGS FOR HOLLOW DRYWALL





WBF-1

WBF-2



WBF-4

FEATURES

- For 3/8" through 1-1/2" drywall
- Unique design allows brackets to be mounted vertically or horizontally
- Includes mounting screws

APPLICATIONS

 Old-work device mounting rings are used to add a low voltage device in drywall, tile or plaster wall opening

STANDARD MATERIAL

PART #	DESCRIPTION	FOR DRYWALL THICKNESS	MASTER QTY.
WBF-1	SINGLE DEVICE	3/8" TO 1-1/2"	100
WBF-2	TWO DEVICES	3/8" TO 1-1/2"	50
WBF-4	4" SQUARE	3/8" TO 1-1/2"	50

STUD-MOUNT LOW VOLTAGE RINGS FOR HOLLOW DRYWALL, NEW CONSTRUCTION, STANDARD DUTY





SLR-1-EV

SLR-2-EV

FEATURES

- For 3/8" thru 1-1/2" drywall
- Unique design allows brackets to be mounted vertically or horizontally against wood or steel stud
- Side-stud tab adds rigidity to bracket
- .035" thick galvanized steel

APPLICATIONS

 New construction, stud mounted device rings are used to add a low voltage device in drywall

STANDARD MATERIAL

Galvanized steel

PART #	DESCRIPTION	NUMBER OF DEVICES	FOR DRYWALL THICKNESS	MASTER QTY.
SLR-1-EV	VERTICAL OR HORIZONTAL MOUNT	SINGLE	1/2" OR 5/8"	50
SLR-2-EV	VERTICAL OR HORIZONTAL MOUNT	TWO	1/2" OR 5/8"	50

STUD-MOUNT LOW VOLTAGE RINGS FOR HOLLOW DRYWALL, NEW CONSTRUCTION, HEAVY DUTY



SLR-150



SLR-250

FEATURES

- For 3/8" through 1-1/2" drywall
- Unique design allows brackets to be mounted vertically or horizontally against wood or steel stud
- Side-stud tab adds rigidity to bracket
- .0625" thick galvanized steel

APPLICATIONS

 New construction, stud mounted device rings are used to add a low voltage device or power (with addition of box) in drywall

STANDARD MATERIAL

PART #	DESCRIPTION	NUMBER OF DEVICES	FOR DRYWALL THICKNESS	MASTER QTY.
SLR-150		SINGLE	1/2"	50
SLR-158	VERT OR HORZ MOUNT, 4" SQUARE BOX MOUNT OPTION	SINGLE	5/8"	25
SLR-175		SINGLE	3/4"	25
SLR-250		TWO	1/2"	50
SLR-258	VERT OR HORZ MOUNT, 4" Square Box Mount Option	TWO	5/8"	25
SLR-275		TWO	3/4"	25

ROMEX[®] BRAND SMARTBOX™ LOW VOLTAGE BOX-PVC





MSBLV1G

MSBLV2G

RoHS

PART #	DESCRIPTION	CUBIC INCHES (CM ³)	MASTER QTY.
MSBLV1G	1 GANG	10.75 (176.16)	16
MSBLV2G	2 GANG	20.84 (341.51)	50

FEATURES

- Leveling tab for easy alignment to adjacent box
- · Heavy 42 lbs. mounting screws included
- Horizontal or vertical mount
- #6-32 threaded device mounting holes

APPLICATIONS

Use to run low voltage cable to where TV and computer locations are suited

STANDARD MATERIAL

• PVC

CERTIFICATIONS

RoHS Compliant

STUD-MOUNT LOW VOLTAGE RINGS FOR HOLLOW DRYWALL, NEW CONSTRUCTION, ADJUSTABLE DEPTH



AMR-1-LV



AMR-2-LV

FEATURES

 Stud face mounting bracket can be quickly and easily screwed directly to wood or metal framing in new construction applications

APPLICATIONS

 Telescoping adjustable depth one gang low voltage device rings allow the installer to adjust the device to the perfect finished wall surface providing a secure connection point for low voltage jacks and other data connections

PART #	DESCRIPTION	NUMBER OF DEVICES	FOR DRYWALL THICKNESS	MASTER QTY.
AMR-1-LV	VERT MOUNT	SINGLE	5/8" TO 1-1/4"	10
AMR-2-LV	VERT MOUNT	TWO	5/8" TO 1-1/4"	10

MEDIA WALL PLATES, SNORKEL OPENING

NONMETALLIC, WHITE



LVP1NP

FEATURES

• Vertical or horizontal mounting styles available APPLICATIONS

• One, two and three gang low-voltage plates are manufactured with an open-nose in cable splash to conceal multiple AV cables behind your flat panel TV or other media platform

STANDARD MATERIAL

Plastic









LVP1DH

LVP1SH

LVP2NP

LVP3NP

PART #	DESCRIPTION	VERTICAL OR HORIZONTAL	NUMBER OF DEVICES	PLATE SIZE	MASTER QTY.
LVP1NP	SNORKEL PLATE WITH SCREWS	VERTICAL	SINGLE	4-5/8" x 2-3/4"	25
LVP1DH	SNORKEL PLATE WITH OLD WORK CLIPS	HORIZONTAL	SINGLE	4-7/8" x 3-1/4"	25
LVP1SH	SNORKEL PLATE WITH OLD WORK CLIPS (FOR 3/4" TO 1" DEPTH)	HORIZONTAL	SINGLE	4-7/8" x 3-1/4"	25
LVP2NP	SNORKEL PLATE WITH SCREWS	HORIZONTAL	TWO	4-1/2"x 4-1/2"	10
LVP3NP	SNORKEL PLATE WITH SCREWS	HORIZONTAL	THREE	4-1/2" x 6-3/8"	10

MEDIA WALL PLATES, GROMMET OPENING

WITH WINGS, NONMETALLIC, WHITE



FEATURES

 Mounting wings are molded into cable plate and fasten tightly against the back of any drywall and require no additional parts or screws

APPLICATIONS

- One and two gang cable plates come with a flexible opening to allow low voltage cables through a wall while keeping the opening in the wall covered
- They are perfect for eliminating connections at the wall and can hold up to six cables

STANDARD MATERIAL

Plastic

PART #	DESCRIPTION	VERTICAL OR HORIZONTAL	NUMBER OF DEVICES	PLATE SIZE	MASTER QTY.
LVP1	GROMMETED OPENING, WITH OLD WORK WINGS	VERTICAL	SINGLE	4-1/2" x 2-3/4"	25
LVP2	GROMMETED OPENING, WITH OLD WORK WINGS	VERTICAL	TWO	4-1/2" x 5"	10

MEDIA WALL PLATES, SNORKEL OPENING WITH RECEPTACLE COMBO, NONMETALLIC WHITE



DPBNP



DPBOSDUP



DPBOSGF

FEATURES

- The oversized box includes a 15 Amp receptacle or GFCI that is recessed back in the box so power cords do not interfere with wall mounting the TV
- Use the snap in clips to secure the box to the opening
- Finished trim on the box makes for a clean wall install

APPLICATIONS

- Oversized cut-in recessed media boxes are used on existing hollow walls when you need both GFCI protected power and low voltage cables pulled to one location
- Various low voltage cables to be pulled for any media play
- STANDARD MATERIAL

Plastic

PART #	DESCRIPTION	CONFIGURATION	PLATE SIZE	MASTER QTY.
DPBNP	SNORKEL OPENING WITH SCREWS & 1, 15 AMP RECEP	FLAT & RECESSED	4-1/2" x 5.0"	20
DPBOSDUP	SNORKEL OPENING WITH SCREWS & 2, 15 AMP RECEP'S	ANGLE & RECESSED	7-5/8" x 8-1/8"	20
DPBOSGFI	SNORKEL OPENING WTIH SCREWS & 2, 15 AMP GFCI RECEP'S	ANGLE & RECESSED	7-5/8" x 8-1/8"	20

2-GANG POWER/DATA WALL BOXES

FEATURES

- Steel box partition included
- Rubber grommets on sharp knockout edges
- insures low voltage wires will not get damaged
 - Two-device box for one power outlet and one low voltage device
 - Perfect for power and low voltage combo box needed behind computers, flat screen televisions and other electronic appliances
 - Includes plastic partition
 - "OW" suffix for old work applications
 - "F" suffix bracketed box for new construction

STANDARD MATERIAL

Galvanized steel



DPB-20W



DPB-2

PART #	DESCRIPTION	KNOCK	KNOCKOUTS		MASTER	
FANI#	DESCRIPTION	SIDE CONDUIT	BOTTOM CONDUIT	(CM ³)	QTY.	
DPB-2	BOX NO BRACKET, STEEL PARTITION, KO GROMMETS ON DATA SIDE	(2) 1/2" – 3/4"	(6) 1/2" – 3/4"	31.8 (521.1)	25	
DPB-20W	OLD WORK WITH EARS & CLIPS, KO GROMMETS ON DATA SIDE	(2) 1/2" – 3/4"	(6) 1/2" – 3/4"	31.8 (521.1)	25	
DPB-2F	"F" BRACKET, STEEL PARTITION, KO GROMMETS ON DATA SIDE	(2) 1/2" – 3/4"	(6) 1/2" – 3/4"	31.8 (521.1)	25	

LOW VOLTAGE ENCLOSURE, HINGED COVER, TAN POWDER COATED STEEL



FEATURES

- (1) 1/2" conduit knockout centered on each side of enclosure
- Mounting holes on back of enclosure
- Tan powder-coat finish
- D-style lock punch outs

APPLICATIONS

 Welded, steel low-voltage termination enclosure with hinged cover

• Steel

PART #	DESCRIPTION	KNOCKOUTS SIDE CONDUIT	MASTER QTY.
BW98	ENCLOSURE DIM. 8" H x 7" W x 3-1/2" D	(4) 1/2"	1

3-1/2" ROUND PAN BOX 1/2" DEEP - DRAWN WITH CONDUIT KNOCKOUTS FIXTURE EARS 2-3/4" ON CENTER





46111

46111-R





46111-0W

FEATURES • Use to add sconce lights, cameras, alarms, etc. to any wall

APPLICATIONS

- 3-1/2" round pans are used to mount ceiling, and wall lighting fixtures when a shallow depth box is required
- 46111-OW old work design allows light fixtures to be mounted in a wall or ceiling fixtures in applications in front of plumbing pipes, HVAC ducts or PVC pipe

STANDARD MATERIAL

- Galvanized steel
- CERTIFICATIONS
- UL Listed

		KNOCK	CUBIC	MASTER	
PART #	DESCRIPTION	SIDE CONDUIT	BOTTOM CONDUIT	INCHES (CM ³)	QTY.
46111	FLAT BOTTOM		(3) 1/2" & (4) PRIOUTS	3.8 (62.3)	50
46111-R	KO AND NMSC CLAMPS		(1) 1/2" & (4) PRIOUTS	3.8 (62.3)	50
46111-0W	OLD WORK CLAMP/FLANGE AND PIGTAIL		(2) 1/2"	3.8 (62.3)	50

3–1/2" ROUND PAN BOX EXTENSION RING 1/2" DEEP, FIXTURE EARS 2-3/4" ON CENTER



47111



PART #	DESCRIPTION	CUBIC INCHES (CM ³)	MASTER QTY.
47111	EXTENSION RING, EASY-ON DESIGN	3.8 (62.3)	10

FEATURES

 Slotted pan box mounting tabs for easy installation

APPLICATIONS

- Pan extension rings are used to mount ceiling and wall lighting fixtures and to provide additional wire capacity when needed on existing pan boxes
- Pan box extension rings prevent the need to replace old pan boxes and wiring from circuits when additional wiring is needed

- CERTIFICATIONS
 - UL Listed

4" ROUND PAN BOX

1/4" DEEP - DRAWN WITH CONDUIT KNOCKOUTS, EXTRA SHALLOW FIXTURE EARS 3-1/2" ON CENTER





FEATURES

Combo head fixture mounting screws

APPLICATIONS

- 4" round super shallow, pan box is used to run power where old 1/4" or 3/8" drywall/ plaster overlay is installed
- Typically used in surface mount applications

STANDARD MATERIAL

Galvanized steel

- CERTIFICATIONS
 - UL Listed

DADT //		KNOCK	CUBIC	MASTER	
PART #	DESCRIPTION	SIDE CONDUIT BOTTOM CONDUIT	INCHES (CM ³)	QTY.	
56113	FLAT BOTTOM, DRYWALL OVERLAY EXISTING SURFACE		(5) 1/2"	3.8 (62.3)	50

1/2" DEEP - DRAWN WITH CONDUIT KNOCKOUTS FIXTURE EARS 3-1/2" ON CENTER



56111



56111-R





546111-0W

FEATURES

• Use to add sconce lights, cameras, alarms, etc. to any wall

APPLICATIONS

- 4" round pans are used to mount ceiling, and wall lighting fixtures when a shallow depth box is required
- 56111-OW old work design allows light fixtures to be mounted in a wall or ceiling fixtures in applications in front of plumbing pipes, HVAC ducts or PVC pipe

STANDARD MATERIAL

Galvanized steel

CERTIFICATIONS

UL Listed

	D1 D7 //		KNOCKOUTS		KNOCKOUTS		CUBIC	MASTER	
PART #		DESCRIPTION	SIDE CONDUIT	BOTTOM CONDUIT	INCHES (CM ³)	QTY.			
	56111	FLAT BOTTOM		(5) 1/2"	5.5 (90.2)	50			
	56111-R	KO'S AND NMSC CLAMPS		(3) 1/2", (4) NM	5.5 (90.2)	50			
	56111-0W	OLD WORK CLAMP/FLANGE AND PIGTAIL		(2) 1/2"	5.5 (90.2)	50			

4" ROUND PAN BOX EXTENSION RING

1/2" DEEP, FIXTURE EARS 3-1/2" ON CENTER



57111

PART #	DESCRIPTION	CUBIC INCHES (CM ³)	MASTER QTY.
57111	EXTENSION RING EASY-ON DESIGN	6.0 (98.3)	50

4" ROUND PAN BOX FLAT COVERS



 Slotted pan box mounting tabs for easy installation

APPLICATIONS

- Pan extension rings are used to mount ceiling and wall lighting fixtures and to provide additional wire capacity when needed on existing pan boxes
- Pan box extension rings prevent the need to replace old pan boxes and wiring from circuits when additional wiring is needed

STANDARD MATERIAL

- Galvanized steel
- CERTIFICATIONS
 - UL Listed

FEATURES • Keyhole mounting holes for easy installation

APPLICATIONS

 4" round flat covers are used to close off a 4" round pan as a junction box, add a wiring device, or to mount a light fixture

STANDARD MATERIAL

Galvanized steel

CERTIFICATIONS

LISTED

LISTED

UL, cULus Listed



54C42



PART #	DESCRIPTION	MASTER QTY.
54C1-R	BLANK, NO KO	50
54C6-R	1/2" CENTER KO	50
54C42	TOGGLE	50
54CBP0	TOGGLE, OIL BURNER, RED	25

4" ROUND PAN BOX, FIXTURE RINGS

FIXTURE EARS 2-3/4" ON CENTER







54C3-2

FEATURES

- Keyhole mounting holes for easy installation
- Special application product available in this cover style/depth. Reference catalog section starting on page 11-164 for details: Painted Red

APPLICATIONS

 4" round raised fixture rings are used to mount a light fixture in a ceiling or on wall

STANDARD MATERIAL

Galvanized steel

CERTIFICATIONS

• UL, cULus Listed

54C3-F

54C3-5/8



PART #	DESCRIPTION	RAISED	CUBIC INCHES (CM ³)	MASTER QTY.
54C3-F		FLAT		25
54C3		1/2"	3.0 (49.2)	25
54C3-5/8		5/8"	4.8 (78.7)	25
54C3-3/4	FOR DRYWALL	3/4"	5.8 (95.1)	25
54C3-1		1"	7.8 (127.9)	25
54C3-1-1/4		1-1/4"	9.5 (155.7)	25
54C3-1-1/2		1-1/2"	10.0 (163.9)	25
54C3-2		2"	13.5 (221.3)	25

4" ROUND PAN BOX, FIXTURE RINGS ADJUSTABLE, FIXTURE EARS 2-3/4" ON CENTER



AMR-00

FEATURES

- Adjustable fixture ring allows a perfect flush installation to finished surfaces, ensuring that fixture is securely fastened and well grounded to rings
- Telescoping round inner ring adjusts to finished wall surface for a perfect fit every time

APPLICATIONS

- 4" round fixture ring is used with 4" round boxes to mount lighting fixtures
- Adjustable fixture ring is used in ceilings or walls when finished surface depth is unknown
- STANDARD MATERIAL

PART #	DESCRIPTION	DEPTH ADJUSTMENT	MASTER QTY.
AMR-00	4" ROUND, ADJUSTABLE RING	3/4" T0 1-1/2"	25

4" ROUND SWIVEL FIXTURE HANGERS

33R

20° MAX SWING FROM VERTICAL





SC-5075HFR

SC-50R



SC-75R

GSCR-5075



PART #	DESCRIPTION	FITS CONDUIT	MASTER QTY.
SC-5075HFR	HANDS-FREE WIRING OF FIXTURE	1/2" OR 3/4"	25
SC-50R	STANDARD TYPE	1/2" ONLY	25
SC-75R	STANDARD TYPE	3/4" ONLY	25
GSCR-5075	STANDARD TYPE WITH GROUND PIGTAIL	1/2" OR 3/4"	25
MFHR50-75	STANDARD TYPE	1/2" OR 3/4"	10
33R	STANDARD TYPE	1/2" OR 3/4"	25

Painted covers from UL Listed material

FEATURES

- · Keyhole slots allow for fast installation
- SC-5075HFR features hinged door design that allows the installer to mount the cover on box and hang fixtures in one easy step
- Wire termination can be completed with the door open reducing time and labor expenses

APPLICATIONS

- 4" round swivel fixture hangers are used to hang commercial or industrial lighting fixtures, security cameras, motion detectors, occupancy sensors and other electrical/ electronic devices from overhead ceiling installations
- Perfect for commercial or industrial applications where the pipe stem or fixture might be subjected to motion or vibration

STANDARD MATERIAL

Galvanized steel

• UL, cULus Listed

4" OCTAGON BOXES

1-1/2" DEEP - DRAWN WITH CONDUIT KNOCKOUTS FIXTURE EARS 3-1/2" ON CENTER



54151-1/2





54151-0W

54151-S

54151-DE



54151-3/4



6

54151-BLNK

54151-DEOW





54151-BLNKSS

FFATURES				
	C C	: л т	IID	EC
	ГΕ	AI	UN	EO

Combo-head fixture/cover mounting screws

APPLICATIONS

- Octagon boxes are used to install ceiling and wall lighting fixtures, fans, or convenience outlets and devices
- Special application product available in this cover style/depth. Reference catalog section starting on page 11-164 for details: Painted Red

STANDARD MATERIAL

- Galvanized steel or 316 stainless steel
- CERTIFICATIONS
 - UL Listed

PART # DESCRIPTION -		KNO	KNOCKOUTS		
PARI #	DESCRIPTION	SIDE CONDUIT	BOTTOM CONDUIT	INCHES (CM ³)	QTY.
54151-1/2	FLAT BOTTOM	(4) 1/2"	(5) 1/2"	14.0 (229.5)	50
54151-DE	FLAT BOTTOM, 2 ADDITIONAL FIXTURE EARS	(4) 1/2"	(5) 1/2"	14.0 (229.5)	50
54151-0W	OLD WORK WITH EARS & CLIPS		(3) 1/2", (2) 3/4"	14.0 (229.5)	50
54151-DEOW	OLD WORK WITH EARS & CLIPS, 2 ADDITIONAL FIXTURE EARS	(4) 1/2"	(3) 1/2", (2) 3/4"	14.0 (229.5)	50
54151-3/4	FLAT BOTTOM	(4) 3/4"	(3) 1/2", (2) 3/4"	14.0 (229.5)	50
54151-S	FLAT BOTTOM	(2) 1/2", (2) 3/4"	(3) 1/2", (2) 3/4"	14.0 (229.5)	50
54151-BLNK	BLANK, NO KO'S			15.5 (254.0)	50
54151-BLNKSS	BLANK, 306 STAINLESS STEEL			15.5 (254.0)	50
54151-SGS	RAISED GROUND WITH 10/32 GROUND SCREW	(2) 1/2", (2) 3/4"	(2) 1/2", (2) 3/4"	14.0(229.5)	50
54151-ES	RAISED GROUND	(4) 1/2"&3/4" CONC.	(2) 1/2", (2) 1/2"&3/4" CONC.	14.0(229.5)	50

4" OCTAGON BRACKETED BOXES 1-1/2" DEEP - DRAWN WITH CONDUIT KNOCKOUTS

FIXTURE EARS 3-1/2" ON CENTER



LISTEI

54151-J

FEATURES

 Combo-head fixture/cover mounting screws

APPLICATIONS

- Octagon boxes are used to install ceiling and wall lighting fixtures, fans, or convenience outlets and devices
- Galvanized steel

CERTIFICATIONS

UL Listed

PART #	DESCRIPTION	BRACKET	KNOCK	OUTS	CUBIC	MASTER
		TYPE	SIDE CONDUIT	BOTTOM CONDUIT	INCHES (CM ³)	QTY.
54151-F	FLAT, STUD SIDE MOUNT	F	(2) 1/2", (1) 3/4"	(3) 1/2", (2) 3/4"	14.0 (229.5)	25
54151-J	NAIL SPIKE BRACKET	J	(4) 1/2"	(5) 1/2"	14.0 (229.5)	25

4" OCTAGON BOXES 1-1/2" DEEP - DRAWN WITH CLAMPS FIXTURE EARS 3-1/2" ON CENTER



54151-F



54151-R

54151-BX



54151-0WR



54151-0WBX

FEATURES

Combo-head fixture/cover mounting screws

APPLICATIONS

• Octagon boxes are used to install ceiling and wall lighting fixtures, fans, or convenience outlets and devices

```
STANDARD MATERIAL
```

Galvanized steel
 CERTIFICATIONS



PART #	DESCRIPTION	CLAMP TYPE	KNOCKOUTS		CUBIC	MASTER
			SIDE CONDUIT	BOTTOM CONDUIT	INCHES (CM ³	QTY.
54151-R	NMSC CLAMPS	NMSC	(4) NM	(1) 1/2"	14.0 (229.5)	50
54151-0WR	NMSC CLAMPS, OLD WORK WITH EARS & CLIPS	NMSC	(6) 1/2", (4) NM	(1) 1/2"	14.0 (229.5)	25
54151-BX	MC/BX CLAMPS	MC/BX	(2) 1/2", (4) MC/BX	(1) 1/2"	14.0 (229.5)	25
54151-0WBX	MC/BX CLAMPS, OLD WORK WITH EARS & CLIPS	MC/BX	(4) MC/BX	(1) 1/2"	14.0 (229.5)	25

4" OCTAGON BRACKETED BOXES

1-1/2" DEEP - DRAWN WITH CLAMPS FIXTURE EARS 3-1/2" ON CENTER





54151-FR

54151-FBX







54151-JR

54151-JBX

FEATURES

• Combo-head fixture/cover mounting screws

APPLICATIONS

· Octagon boxes are used to install ceiling and wall lighting fixtures, fans, or convenience outlets and devices

STANDARD MATERIAL

- Galvanized steel
- **CERTIFICATIONS**
 - UL Listed

PART #	# DESCRIPTION	CLAMP	BRACKET	KNOCK	COUTS	CUBIC	MASTER
PARI#		TYPE	ТҮРЕ ТҮРЕ	SIDE CONDUIT	BOTTOM CONDUIT	INCHES (CM ³)	QTY.
54151-FR	Flat, stud side mount, NMSC clamps	NMSC	F	(2) 1/2" & (4) NM	(1) 1/2"	14.0 (229.5)	25
54151-JR	NAIL SPIKE BRACKET	NMSC	J	(2) 1/2" & (4) NM	(1) 1/2"	14.0 (229.5)	25
54151-FBX	Flat, stud side mount, MC/BX clamps	MC/BX	F	(2) 1/2" & (4) MC/BX	(1) 1/2"	14.0 (229.5)	25
54151-JBX	NAIL SPIKE BRACKET	MC/BX	J	(2) 1/2" & (4) MC/BX	(1) 1/2"	14.0 (229.5)	25

4" OCTAGON BOXES

2-1/8" DEEP - DRAWN WITH CONDUIT KNOCKOUTS, EARS 3-1/2" O.C



54171-1/2





54171-DE



22.2 54171-0W



54171-3/4



54171-S

54171-BLNK

54171-1/2BB

54171-BLNKSS

DADT #	DECODIDITION	KNOCKO	CUBIC	MASTER	
PART #	DESCRIPTION	SIDE CONDUIT	BOTTOM CONDUIT	INCHES (CM ³)	QTY.
54171-1/2	FLAT BOTTOM	(4) 1/2"	(3) 1/2 & (2) 3/4"	20.0 (327.8)	25
54171-DE	FLAT BOTTOM, 2 ADDITIONAL FIXTURE EARS	(4) 1/2"	(3) 1/2" & (2) 3/4"	20.0 (327.8)	25
54171-0W	OLD WORK WITH EARS & CLIPS	(2) 1/2"	(3) 1/2" & (2) 3/4"	20.0 (327.8)	25
54171-DEOW	OLD WORK WITH EARS & CLIPS, 2 ADDITIONAL FIXTURE EARS	(2) 1/2"	(3) 1/2" & (2) 3/4"	20.0 (327.8)	25
54171-3/4	FLAT BOTTOM	(4) 3/4"	(3) 1/2" & (2) 3/4"	20.0 (327.8)	25
54171-S	CONCENTRIC KO'S, FLAT BOTTOM	(2) 1/2" & (2) 1/2" - 3/4"	(3) 1/2" & (2) 3/4"	20.0 (327.8)	25
54171-BLNK	BLANK, NO KO'S			21.5 (352.3)	25
54171-1/2BB	BLANK BOTTOM	(4) 1/2"		21.5 (352.3)	25
54171-BLNKSS	BLANK, 304 STAINLESS STEEL			21.5 (352.3)	25
54171-SVTSS	PLENUM, 304 STAINLESS STEEL	(2) 1/2" & (2) 3/4"	(3) 1/2" & (2) 3/4"	21.5 (352.3)	25

FEATURES

· Combo-head fixture/cover mounting screws **APPLICATIONS**

• Octagon boxes are used to install ceiling and wall lighting fixtures, fans, or convenience outlets and devices. Special application product available in this cover style

STANDARD MATERIAL

• Galvanized steel or 316 stainless steel

CERTIFICATIONS

• UL Listed

4" OCTAGON BOXES 2-1/8" DEEP - DRAWN WITH CLAMPS, EARS 3-1/2" ON CENTER



54171-R



54171-BX





FEATURES

- Combo-head fixture/cover mounting screws
 APPLICATIONS
 - Octagon boxes are used to install ceiling and wall lighting fixtures, fans, or convenience outlets and devices
 - Special application product available in this cover style

STANDARD MATERIAL

Galvanized steel

CERTIFICATIONS

UL Listed

PART #	DESCRIPTION	CLAMP TYPE	KNOCK	CUBIC	MASTER	
			SIDE CONDUIT	BOTTOM CONDUIT	INCHES (CM ³)	QTY.
54171-R	NMSC CLAMPS	NMSC	(2) 1/2" & (4) NM	(1) 1/2"	20.0 (327.8)	25
54171-0WR	NMSC CLAMPS, OLD Work with Ears & Clips	NMSC	(4) NM	(1) 1/2"	20.0 (327.8)	25
54171-BX	MC/BX CLAMPS	MC/BX	(2) 1/2" & (4) MC/BX	(1) 1/2"	20.0 (327.8)	25
54171-0WBX	MC/BX CLAMPS, OLD Work with Ears & Clips	MC/BX	(4) MC/BX	(1) 1/2"	20.0 (327.8)	25

4" OCTAGON CEILING GRID/T-BAR BOXES 2-1/8" DEEP - DRAWN WITH CLAMPS, EARS 3-1/2" ON CENTER



54171-TBAR

FEATURES

- Multi-depth break-away side tabs allow box to fit snugly on any ceiling T-bar rail
- Tab on back of the box allows tie wires to be secure to ceiling structures
- Combo-head fixture mounting screws

APPLICATIONS

 4" octagon boxes with side T-bar slots are used for low voltage applications such as security cameras and life safety systems in drop ceiling applications

STANDARD MATERIAL

DADT #	DESCRIPTION	KNOCKOU	CUBIC	MASTER	
FANT#	PART # DESCRIPTION	SIDE CONDUIT	BOTTOM CONDUIT	INCHES (CM ³)	QTY.
54171-TBAR	T-BAR CEILING GRID, BACKSIDE Eyelet for wire support	(4) T-BAR SLOTS, NO KO'S	(2) 1/2"	20.0 (327.8)	25

4" OCTAGON BRACKETED BOXES

2-1/8" DEEP - DRAWN WITH CONDUIT KNOCKOUTS EARS 3-1/2" ON CENTER



PART #	DESCRIPTION	BRACKET	KNOC	KOUTS	CUBIC	MASTER
PAKI#	DESCRIPTION	TYPE	SIDE CONDUIT	BOTTOM CONDUIT	INCHES (CM ³)	QTY.
54171-F	FLAT, STUD SIDE MOUNT, 1/2" SET BACK	F	(3) 1/2"	(5) 1/2"	20.0 (327.8)	25

4" OCTAGON BRACKETED BOXES 2-1/8" DEEP - DRAWN WITH CLAMPS, EARS 3-1/2" O.C



54171-FR

OF A P

54171-JBR







54171-JBX

FEATURES

Combo-head fixture mounting screws

APPLICATIONS

- Octagon boxes are used to install ceiling and wall lighting fixtures, fans, or convenience outlets and devices
- **STANDARD MATERIAL**
- Galvanized steel

• UL Listed

PART # DESCRIPTION		CLAMP	BRACKET	KNOCI	Kouts	CUBIC	MASTER
		TYPE	TYPE	SIDE CONDUIT	BOTTOM CONDUIT	INCHES (CM ³)	QTY.
54171-FR	FLAT, STUD SIDE MOUNT, 1/2" Set Back, NMSC Clamps	NMSC	F	(1) 1/2" & (4) NM	(1) 1/2"	20.0 (327.8)	25
54171-JBR	NAIL SPIKE BRACKET	NMSC	J	(2) 1/2" & (4) NM	(1) 1/2"	20.0 (327.8)	25
54171-FBX	FLAT, STUD SIDE MOUNT, 1/2" SET BACK, MC/BX CLAMPS	MC/BX	F	(1) 1/2" & (4) MC/BX	(1) 1/2"	20.0 (327.8)	25
54171-JBX	NAIL SPIKE BRACKET	MC/BX	J	(2) 1/2" & 4) MC/BX	(1) 1/2"	20.0 (327.8)	25

4" OCTAGON OPEN SPLICE BOXES 2-1/8" DEEP - DRAWN WITH CLAMPS, EARS 3-1/2" ON CENTER



54171-0PR



54171-FOPR

FEATURES

- Open side slots allow cable to slide down into the box and be secured by included non-metallic cable clamps
- Attachable side panels and a blank box cover protect and complete the connection

APPLICATIONS

- 4" octagon open splice boxes are designed to secure and protect open splices in walls and ceilings
- Unique design allows the installer to insert the open splice wires and connections inside the octagon box and secure it in place without the need to disconnect the cables and compromise the power source
- Eliminates illegal open splices in field

STANDARD MATERIAL

PART #	DESCRIPTION	CLAMP TYPE	BRCKET TYPE	KNOCKOUTS CUBIC		MASTER	
PART#	DESCRIPTION	GLAMP TYPE BRG	GLAWP TTPE BRUKET TTPE		BOTTOM CONDUIT	INCHES (CM ³)	QTY.
54171-0PR	OPEN SPLICE BOX, REMOVABLE SIDE PANELS, WITH COVER	R		(4) NM		20.0 (327.8)	25
54171-FOPR	BRACKETED OPEN SPLICE BOX, REMOVABLE SIDE PANELS, WITH COVER	R	F	(4) NM		20.0 (327.8)	25

4" OCTAGON BOXES

3-1/2" DEEP - DRAWN WITH CONDUIT KNOCKOUTS EARS 3-1/2" ON CENTER



54181-BLNK



54181-S



LISTED

FEATURES

- Combo-head fixture/cover mounting screws
 APPLICATIONS
 - Octagon boxes are used to install ceiling and wall lighting fixtures, fans, or convenience outlets and devices
- STANDARD MATERIAL
- Galvanized steel
- UL Listed

PART #	DESCRIPTION	KNOCKOUTS		CUBIC	MASTER
FANI#	DESCRIPTION	SIDE CONDUIT	BOTTOM CONDUIT	INCHES (CM ³)	QTY.
54181-BLNK*	BLANK			37.0 (606.4)	25
54181-S	CONCENTRIC KO'S, FLAT BOTTOM	(4) 1/2" - 3/4"	(3) 1/2", (2) 3/4"	37.0 (606.4)	25
54181-0W	OLD WORK WITH EARS & CLIPS	(4) 1/2" - 3/4"	(3) 1/2", (2) 3/4"	37.0 (606.4)	25

*Not UL Listed

4" OCTAGON CEILING GRID/T-BAR BOXES 3-1/2" DEEP - DRAWN WITH CLAMPS, EARS 3-1/2" ON CENTER



54181-TBAR

FEATURES

- Multi-depth break-away side tabs allow box to fit snugly on any ceiling T-bar rail
- Tab on back of the box allows tie wires to be secure to ceiling structures
- Combo-head fixture mounting screws

APPLICATIONS

 4" octagon boxes with side T-bar slots are used for low voltage applications such as security cameras and life safety systems in drop ceiling applications

STANDARD MATERIAL

PART #	DESCRIPTION	KNOCI	CUBIC	MASTER	
PARI #	DESCRIPTION	SIDE CONDUIT	BOTTOM CONDUIT	INCHES (CM ³)	QTY.
54181-TBAR	T-BAR CEILING GRID, BACKSIDE EYELET FOR WIRE SUPPORT	(4) T-BAR SLOTS & (4) 1/2" – 3/4"	(2) 1/2"	37.0 (606.4)	25

4" OCTAGON EXTENSION RINGS 1-1/2" DEEP - DRAWN WITH CONDUIT KNOCKOUTS

EARS 3-1/2" ON CENTER



55151-1/2



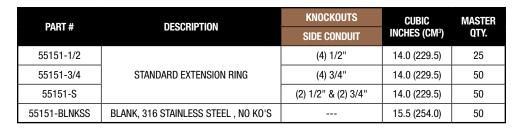
55151-S



55151-3/4



55151-BLNKSS



FEATURES

 Special application product available in this extension ring style/depth. Reference catalog section starting on page 11-164 for details: Painted Red

APPLICATIONS

- 4" octagon extension rings are added to junction boxes to increase wiring capacity and provide access for additional conduit runs and electrical wire
- Extension rings prevent the need to remove old conduit boxes and wiring from circuits when additional capacity is needed

STANDARD MATERIAL

Galvanized steel or 316 stainless steel

CERTIFICATIONS

4" OCTAGON EXTENSION RINGS 2-1/8" DEEP - DRAWN WITH CONDUIT KNOCKOUTS

EARS 3-1/2" ON CENTER





55171-S

55171-BLNKSS



FEATURES

 Special application product available in this extension ring style/depth. Reference catalog section starting on page 11-164 for details: Painted Red

APPLICATIONS

- 4" octagon extension rings are added to junction boxes to increase wiring capacity and provide access for additional conduit runs and electrical wire
- Extension rings prevent the need to remove old conduit boxes and wiring from circuits when additional capacity is needed

STANDARD MATERIAL

- Galvanized steel or 316 stainless steel
- CERTIFICATIONS
 - UL Listed

PART # DESCRIPTION		KNOCKOUTS	CUBIC	MASTER
		SIDE CONDUIT	INCHES (CM ³)	QTY.
55171-S	STANDARD EXTENSION RING	(2) 1/2" & (2) 3/4"	20.0 (327.8)	25
55171-BLNKSS	BLANK, NO KO'S, 316 STAINLESS STEEL		21.5 (352.3)	25

3-1/2" DEEP - DRAWN WITH CONDUIT KNOCKOUTS EARS 3-1/2" ON CENTER



55181-S



FEATURES

 Combination knockouts allow for greater wiring flexibility

APPLICATIONS

- 4" octagon extension rings are added to junction boxes to increase wiring capacity and provide access for additional conduit runs and electrical wire
- Extension rings prevent the need to remove old conduit boxes and wiring from circuits when additional capacity is needed

STANDARD MATERIAL

Galvanized steel CERTIFICATIONS

PART #	DESCRIPTION	KNOCKOUTS	CUBIC	MASTER
FANT#	DESCRIPTION	SIDE CONDUIT	INCHES (CM ³)	QTY.
55181-S	STANDARD EXTENSION RING, CONCENTRIC KO'S	(4) 1/2" – 3/4"	37.0 (606.4)	10

4" OCTAGON FLAT COVERS





54C40





54C6

54C41



Keyhole mounting holes for easy installation APPLICATIONS

FEATURES

- 4" octagon flat covers are used to close off a 4" octagon box as a junction box, add a wiring device, or to mount a light fixture
- Special application product available in this cover style

• Galvanized steel

• Gaivariizeu s

- CERTIFICATIONS
- UL, cULus Listed

PART #	DESCRIPTION	MASTER QTY.
54C1	BLANK	50
54C6	1/2" CENTER KO	50
54C40	DUPLEX	50
54C41	1.4" DIAMETER	50

4" OCTAGON STATIONARY FIXTURE HANGERS





PART #	DESCRIPTION	CONDUIT SIZE	MASTER QTY.
54C50	WILL NOT SWING OR ROTATE	1/2"	25
54C75		3/4"	25

FEATURES

- Mounting slots allow for fast installation
- Threaded fixture stem affixed to cover

APPLICATIONS

- 4" octagon fixture covers are used to hang commercial or industrial lighting fixtures, security cameras, motion detectors, occupancy sensors and other electrical/ electronic devices from overhead ceiling installations
- Perfect for commercial or industrial applications where the pipe stem or fixture is not subjected to motion or vibration

• Galvanized steel

UL, cULus Listed

4" OCTAGON TO 4" SQUARE ADAPTER



52C1-0CT

PART #	DESCRIPTION	MASTER QTY.
52C1-0CT	CONVERTS 4" OCT OR ROUND TO 4" SQUARE	25

FEATURES

• 8-32 mounting tabs every time

APPLICATIONS

- 4" octagon to 4" square adapter allows
 4" square covers to be mounted to traditional 4" octagon boxes or 4" round pan boxes
- Adapters are used as a conversion plate to provide 4" square mounting tabs for life safety and other low voltage devices

STANDARD MATERIAL

Galvanized steel

4" OCTAGON BOXES

1-1/2" DEEP - DRAWN, WITH CONDUIT OR CLAMPS, BAR HANGER ASSEMBLIES



• Design

- Design allows boxes to be installed any where along the length of the bar
- Box pre-installed to bar for quick installation
- See Southwire BHC for replacement clip & screw
- Not designed or intented for ceiling fan support

APPLICATIONS

- Adjustable length box bar hangers allow electrical boxes to be quickly and easily installed between ceiling joists or wall studs
- Box included

STANDARD MATERIAL


- Galvanized steel
- CERTIFICATIONS
 - UL Listed

		MAX.	KNOCK	OUTS		
PART #	DESCRIPTION	RECOMMENDED STATIC FIXTURE SUPPORT (LBS.)	SIDE CONDUIT	BOTTOM CONDUIT	CUBIC INCHES (CM ³)	MASTER QTY.
54151-HU	16" TO 24" ADJUSTABLE BAR WITH CONDUIT BOX	10	(4) 1/2"	(2) 1/2" & (2) 3/4"	15.5 (254.0)	25
54151-HUR	16" TO 24" ADJUSTABLE BAR, WITH NMSC CLAMPS BOX	10	(2) 1/2" & (4) NM		15.5 (254.0)	25
54151-HUBX	16" TO 24" ADJUSTABLE BAR, WITH MC/BX CLAMPS BOX	10	(2) 1/2" & (4) MC/BX		15.5 (254.0)	25

54151-HUBX

ADJUSTABLE BAR HANGERS

GALVANIZED STEEL



PART #	JOIST OR STUD SPAN	BOX MOUNTING	MAX. RECOMMENDED STATIC FIXTURE SUPPORT (LBS.)	MASTER QTY.
BHA1C	16" TO 24"	BOX-LOCKING CLIP	50	50
BHA1	16 10 24	BOX LOCK CLIP & THREADED STUD	50	50

BH SERIES BAR HANGERS REPLACEMENT CLIP AND SCREW SET



PAR	ſ#	DESCRIPTION	MASTER QTY.
BH	C	CLIP AND SCREW	50

FEATURES

Includes clip and screw

APPLICATIONS

- Use to affix box to Southwire bar hangers BH Series
- Galvanized steel
- CERTIFICATIONS
 - UL Listed

3-1/2" ROUND PAN BOX

3/4" DEEP, - DRAWN, FIXTURE EARS 2-3/4" ON CENTER FOR CEILING FAN & FIXTURE SUPPORT



46112

FEATURES

Mounting hardware included

APPLICATIONS

 Ceiling fan rated pan boxes are used to mount ceiling fans and heavy light fixtures when a shallow depth box is required

STANDARD MATERIAL

Galvanized steel

- CERTIFICATIONS
 - UL Listed

PART #		RECOMMENDED		KNOC	KOUTS	CUBIC	
	DESCRIPTION	MAX LOAD I CEILING FAN (DYNAMIC) LBS.	RATINGS FIXTURE (STATIC) LBS.	SIDE CONDUIT	BOTTOM Conduit	INCHES (CM ³)	MASTER QTY.
46112	Ceiling Fan/Light Fixture Support	70	150		(2) 1/2"	6.0 (98.4)	25

4" ROUND PAN BOX

3/4" DEEP, - DRAWN, FIXTURE EARS 3-1/2" ON CENTER FOR CEILING FAN & FIXTURE SUPPORT



56112



FEATURES

Mounting hardware included

APPLICATIONS

 Ceiling fan rated pan boxes are used to mount ceiling fans and heavy light fixtures when a shallow depth box is required

• Galvanized steel

CERTIFICATIONS

		RECOMMENDED		KNOC	KOUTS	CUBIC	
PART #	DESCRIPTION	MAX LOAD I CEILING FAN (DYNAMIC) LBS.	RATINGS FIXTURE (STATIC) LBS.	SIDE CONDUIT	BOTTOM Conduit	INCHES (CM ³)	MASTER QTY.
56112	Ceiling Fan/Light Fixture Support	70	150	5.3 (86.9)		(2) 1/2"	50

4" OCTAGON BOXES

1-1/2" DEEP - DRAWN, FIXTURE EARS 3-1/2" ON CENTER FOR CEILING FAN & FIXTURE SUPPORT



FEATURES

Mounting hardware included

APPLICATIONS

• Ceiling fan rated octagon boxes are used to mount ceiling fans or heavy light fixtures

• Galvanized steel

UL Listed

54151-FANNB



54151-FANNBWP

		RECOMMENDED		KNOC	KOUTS	CUBIC	
PART #	DESCRIPTION	MAX LOAD Ceiling Fan (Dynamic) LBS.	FIXTURE (STATIC) LBS.	SIDE CONDUIT	BOTTOM CONDUIT	INCHES (CM ³)	MASTER QTY.
54151-FANNB	Ceiling Fan/Light Fixture Support	70	150	14.0 (229.5)	(4) 1/2"	(5) 1/2"	50
54151-FANNBWP	WEATHERPROOF, CEILING Fan/Light fixture support, With ground wire	70	150	14.0 (229.5)	(4) 1/2"	(5) 1/2"	50

4" OCTAGON BRACKETED BOXES 1/2" DEEP - DRAWN, FIXTURE EARS 3-1/2" ON CENTER FOR CEILING FAN & FIXTURE SUPPORT





FEATURES

- Mounting hardware included
- 54141-FANWP has tight knockouts and gasket for weatherproof installations

APPLICATIONS

 Bracketed ceiling fan rated octagon boxes are mounted on the side of a joist or structural member to support ceiling fans or heavy light fixtures


STANDARD MATERIAL

- CERTIFICATIONS
 - UL Listed

PART #		RECOMMENDED MAX LOAD RATINGS			KNOCI	KOUTS	CUBIC	
	DESCRIPTION	CEILING FAN (DYNAMIC) LBS.	FIXTURE (STATIC) LBS.	BRACKET Type	SIDE CONDUIT	BOTTOM Conduit	INCHES (CM ³)	MASTER QTY.
54151-FAN	Ceiling Fan/Light Fixture Support	70	150	FB	14.0 (229.5)	(3) 1/2"	(3) 1/2", (2) 3/4"	25
54151-FANWP	WEATHERPROOF, Ceiling Fan/Light Fixture Support, With ground wire	70	150	FB	14.0 (229.5)	(3) 1/2"	(5) 1/2"	25

4" OCTAGON BOXES

1-1/2" DEEP, - DRAWN, FIXTURE EARS 3-1/2" ON CENTER WITH CEILING FAN/FIXTURE SUPPORT BRACE



FEATURES

Mounting hardware included

APPLICATIONS

 Brace mounted ceiling fan rated boxes are mounted between joists to support ceiling fans or heavy light fixtures

STANDARD MATERIAL

Galvanized steel

CERTIFICATIONS

	LIST	:V							
		RECOMMENDED MAX LOAD RATINGS				KNOCK	OUTS		
PART #	DESCRIPTION	CEILING FAN FIXTU (DYNAMIC) LBS. (STATIC)		TURE	SIDE CONDUIT	воттом	CUBIC INCHES	MASTER QTY.	
		16" Joist Span	24" Joist Span	16" Joist Span	24" Joist Span		CONDUIT	(CM ³)	
54151-FANOW	old work ceiling Fan Brace & Box	70	35	110	50	(3) 1/2" & (2) NM		14.0 (229.5)	25
54151-FANBH	NEW CONSTRUCTION CEILING FAN BRACE & BOX WITH CLAMPS	70	70	210	90	(3) 1/2" & (2) NM		14.0 (229.5)	25

4" OCTAGON BOXES

2-1/8" DEEP - DRAWN, FIXTURE EARS 3-1/2" ON CENTER FOR CEILING FAN & FIXTURE SUPPORT



54171-FANNB



54171-FANNBWP



FEATURES

- Mounting hardware included
- 54171-FANNBWP has tight knockouts and gasket for weatherproof installations

APPLICATIONS

 Brace mounted ceiling fan rated boxes are mounted between joists to support ceiling fans or heavy light fixtures

STANDARD MATERIAL

Galvanized steel

CERTIFICATIONS

				KNOCI	KOUTS		
PART #	DESCRIPTION	MAX LUA Ceiling Fan (Dynamic) LBS.	AD RATINGS Fixture (Static) LBS.	SIDE CONDUIT	BOTTOM Conduit	CUBIC INCHES (CM ³)	MASTER QTY.
54171-FANNB	Ceiling Fan/Light Fixture Support	70	150	(4) 1/2"	(5) 1/2"	20.0 (327.8)	25
54171-FANNBWP	WEATHERPROOF, Ceiling Fan/Light Fixture Support, With ground wire	70	150	(4) 1/2"	(5) 1/2"	20.0 (327.8)	25

4" OCTAGON BRACKETED BOXES 2-1/8" DEEP - DRAWN, FIXTURE EARS 3-1/2" ON CENTER

FOR CEILING FAN & FIXTURE SUPPORT



54171-FAN



54171-FANWP

FEATURES

- · Mounting hardware included
- 54171-FANNBWP has tight knockouts and gasket for weatherproof installations
- **APPLICATIONS**
 - Brace mounted ceiling fan rated boxes are mounted between joists to support ceiling fans or heavy light fixtures

STANDARD MATERIAL

- Galvanized steel
- **CERTIFICATIONS** UL Listed

		RECOMMENDED MAX LOAD RATINGS			KNOC	KOUTS	CUBIC	
PART #	DESCRIPTION	CEILING FAN (DYNAMIC) LBS.	FIXTURE (STATIC) LBS.	BRACKET TYPE	side Conduit	BOTTOM Conduit	INCHES (CM ³)	MASTER QTY.
54171-FAN	Ceiling Fan/Light Fixture Support	70	150	FB	(3) 1/2"	(3) 1/2" & (2) 3/4"	20.0 (327.8)	25
54171-FANWP	Weatherproof, Ceiling Fan/Light Fixture Support, With ground Wire	70	150	FB	(3) 1/2"	(5) 1/2"	20.0 (327.8)	25
54171-FANDR	CEILING FAN/FIXTURE SUPPORT, DEEP REVEAL	70	150	FB	(3) 1/2"	(5) 1/2"	20.0 (327.8)	25

4" OCTAGON BOXES

2-1/8" DEEP- DRAWN, FIXTURE EARS 3-1/2" ON CENTER WITH CEILING FAN/FIXTURE SUPPORT BRACE





FEATURES

- Mounting hardware included **APPLICATIONS**
 - · Brace mounted ceiling fan rated boxes are mounted between joists to support ceiling fans or heavy light fixtures
- **STANDARD MATERIAL**
- Galvanized steel
- CERTIFICATIONS UL Listed

		JILU							
		RECOMMENDED MAX LOAD RATINGS			KNOCK				
PART #	DESCRIPTION				FIXTURE TATIC) LBS. SIDE CONDUIT		BOTTOM	CUBIC INCHES (CM ³)	MASTER QTY.
		16" Joist Span	24" Joist Span	16" Joist Span	24" Joist Span		CONDUIT	(GW)	
54171-FANOW	old work ceiling Fan Brace & Box	70	35	110	50	(3) 1/2" & (2) NM		20.0 (327.8)	25
54171-FANBH	NEW CONSTRUCTION CEILING FAN BRACE & BOX WITH CLAMPS	70	70	210	90	(3) 1/2" & (2) NM		20.0 (327.8)	25

4" OCTAGON CEILING GRID/T-BAR BOXES

2-1/8" DEEP - DRAWN WITH CLAMPS, EARS 3-1/2" ON CENTER



FEATURES

- Multi-depth break-away side tabs allow box to fit snugly on any ceiling T-bar rail
- Tab on back of the box allows tie wires to be secure to ceiling structures
- Combo-head fixture mounting screws

APPLICATIONS

 4" octagon boxes with side T-bar slots are used for low voltage applications such as security cameras and life safety systems in drop ceiling applications

STANDARD MATERIAL

Galvanized steel

		KNOCK	CUBIC	маетер		
PART #	DESCRIPTION	SIDE CONDUIT	BOTTOM Conduit	INCHES (CM ³)	MASTER QTY.	
54171-TBAR	T-BAR CEILING GRID, BACKSIDE Eyelet for wire support	(4) T-BAR SLOTS, NO KO'S	(2) 1/2"	20.0 (327.8)	25	

4" OCTAGON BOXES

2-1/8" DEEP - DRAWN, FIXTURE EARS 3-1/2" ON CENTER FOR CEILING FAN & FIXTURE SUPPORT IN GRID/T-BAR CEILING



54171-TBFN

FEATURES

- Mounting hardware included
- Multi-depth break-away side tabs allow box to fit snugly on any ceiling T-bar rail
- Tab on back of the box allows tie wires to be secure to ceiling structures
- · Combo-head fixture mounting screws
- Box must be tied into overhead
- ceiling structure

APPLICATIONS

• T-Grid ceiling fan rated octagon boxes are mounted on the top side of a t-grid ceiling


STANDARD MATERIAL

		RECOM		KNOC	CKOUTS	CURIC	
PART #	DESCRIPTION	Max Loae Ceiling Fan (Dynamic) Lbs.	FIXTURE (STATIC) LBS.	side Conduit	BOTTOM INCHES CONDUIT (CM ³)		MASTER QTY.
54171-TBFN	T-BAR CEILING GRID, BACKSIDE Eyelet for wire support	35	150	(4) T-BAR SLOTS, (4) 1/2" - 3/4"	(2) 1/2"	20.0 (327.8)	25



5" & 8" ROUND COVERS

BLANK FINISH, STEEL, PAINTED WHITE



CBC-350

CBC-350800

PART #	DESCRIPTION	OUTSIDE Diameter	RAISED	MASTER QTY.
CBC-275	FITS FIXTURE EARS 2-3/4" ON CENTER	5" ROUND	1/4"	25
CBC-F	FITS FIXTURE EARS 3-1/2" ON CENTER	5" ROUND	FLAT	25
CBC-350	FITS FIXTURE EARS 3-1/2" ON CENTER	5" ROUND	1/4"	25
CBCU	CENTER HOLE WITH FIXTURE STRAP & SCREWS	5" ROUND	1/4"	25
CBC-275800	FITS FIXTURE EARS 2-3/4" ON CENTER	8" ROUND	3/4"	25
CBC-350800	FITS FIXTURE EARS 3-1/2" ON CENTER	8" ROUND	1"	25

FEATURES

- Solutions for both 2-3/4" on center and 3-1/2" on center box ears
- White finished mounting screws included

APPLICATIONS

 White ceiling blank-up covers are used to cover 3-1/2" or 4" round/octagon box openings in ceilings or walls

STANDARD MATERIAL

DECORATIVE CEILING TRIM RINGS

STEEL AND PAINTED WHITE



CBD-800



CBD-1200

PART #	DESCRIPTION	OUTSIDE Diameter	MASTER QTY.
CBD-800	3-3/4" OPENING, HIDES	8" ROUND	25
CBD-1200	COMPROMISED EDGES	12" ROUND	25

FEATURES

- Easily hides imperfections around boxes
- Smooth and durable white powder coating allows for easy cleaning or painting
- Trim rings are mounted between finish surface and fixture canopy

APPLICATIONS

 Steel decorative ceiling trim rings allow you to hide imperfections between the finished surface an box when installing light fixtures and ceiling fans

STANDARD MATERIAL

Galvanized Steel

DECORATIVE HOLE COVER STEEL AND PAINTED WHITE



CBS-800



CBS-1200

PART #	DESCRIPTION	OUTSIDE Diameter	MASTER QTY.
CBS-800	COVERS UP UNUSED CEILING OR	8" ROUND	25
CBS-1200	WALL OPENINGS	12" ROUND	25

FEATURES

- Cover includes a slightly undersized locking bar that spans the back side of the hole damage in the drywall or plaster to provide a secure mounting
- Cover includes a slightly undersized locking bar that spans the back side of the hole damage in the drywall or plaster to provide a secure mounting
- Long center screw allows easy maneuvering of the locking bar into place
- Smooth and durable white powder coating allows easy cleaning or painting

APPLICATIONS

• Steel, decorative covers allow you to attractively cover large holes in walls or ceilings without incurring the expense and delay of a drywall repair

STANDARD MATERIAL

RECESSED CAN LIGHT BLANK-UP COVERS STEEL AND PAINTED WHITE





CBC-600

CBC-800



CBC-1200

FEATURES

- Smooth, white powder-coated finish blends with white ceiling paint for an attractive appearance in any finished space
- Tapered, 1/4" outside edge seats firmly against the ceiling surface
- Includes multiple spring lengths to accommodate various can depths

APPLICATIONS

- Recessed can light blank-up plate is used to cover the exposed hole left in the ceiling by unused & abandoned can lights
- It covers the entire fixture hole and prevents heat loss and risk of shock if the socket is energized and open
- **STANDARD MATERIAL**
 - Galvanized steel

PART #	DESCRIPTION	OUTSIDE Diameter	TAPER TO EDGE	MASTER QTY.
CBC-600		6" ROUND	1/4"	25
CBC-800	Covers Unused Can Light Opening	8" ROUND	1/4"	25
CBC-1200		12" ROUND	1/4"	25

RECESSED CAN LIGHT CONVERSION KIT



CLC-800

PART #	DESCRIPTION	OUTSIDE Diameter	MASTER QTY.	
CLC-800	3.75" I.D.	8" ROUND	10	

FEATURES

- Solutions for both 2-3/4" on center and 3-1/2" on center box ears
- White finished mounting screws included

APPLICATIONS

 White ceiling blank-up covers are used to cover 3-1/2" or 4" round/octagon box openings in ceilings or walls

STANDARD MATERIAL

FIXTURE CANOPY STEMS

LFS-375-48WH

LFS-375-60WH

LFS-16WHT

LFS-375-NUT

48"

60"

3/8" COUPLER-WHITE

3/8" LOCKNUT

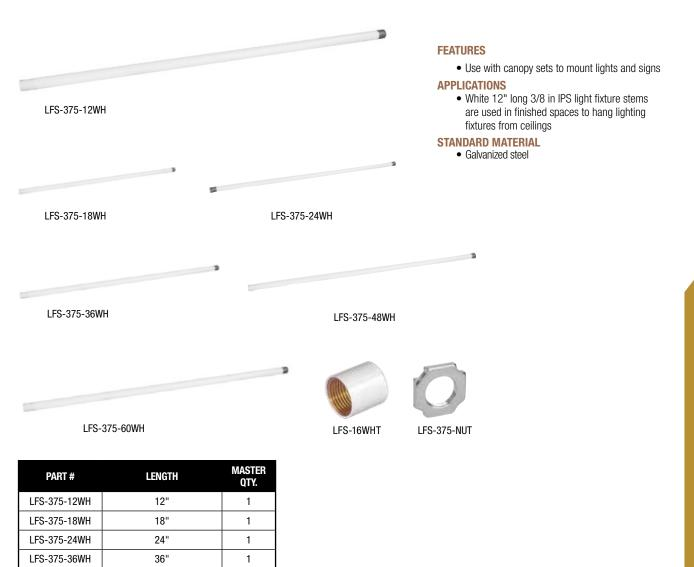
1

1

1

1

WHITE PENDANT FIXTURE STEMS - 3/8" IPS



HIGH BAY FIXTURE HOOKS





CPMH1

CPMH1-VT

PART #	HEIGHT (INCHES)	MASTER QTY.
CPMH1	2.46	25
CPMH1-VT	3.46	25

FIXTURE LOOP ZINC DIE CAST





• Includes locknut

- Setscrew prevents vibratory loosening
- Weight rating for CPMH1 is 300kgs
- Includes gasketed cover for wet locations

APPLICATIONS

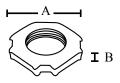
- High bay fixture hooks are used to hang light fixtures from multiple structural members
- 3/4" hub with locknut & gasket for CPMH1-VT
- 3/4" Locknut for CPMH1
- Made of rugged malleable iron, the hook includes a through-hole for easy wiring
- STANDARD MATERIAL
 - Galvanized steel

FEATURES • Male threaded shaft APPLICATIONS • Use with hook to securely hang fixtures STANDARD MATERIAL • Zinc die cast

PART #	SIZE	UNIT CARTON	SHIP CASE	WEIGHT/ CASE	A	В
71	1/2" MALE	25	250	15	1.27"	1.12"

FIXTURE LOCKNUTS STEEL





278

PART #	SIZE	UNIT Carton	SHIP CASE	WEIGHT/ CASE	A	В
278	1/8"	100	1000	1	.625"	.20"
279	1/4"	100	1000	1	.715"	.20"
280	3/8" SQUARE		200	5	1"	.22"

FEATURES

Male threaded shaft
 APPLICATIONS

 Use with hook to securely hang fixtures

 STANDARD MATERIAL

 Zinc die cast

3" X 2" SWITCH BOXES 1-1/2" DEEP - GANGABLE WITH CONDUIT KNOCKOUTS





G500

G500-0W



FEATURES

- Gangable for multiple switches or device installations
- Plaster ears allow easy cut in when outlets or switches need to be added to existing wall
- OW series includes plaster ears and side clips to secure switch box in wall cavity

APPLICATIONS

- Switch boxes are used to support toggle switches, duplex devices, decorative devices and a variety of electrical outlets
- Gangable switch boxes allow installer to construct a box to hold multiple devices

STANDARD MATERIAL

Galvanized steel

- CERTIFICATIONS
 - UL Listed

PART #	DESCRIPTION	KNO	ockouts	CUBIC	MASTER
	DESCRIPTION	SIDE CONDUIT	BOTTOM CONDUIT	INCHES (CM ³)	QTY.
G500	WITH EARS	(6) 1/2"	(2) 1/2"	7.5 (122.9)	50
G500-OW	WITH EARS & OLD WORK WINGS	(6) 1/2"	(2) 1/2"	7.5 (122.9)	50

1-1/2" DEEP - GANGABLE WITH CLAMPS



G500-R



G500-BX



G500-0WR



G500-0WBX



- Gangable for multiple switches or device installations
- Plaster ears allow easy cut in when outlets or switches need to be added to existing wall
- OW series includes plaster ears and side clips to secure switch box in wall cavity

APPLICATIONS

- Switch boxes are used to support toggle switches, duplex devices, decorative devices and a variety of electrical outlets
- Gangable switch boxes allow installer to construct a box to hold multiple devices

STANDARD MATERIAL

Galvanized steel

CERTIFICATIONS

			KNOCKOUTS		CUBIC	MASTER	
PART #	DESCRIPTION	CLAMP TYPE	SIDE CONDUIT	BOTTOM Conduit	INCHES (CM ³)	QTY.	
G500-R	WITH EARS, NMSC CLAMPS	NMSC	(4) NM	(1) 1/2"	7.5 (122.9)	50	
G500-0WR	WITH EARS & OLD WORK CLIPS, NMSC CLAMPS	NMSC	(4) NM	(1) 1/2"	7.5 (122.9)	50	
G500-BX	WITH EARS, MC/BX CLAMPS	MC/BX	(4) MC/BX	(1) 1/2"	7.5 (122.9)	50	
G500-OWBX	WITH EARS & OLD WORK CLIPS, MC/BX CLAMPS	MC/BX	(4) MC/BX	(1) 1/2"	7.5 (122.9)	50	

3" X 2" SWITCH BOXES 2" DEEP - GANGABLE WITH CONDUIT KNOCKOUTS





G600-0W



FEATURES

- Gangable for multiple switches or device installations
- Plaster ears allow easy cut in when outlets or switches need to be added to existing wall
- OW series includes plaster ears and side clips to secure switch box in wall cavity

APPLICATIONS

- Switch boxes are used to support toggle switches, duplex devices, decorative devices and a variety of electrical outlets
- Gangable switch boxes allow installer to construct a box to hold multiple devices

STANDARD MATERIAL

Galvanized steel

- CERTIFICATIONS
 - UL Listed

		KNOCK	OUTS	CUBIC	MASTER	
PART #	DESCRIPTION	SIDE CONDUIT	BOTTOM Conduit	INCHES (CM ³)	QTY.	
G600	WITH EARS	(6) 1/2"	(2) 1/2"	9.0 (147.5)	50	
G600-0W	WITH EARS & OLD WORK WINGS	(6) 1/2"	(2) 1/2"	9.0 (147.5)	50	

2" DEEP - GANGABLE WITH CLAMPS



G600-R



G600-BX



G600-OWBX



FEATURES

- Gangable for multiple switches or device installations
- Plaster ears allow easy cut in when outlets or switches need to be added to existing wall
- OW series includes plaster ears and side clips to secure switch box in wall cavity

APPLICATIONS

- Switch boxes are used to support toggle switches, duplex devices, decorative devices and a variety of electrical outlets
- Gangable switch boxes allow installer to construct a box to hold multiple devices

STANDARD MATERIAL

- CERTIFICATIONS
 - UL Listed

			KNOCKOUTS		CUBIC	MASTER
PART #	DESCRIPTION	CLAMP TYPE	SIDE CONDUIT	BOTTOM Conduit	INCHES (CM ³)	QTY.
G600-R	WITH EARS, NMSC CLAMPS	NMSC	(4) NM	(1) 1/2"	9.0 (147.5)	50
G600-BX	WITH EARS, MC/BX CLAMPS	MC/BX	(4) MC/BX	(1) 1/2"	9.0 (147.5)	50
G600-OWBX	WITH EARS & OLD WORK CLIPS, MC/BX CLAMPS	MC/BX	(4) MC/BX	(1) 1/2"	9.0 (147.5)	50

3" X 2" SWITCH BOXES 2-1/4" DEEP - GANGABLE WITH CLAMPS, BEVELED BACK



G601BVR

G601BVROW



FEATURES

- Gangable for multiple switches or device installations
- Plaster ears allow easy cut in when outlets or switches need to be added to existing wall
- OW series includes plaster ears and side clips to secure switch box in wall cavity
- Beveled back design prevent clamp screws from protruding into back wall

APPLICATIONS

- Switch boxes are used to support toggle switches, duplex devices, decorative devices and a variety of electrical outlets
- Gangable switch boxes allow installer to construct a box to hold multiple devices

• Galvanized steel

CERTIFICATIONS

PART #	DESCRIPTION	CLAMP TYPE	KNOCK	KOUTS	CUBIC INCHES (CM ³)	MASTER QTY.
			SIDE CONDUIT	BOTTOM Conduit		
G601BVR	WITH EARS, NMSC CLAMPS	NMSC	(4) NM	(1) 1/2"	10.5 (172.1)	50
G601BVROW	WITH EARS & OLD WORK CLIPS, NMSC CLAMPS	NMSC	(4) NM	(1) 1/2"	10.5 (172.1)	50

3" X 2" SWITCH BOXES 2-1/2" DEEP - GANGABLE WITH CONDUIT KNOCKOUTS





G601

G601-0W



G601-3/4



FEATURES

- Gangable for multiple switches or device installations
- Plaster ears allow easy cut in when outlets or switches need to be added to existing wall
- OW series includes plaster ears and side clips to secure switch box in wall cavity

APPLICATIONS


- Switch boxes are used to support toggle switches, duplex devices, decorative devices and a variety of electrical outlets
- Gangable switch boxes allow installer to construct a box to hold multiple devices

STANDARD MATERIAL

- Galvanized steel
- CERTIFICATIONS
- UL Listed

PART #		KNOCH	KOUTS	CUBIC	MASTER
	DESCRIPTION	SIDE CONDUIT	BOTTOM Conduit	INCHES (CM ³)	QTY.
G601	WITH EARS	(6) 1/2"	(2) 1/2"	12.5 (204.8)	50
G601-OW	WITH EARS & OLD WORK WINGS	(6) 1/2"	(2) 1/2"	12.5 (204.8)	50
G601-3/4	WITH EARS	(6) 3/4"	(2) 3/4"	12.5 (204.8)	50

2-1/2" DEEP - NON-GANGABLE WITH CONDUIT KNOCKOUTS, EXTRA CAPACITY



3" X 2" SWITCH BOXES 2-1/2" DEEP - GANGABLE WITH CLAMPS



G601-R



G601-0WR



G601-BX



G601-OWBX



FEATURES

- Gangable for multiple switches or device installations
- Plaster ears allow easy cut in when outlets or switches need to be added to existing wall
- OW series includes plaster ears and side clips to secure switch box in wall cavity

APPLICATIONS

 Switch boxes are used to support toggle switches, duplex devices, decorative devices and a variety of electrical outlets
 Gangable switch boxes allow installer to construct a box to hold multiple devices

STANDARD MATERIAL

Galvanized steel

CERTIFICATIONS

• UL Listed

PART #	DESCRIPTION	CLAMP TYPE	KNOCK	KOUTS	CUBIC INCHES (CM ³)	MASTER QTY.
			SIDE CONDUIT	BOTTOM Conduit		
G601-R	WITH EARS, NMSC CLAMPS	NMSC	(4) NM	(1) 1/2"	12.5 (204.8)	50
G601-0WR	WITH EARS & OLD WORK CLIPS, NMSC CLAMPS	NMSC	(4) NM	(1) 1/2"	12.5 (204.8)	50
G601-BX	WITH EARS, MC/BX CLAMPS	MC/BX	(4) MC/BX	(1) 1/2"	12.5 (204.8)	50
G601-OWBX	WITH EARS & OLD WORK CLIPS, MC/BX CLAMPS	MC/BX	(4) MC/BX	(1) 1/2"	12.5 (204.8)	50

3" X 2" SWITCH BOXES 2-1/2" DEEP BRACKETED BOXES

GANGABLE WITHOUT OR WITH CLAMPS







FEATURES

Gangable for multiple switches or device installations

APPLICATIONS

- Switch boxes are used to support toggle switches, duplex devices, decorative devices and a variety of electrical outlets
- Gangable switch boxes allow installer to construct a box to hold multiple devices

• Galvanized steel

CERTIFICATIONS

UL Listed

G601-F

G601-FR

G601-FBX



G601-BBX



PART #	DESCRIPTION	CLAMP TYPE	BRACKET TYPE	KNOCKOUTS		CUBIC INCHES (CM ³)	MASTER
				BRACKET TYPE SIDE CONDUIT CONDUIT	QTY.		
G601-F	Flat, stud side mount, Ko's		F	(4) 1/2"	(2) 1/2"	12.5 (204.8)	25
G601-FR	FLAT, STUD SIDE MOUNT, NMSC CLAMPS	NMSC	F	(4) 1/2"	(2) 1/2"	12.5 (204.8)	25
G601-FBX	STUD FACE MOUNT, MC.BX CLAMPS	MC/BX	F	(4) 1/2"	(2) 1/2"	12.5 (204.8)	25
G601-BBX	Stud Face Mount, MC/BX Clamps	MC/BX	В	(4) 1/2"	(1) 1/2"	12.5 (204.8)	50

3^{II} X 2^{II} SWITCH BOXES 2-3/4" DEEP - GANGABLE WITH CONDUIT KNOCKOUTS





G602-0W



G602-3/4



FEATURES

- Gangable for multiple switches or device installations
- Plaster ears allow easy cut in when outlets or switches need to be added to existing wall

APPLICATIONS

- Switch boxes are used to support toggle switches, duplex devices, decorative devices and a variety of electrical outlets
- Gangable switch boxes allow installer to construct a box to hold multiple devices

STANDARD MATERIAL

- Galvanized steel
- CERTIFICATIONS
 - UL Listed

PART #		KNOCK	OUTS	CUBIC	MASTER
	DESCRIPTION	SIDE CONDUIT	BOTTOM Conduit	INCHES (CM ³)	QTY.
G602	WITH EARS	(6) 1/2"	(2) 1/2"	12.5 (204.84)	50
G602-OW	WITH EARS & OLD WORK WINGS	(6) 1/2"	(2) 1/2"	12.5 (204.84)	50
G602-3/4	WITH EARS	(6) 3/4"	(2) 1/2"	12.5 (204.84)	50

3" X 2" SWITCH BOXES 2-3/4" DEEP - GANGABLE WITH CLAMPS



G602-R



G602-0WR



G602-BX



G602-0WBX



PART #	DESCRIPTION	CLAMP TYPE	KNOCK	outs	CUBIC	MASTER
			SIDE CONDUIT	BOTTOM INCLISE (0M2)	QTY.	
G602-R	WITH EARS, NMSC CLAMPS	NMSC	(4) NM	(1) 1/2"	12.5 (204.84)	50
G602-0WR	WITH EARS & OLD WORK CLIPS, NMSC CLAMPS	NMSC	(6) 1/2"/(4) NM	(1) 1/2"	12.5 (204.84)	50
G602-BX	WITH EARS, MC/BX CLAMPS	BMC/BX	(6) 1/2"/(4) MC/BX	(1) 1/2"	12.5 (204.84)	50
G602-OWBX	WITH EARS & OLD WORK CLIPS, MC/BX CLAMPS	MC/BX	(6) 1/2"/(4) MC/BX	(1) 1/2"	12.5 (204.84)	50

FEATURES

- Gangable for multiple switches or device installations
- Plaster ears allow easy cut in when outlets or switches need to be added to existing wall
- OW series includes plaster ears and side clips to secure switch box in wall cavity

APPLICATIONS

- Switch boxes are used to support toggle switches, duplex devices, decorative devices and a variety of electrical outlets
- Gangable switch boxes allow installer to construct a box to hold multiple devices

STANDARD MATERIAL

 Galvanized steel CERTIFICATIONS

• UL Listed

3" X 2" SWITCH BOXES 2-3/4" DEEP BRACKETED BOXES - WITHOUT OR WITH CLAMPS









FEATURES

 Gangable for multiple switches or device installations

APPLICATIONS

- Switch boxes are used to support toggle switches, duplex devices, decorative devices and a variety of electrical outlets
- Gangable switch boxes allow installer to construct a box to hold multiple devices

STANDARD MATERIAL

- Galvanized steel
- CERTIFICATIONS
 - UL Listed

				KNOCKOUTS		CUBIC	MASTER	
PART #	DESCRIPTION	CLAMP TYPE	BRACKET TYPE	SIDE CONDUIT	BOTTOM Conduit	INCHES (CM ³)	QTY.	
G602-F	FLAT, STUD SIDE Mount, Ko's		F	(4) 1/2"	(2) 1/2"	12.5 (204.8)	25	
G602-FR	Flat, stud side mount, NMSC clamps	NMSC	F	(4) 1/2"	(1) 1/2"	12.5 (204.8)	25	
G602-FBX	Stud Face Mount, MC/BX Clamps	MC/BX	F	(4) 1/2"	(1) 1/2"	12.5 (204.8)	50	

3-1/2" DEEP - GANGABLE WITH CONDUIT KNOCKOUTS



G603



G603-0W



G603-3/4





FEATURES

- Gangable for multiple switches or device installations
- Plaster ears allow easy cut in when outlets or switches need to be added to existing wall
- OW series includes plaster ears and side clips to secure switch box in wall cavity

APPLICATIONS

- Switch boxes are used to support toggle switches, duplex devices, decorative devices and a variety of electrical outlets
- Gangable switch boxes allow installer to construct a box to hold multiple devices

STANDARD MATERIAL

- Galvanized steel
- CERTIFICATIONS
 - UL Listed

3" X 2" SWITCH BOXES 3-1/2" DEEP - GANGABLE WITH CLAMPS



G603-R







G603-BX





G603-0WBX



 Galvanized steel
CERTIFICATIONS
 UL Listed

FEATURES

APPLICATIONS

STANDARD MATERIAL

• Gangable for multiple switches or

· Plaster ears allow easy cut in when outlets or switches need to be added to existing wall · OW series includes plaster ears and side clips to secure switch box in wall cavity

• Switch boxes are used to support toggle switches, duplex devices, decorative devices

construct a box to hold multiple devices

and a variety of electrical outlets · Gangable switch boxes allow installer to

device installations




			KNOCK	OUTS	CUBIC	MASTER
PART #	DESCRIPTION	CLAMP TYPE	SIDE CONDUIT	BOTTOM Conduit	INCHES (CM ³)	QTY.
G603-R	WITH EARS, NMSC CLAMPS	NMSC	(4) NM	(1) 1/2"	17.0 (278.6)	25
G603-0WR	WITH EARS & OLD WORK CLIPS, NMSC CLAMPS	NMSC	(6) 1/2"/(4) NM	(1) 1/2"	17.0 (278.6)	25
G603-BX	WITH EARS, MC/BX CLAMPS	MC/BX	(6) 1/2"/(4) MC/BX	(1) 1/2"	17.0 (278.6)	25
G603-OWBX	WITH EARS & OLD WORK CLIPS, MC/BX CLAMPS	MC/BX	(6) 1/2"/(4) MC/BX	(1) 1/2"	17.0 (278.6)	25

11-107 | SOUTHWIRE.COM | (855) 798-6657

3" X 2" SWITCH BOXES

WITH EARS & OLD WORK

3-1/2" DEEP - NON-GANGABLE WITH CONDUIT KNOCKOUTS, EXTRA CAPACITY




3-1/2" DEEP BRACKETED BOXES - WITHOUT OR WITH CLAMPS



			BRACKET	KNOCK	OUTS	CUBIC	MASTER
PART #	DESCRIPTION	CLAMP TYPE TYPE		SIDE CONDUIT	BOTTOM Conduit	INCHES (CM ³)	QTY.
G603-F	FLAT, STUD SIDE MOUNT, Ko's		F	(4) 1/2"	(2) 1/2"	17.0 (278.6)	25
G603-FR	FLAT, STUD SIDE MOUNT, NMSC CLAMPS	NMSC	F	(4) 1/2"	(1) 1/2"	17.0 (278.6)	25
G603-FBX	STUD FACE MOUNT, MC.BX CLAMPS	MC/BX	F	(4) 1/2"	(1) 1/2"	17.0 (278.6)	25

LARGE CAPACITY BRACKETED MULTI-DEVICE SWITCH BOXES

WELDED WITH CONDUIT KNOCKOUTS, 1/2" BRACKET SET BACK



				KNOCH	KOUTS	CUBIC	MASTER
PART #	DESCRIPTION	BOX DEPTH	BRACKET TYPE	SIDE CONDUIT	BOTTOM Conduit	INCHES (CM ³)	QTY.
TB-325-F	3 GANG, FLAT, STUD SIDE MNT, CONCENTRIC KO'S	2-1/2"	F	(8) 1/2" – 3/4"	(6) 1/2" – 3/4"	45.0 (737.5)	5
TB-425-F	4 GANG, FLAT, STUD SIDE MNT, CONCENTRIC KO'S	2-1/2"	F	(10) 1/2" – 3/4"	(8) 1/2" – 3/4"	59.0 (966.9)	5
TB-525-F	5 GANG, FLAT, STUD SIDE MNT, CONCENTRIC KO'S	2-1/2"	F	(12) 1/2" – 3/4"	(10) 1/2" – 3/4"	74.0 (1212.7)	5
TB-335-F	3 GANG, FLAT, STUD SIDE MNT, CONCENTRIC KO'S	3-1/2"	F	(14) 1/2" – 3/4"	(6) 1/2" – 3/4"	65.0 (1065.2)	5
TB-435-F	4 GANG, FLAT, STUD SIDE MNT, CONCENTRIC KO'S	3-1/2"	F	(18) 1/2" – 3/4"	(8) 1/2" – 3/4"	87.0 (1425.7)	5

MULTI-DEVICE SWITCH BOXES

2-1/8" DEEP - DRAWN WITH CONDUIT KNOCKOUTS



MGSB-2



MGSB-3





MGSB-4





MGSB-30W MGSB-20W MGSB-40W KNOCKOUTS CUBIC PART # DESCRIPTION BOTTOM **INCHES (CM³)** SIDE CONDUIT CONDUIT (2) 1/2" & (4) 1/2" - 3/4" MGSB-2 2 DEVICE, RAISED GROUND, CONCENTRIC KO'S (4) 1/2" & (2) 3/4" 30.3 (496.6)

MASTER QTY. 25 MGSB-3 3 DEVICE, FLAT BOTTOM, CONCENTRIC KO'S (4) 1/2" & (6) 1/2" - 3/4" (2) 1/2" & (2) 3/4" 44.0 (721.1) 25 MGSB-4 4 DEVICE, FLAT BOTTOM, CONCENTRIC KO'S (4) 1/2" & (8) 1/2" - 3/4" (4) 1/2" & (3) 3/4" 57.8 (947.2) 20 2 DEVICE, OLD WORK WITH EARS MGSB-20W (4) 1/2" & (4) 1/2" - 3/4" (2) 1/2" & (2) 3/4" 30.3 (496.6) 25 & CLIPS, CONCENTRIC KO'S 3 DEVICE, OLD WORK WITH EARS MGSB-30W (6) 1/2" - 3/4" (2) 1/2" & (2) 3/4" 44.0 (721.1) 25 & CLIPS, CONCENTRIC KO'S 4 DEVICE. OLD WORK WITH EARS MGSB-40W (8) 1/2" - 3/4" (4) 1/2" & (3) 3/4" 57.8 (947.2) 20 & CLIPS, CONCENTRIC KO'S

FEATURES

- Large capacity design is perfect for large GFCI devices or dimmers
- · Drawn design for exposed surface mount applications
- OW series includes plaster ears and side clips to secure switch box in wall cavity

APPLICATIONS

- Multiple device switch boxes are used to support three or more toggle switches, duplex devices, decorative devices and a variety of electrical outlets
- · Multi device boxes are perfect for commercial application where multiple point lighting controls is necessary

STANDARD MATERIAL

 Galvanized steel **CERTIFICATIONS**

• UL Listed

MULTI-DEVICE BRACKETED BOXES 2-1/8" DEEP - WELDED WITH CONDUIT KNOCKOUTS

1/2" BRACKET SET BACK





MGSB-2F

MGSB-3F





MGSB-4F

FEATURES

· Large capacity design is perfect for large GFCI devices or dimmers

APPLICATIONS

· Multiple device switch boxes are used to support three or more toggle switches, duplex devices, decorative devices and a variety of electrical outlets

STANDARD MATERIAL

- · Galvanized steel
- **CERTIFICATIONS**
- UL Listed

		BRACKET	KNOCKOU	TS	CUBIC	MASTER
PART #	DESCRIPTION	TYPE	SIDE CONDUIT	BOTTOM Conduit	INCHES (CM ³)	QTY.
MGSB-2F	2 DEVICE, STUD SIDE MOUNT, Concentric Ko's	F	(3) 1/2" & (3) 1/2" – 3/4"	(2) 1/2" & (2) 3/4"	30.3 (496.6)	25
MGSB-3F	3 DEVICE, STUD SIDE MOUNT, CONCENTRIC KO'S	F	(1) 1/2" & (6) 1/2" – 3/4"	(2) 1/2" & (2) 3/4"	44.0 (721.1)	20
MGSB-4F	4 DEVICE, STUD SIDE MOUNT, CONCENTRIC KO'S	F	(2) 1/2" & (8) 1/2" – 3/4"	(4) 1/2" & (3) 3/4"	57.8 (947.2)	5

DEVICE LEVELER/RETAINER



CERTIFICATIONS • UL Listed

STANDARD MATERIAL • Zinc plated steel

FEATURES

APPLICATIONS

• Flat, C-shape design provides for

pushed back into wall opening

· Device leveler is used to support switches, outlets and devices in over-sized drywall openings. Helps prevent device from being

easy installation

PART #	DESCRIPTION	MASTER QTY.
DLC	HEIGHT 4.25" X WIDTH 2.30", ZINC PLATED STEEL	100

MADISON STRAP OLD WORK BOX SUPPORTS, STEEL, GALVANIZED



102







FEATURES

 Available in two lengths for shallow or deep switch boxes

APPLICATIONS

- Madison strap is used to secure a switch box in a hollow wall cavity of drywall or plaster
- Galvanized steel

PART #	DESCRIPTION	INNER QTY	MASTER QTY.
102	2-1/4" LEGS. BULK	100 PAIRS	500 PAIRS
B-102	2-1/4" LEGS, BAG	1 Pair	250 Pairs
SBS-L	2-1/2" LEGS FOR THICK WALLS , GALVANIZED STEEL		100 PAIRS

3" X 2" GANGABLE SWITCH BOX PARTITION FOR 3-1/2" DEEP BOXES



GBD-350

PART #	DESCRIPTION	MASTER QTY.
GBD-350	FOR 3-1/2" DEEP SWITCH BOXES	25

BOXES AND COVERS

BUILT FOR DURABILITY. BUILT FOR RELIABILITY. BUILT FOR WORK.[™] | 11-112

APPLICATIONS

3" x 2" switch boxes **STANDARD MATERIAL** • Galvanized steel

 Switch box partition is used to separate power and data within two 3-1/2" deep gangable

3" X 2" SWITCH BOX EXTENSION



FEATURES

- Telescoping design adjusts to proper wall depth
- Adjustment range 1/4" to 1"
- Hardware included
 - This product is subject to acceptance by an electrical inspector

APPLICATIONS

- Switch box extension rings are used to add depth to existing single device or two device box
- Creates barrier between wall surface and wiring system

STANDARD MATERIAL

Galvanized steel

PART #	DESCRIPTION	MASTER QTY.
SBEX	SWITCH BOX EXTENSION	50
OBER		00

SWITCH BOX EARS AND CLIPS



OWE



OWC

PART #	DESCRIPTION	MASTER QTY.
OWE	OLD WORK BOX - EARS	100
owc	OLD WORK BOX - CLIPS	100 (50 PAIRS)

FEATURES

- Old work ears are 2-screw, ear type
- Old work box clips are designed to be used with 1/2" or 5/8" thick standard drywall
- One pair of ears and clips are required per box to secure in wall

APPLICATIONS

- Switch box old work plaster ears catch on wall surfaces to prevent boxes from falling in hollow wall
- Old work box clips are used to convert standard switch boxes to old work boxes

• Galvanized steel

DOOR JAM SWITCH KITS COMPLETE KITS





DJSK

DJSKWH

PART #DESCRIPTIONCOLORMASTER
QTY.DJSKWHINCLUDES BOX, PLATE, SWITCH, WIRE LEADSWHITE10DJSKTAN10

PRODUCT FEATURES

- Switch contains a normally-closed contact so that the circuit will be ON when the door is open
- Kit consists of a push-button switch with a metal box and a cover plate
- Mounting hardware is included

APPLICATIONS

- Door Jamb Switch Kit mounts in a door jamb to activate lights or other electrical items when the door is open
- All purpose switch for indoor use on sliding or hinged doors in locations like closets, darkrooms, and walk-in refrigerators
- **STANDARD MATERIAL**
 - Galvanized steel

MINI HANDY/UTILITY BOX 1-1/2" DEEP - DRAWN WITH CONDUIT KNOCKOUTS, 3-3/4" H X 1-1/2" W





G19180-BLNK



FEATURES

Available with or without knockouts

APPLICATIONS

- Mini handy boxes are ideal for tight spaces in stud walls or when limited surface mounting space is available
- Mini handy boxes are used as a junction box, not used for device installations

STANDARD MATERIAL

- Galvanized steel
- CERTIFICATIONS
 - UL Listed

PART #	DESCRIPTION	КНОСКО	CUBIC	млетер	
		SIDE CONDUIT	BOTTOM Conduit	INCHES (CM ³)	MASTER QTY.
G19180-BLNK*	BLANK, FLAT BOTTOM			6.8 (111.4)	50
G19180	FLAT BOTTOM	(8) 1/2"	(3) 1/2"	6.8 (111.4)	50

*Not UL Listed

MINI HANDY/UTILITY BOX FLAT COVER 3-3/4" H X 1-1/2" W





G19190

PART #	DESCRIPTION	MASTER QTY.
G19190	BLANK WITH CAPTIVE SCREWS	50

FEATURES

Captive cover screws for easy installation

APPLICATIONS

Mini handy boxes covers are used to close a mini handy box as a junction point

STANDARD MATERIAL

Galvanized steel

CERTIFICATIONS

UL, cULus Listed

4" X 2" HANDY/UTILITY BOX

1-1/4" DEEP - DRAWN WITH CONDUIT KNOCKOUTS



- Small, rectangular design that allow for power outlets and switches to be installed in limited space applications
- Raised ground provision ensures ground screw will not interfere with wall surface

APPLICATIONS

- 1-1/4 " deep handy utility boxes are extra shallow for applications with limited wall depth
- They are used for convenience outlets, switches and small junction boxes in exposed work applications and can be used for appliances and machinery

STANDARD MATERIAL

Galvanized steel

CERTIFICATIONS

UL Listed

	клоско	CUBIC	MASTER		
PART #	ART # DESCRIPTION	SIDE CONDUIT	BOTTOM Conduit	INCHES (CM ³)	QTY.
G19279	RAISED GROUND	(8) 1/2"	(2) 1/2"	9.5 (155.7)	50

1-1/2" DEEP - DRAWN WITH CONDUIT KNOCKOUTS



G19280-S



FEATURES

• Raised ground provision ensures ground screw will not interfere with wall surface

APPLICATIONS

 Handy utility boxes are used for convenience outlets, switches and small junction boxes in exposed work applications

STANDARD MATERIAL

Galvanized steel

CERTIFICATIONS

UL Listed

		KNOCKOU	CUBIC	MASTER		
PART #	DESCRIPTION	SIDE CONDUIT	BOTTOM Conduit	INCHES (CM ³)	QTY.	
G19280-S	RAISED GROUND	(4) 1/2" & (2) 3/4, (2) 1/2" & 3/4" CONCENTRIC	(1) 3/4"	11.5 (188.5)	50	
G19280	RAISED GROUND,	(8) 1/2"	(2) 1/2"	11.5 (188.5)	50	



G19279



4" X 2" HANDY/UTILITY BOX 1-7/8" DEEP - DRAWN WITH CONDUIT KNOCKOUTS



G19281



G19281-3/4





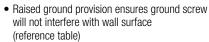
G19281-SS



G19281-S-3/4



FEATURES



APPLICATIONS

· Handy utility boxes are used for convenience outlets, switches and small junction boxes in exposed work applications

STANDARD MATERIAL

• Galvanized steel or 316 stainless steel

CERTIFICATIONS

• UL



G19281-3/4GS



G19281-1/2-3/4GS

G19281-BLNKSS

G19281-BLNK









G19281-1/2-3/4

		KNOCKOL		MACTED	
PART #	DESCRIPTION	SIDE CONDUIT	BOTTOM Conduit	CUBIC INCHES (CM ³)	MASTER QTY.
G19281	RAISED GROUND	(8) 1/2"	(2) 1/2"	13.0 (213.0)	50
G19281NGH	FLAT BOTTOM	(8) 1/2"	(3) 1/2"	13.0 (213.0)	50
G19281-3/4	RAISED GROUND	(6) 3/4"	(2) 1/2"	13.0 (213.0)	50
G19281-SS	RAISED GROUND, 316 STAINLESS STEEL	(8) 1/2"	(2) 1/2"	13.0 (213.0)	50
G19281-S-3/4	FLAT BOTTOM	(4) 3/4" & (2) 1/2" & 3/4" CONCENTRIC	(2) 3/4"	13.0(213)	50
G19281-3/4GS	RAISED GROUND WITH 10/32 GROUND SCREW	6) 3/4"	(1) 3/4"	13.0(213)	50
G19281-BLNK	BLANK, FLAT BOTTOM			13.0(213)	50
G19281-1/2-3/4	FLAT BOTTOM	(4) 1/2", (4) 3/4"	(2) 1/2" & (1) 3/4"	13.0(213)	50
G19281-S	FLAT BOTTOM	(6) 1/2" & 3/4" CONCENTRIC	(2) 3/4"	13.0(213)	50
G19281-1/2-3/4GS	RAISED GROUND WITH 10/32 GROUND SCREW	(4) 1/2" & (4) 3/4"	(1) 1/2" & (1) 3/4"	13.0(213)	50
G19281-BLNKSS	BLANK, 316 STAINLESS STEEL			13.0(213)	50

4" X 2" HANDY/UTILITY BOX 1-7/8" DEEP - WELDED WITH CONDUIT KNOCKOUTS





G19281-AB

G19281-F



FEATURES

• Side or face mount stud brackets available

APPLICATIONS

- Handy utility boxes are used for convenience outlets, switches and small junction boxes in exposed work applications
- STANDARD MATERIAL

Galvanized steel

CERTIFICATIONS

• UL

I			DDAOWET	KNOCK		MACTED	
	PART #	DESCRIPTION	BRACKET TYPE	SIDE CONDUIT	BOTTOM Conduit	CUBIC INCHES (CM ³)	MASTER QTY.
ſ	G19281-AB	STUD FACE MOUNT, 1/2" SET BACK	AB	(5) 1/2"	(3) 1/2"	13.0 (213.0)	25
ſ	G19281-F	FLAT, STUD SIDE MOUNT, 1/2" SET BACK	F	(5) 1/2"	(3) 1/2"	13.0 (213.0)	25

4" X 2" HANDY/UTILITY BOX 2-1/8" DEEP - DRAWN WITH CONDUIT KNOCKOUTS



G19282













G19282NGH

G19282-3/4

G19282-BLNK

G19282-BLNKSS

G19282-SS

FEATURES

APPLICATIONS

· Raised ground provision ensures ground screw

 Handy utility boxes are used for convenience outlets, switches and small junction boxes in

will not interfere with wall surface

• Galvanized steel or 316 stainless steel

exposed work applications

(reference table)

STANDARD MATERIAL

• UL

		KNOCKO	011010	MACTED	
PART #	DESCRIPTION	SIDE CONDUIT	BOTTOM Conduit	CUBIC INCHES (CM ³)	MASTER QTY.
G19282	RAISED GROUND	(8) 1/2"	(2) 1/2"	13.5 (221.2)	50
G19282NGH	FLAT BOTTOM	(8) 1/2"	(3) 1/2"	13.5 (221.2)	50
G19282-3/4	RAISED GROUND	(6) 3/4"	(2) 1/2"	13.5 (221.2)	50
G19282-BLNK	BLANK, NO KO'S			13.5 (221.2)	50
G19282-BLNKSS	BLANK, 316 STAINLESS STEEL			13.5 (221.2)	50
G19282-SS	RAISED GROUND, 316 STAINLESS STEEL	(8) 1/2"	(2) 1/2"	13.5 (221.2)	50
G19282-1/2-3/4	FLAT BOTTOM	(6) 1/2" AND (2) 3/4"	(2) 1/2"	13.5 (221.2)	50

4" X 2" HANDY/UTILITY BRACKETED BOX 2-1/8" DEEP - WELDED WITH CONDUIT KNOCKOUTS



G19282-AB



G19282-F



FEATURES

Side or face mount stud brackets available

- **APPLICATIONS**
 - Handy utility boxes are used for convenience outlets, switches and small junction boxes in exposed work applications

STANDARD MATERIAL

Galvanized steel

- CERTIFICATIONS
 - UL, cULus Listed

		KNOCKOUTS		CKOUTS	CUBIC	MASTER
PART #	DESCRIPTION	ТҮРЕ	SIDE CONDUIT	BOTTOM Conduit	INCHES (CM ³)	QTY.
G19282-AB	STUD FACE MOUNT, 1/2" SET BACK	AB	(5) 1/2"	(3) 1/2"	13.5 (221.2)	25
G19282-F	FLAT, STUD SIDE MOUNT, 1/2" SET BACK	F	(5) 1/2"	(3) 1/2"	13.5 (221.2)	25

4" X 2" HANDY/UTILITY BOX 2-1/2" DEEP - DRAWN WITH CONDUIT KNOCKOUTS

		 FEATURES 2-1/8" depth accommodates large devices such as dimmers and GFCI's APPLICATIONS Handy utility boxes are used for convenience outlets, switches and small junction boxes in exposed work applications
4SSLD-1/2	LISTED	STANDARD MATERIAL • Galvanized steel CERTIFICATIONS • UL Listed

		KNOCKO	CUBIC	MASTER	
PART #	DESCRIPTION	SIDE CONDUIT	BOTTOM Conduit	INCHES (CM ³)	QTY.
4SSLD-1/2	FLAT BOTTOM	(8) 1/2"	(2) 1/2"	18.3 (299.9)	50

4" X 2" HANDY/UTILITY EXTENSION RINGS

1-1/2" DEEP - WELDED WITH CONDUIT KNOCKOUTS

				and provide acc and electrical w • Extension rings	nsion rings a poxes to incro cess for addi <i>v</i> ire prevent the and wiring fro	are added to ease wiring capacity tional conduit runs need to remove old om circuits when
G19280-E	 (ມູ		ST	 Galvanized steel 		
G19200-E	LISTED		CE	 UL Listed 		
PART #	DESCRIPTION	RING TYPE	KNOCKOUTS	CUBIC	MASTER	
FANI#	DESCRIPTION		SIDE CONDUIT	INCHES (CM ³)	QTY.	
G19280-E	WITH KEYHOLE MOUNTING HOLES	WELDED	(8) 1/2"	11.5 (188.5	50	

4" X 2" HANDY/UTILITY EXTENSION RINGS 1-7/8" DEEP - DRAWN OR WELDED WITH CONDUIT KNOCKOUTS



G19281-E



G19281-ESS



MOUNTING HOLES

FEATURES

Key hole mounting for easy installation

APPLICATIONS

- Handy box extension rings are added to 4" x 2" handy boxes to increase wiring capacity and provide access for additional conduit runs and electrical wire
- Extension rings prevent the need to remove old conduit boxes and wiring from circuits when additional capacity is needed

STANDARD MATERIAL

Galvanized steel or 316 stainless steel

CERTIFICATIONS

UL Listed

PART # DESCRIPTION	DESCRIPTION	RING	KNOCKOUTS	CUBIC	MASTER
	DESCRIPTION	ТҮРЕ	SIDE CONDUIT	INCHES (CM ³)	QTY.
G19281-E	WITH KEYHOLE MOUNTING HOLES	WELDED	(8) 1/2"	13.0 (213.0)	25
G19281-ESS	316 STAINLESS STEEL	DRAWN	(8) 1/2"	13.0 (213.0)	25

4" X 2" HANDY/UTILITY BOX COVERS



G19290







Ð

LISTED



US

LISTED



G19350



BP0-19350



BP19350

G19420





G19390

G19470







G19290-SS

PART #	DESCRIPTION	MASTER QTY.
G19290	BLANK	100
G19430	1/2" KO CENTERED	100
G19530	(1) 1/2" – 3/4" & (1) OPEN 1/2" KO	25
G19380	DUPLEX	100
G19350	TOGGLE	100
BP0-19350	TOGGLE, OIL BURNER, RED	25
BP19350	TOGGLE, GAS BURNER, RED	25
G19470	DECORATOR & GFCI	100
G19390	.47" DIAMETER	25
G19320	1.406" DIAMETER	25
G19420	20A 1.594" DIAMETER	25
G19290-SS	BLANK, 316 STAINLESS STEEL	25

FEATURES

Captive cover screws

APPLICATIONS

 Handy box covers are used to close a 4" x 2" handy box or to attach a device(s) in a surface mount industrial or commercial setting

STANDARD MATERIAL

• Galvanized steel or 316 stainless steel

CERTIFICATIONS

UL, cULus Listed

4" X 2" OVERSIZED HANDY/UTILITY BOX

1-1/2" DEEP - WELDED WITH CONDUIT KNOCKOUTS



G20281



FEATURES

 Large, oversized design with additional height and width

APPLICATIONS

 Oversized handy utility boxes are used for convenience outlets, switches and small junction boxes in exposed work applications

 Additional height and width are perfect for large dimmer devices or large devices with side terminals

STANDARD MATERIAL

Galvanized steel

CERTIFICATIONS

UL Listed

PART #		KNOCH	CUBIC	MASTER	
	DESCRIPTION	SIDE CONDUIT	BOTTOM Conduit	INCHES (CM ³)	QTY.
G20281	RAISED GROUND	(8) 1/2"	(2) 1/2"	16.5 (270.4)	50

OVERSIZED HANDY/UTILITY COVERS 4-1/8"H X 2-1/2" W

US

LISTED









G20380

G20430

G20350



G20470



G20320

PART #	DESCRIPTION	MASTER QTY.
G20290	BLANK	25
G20430	1/2" KO CENTERED	25
G20380	DUPLEX	25
G20350	TOGGLE	25
G20470	DECORATOR & GFCI	25
G20320	1.406" DIAMETER	25

FEATURES • Capting

Captive cover screws

APPLICATIONS

- Oversized handy box covers are designed specifically to fix oversized handy boxes
- Various covers are available to accommodate a wide range for wiring device types and styles

STANDARD MATERIAL

Galvanized steel

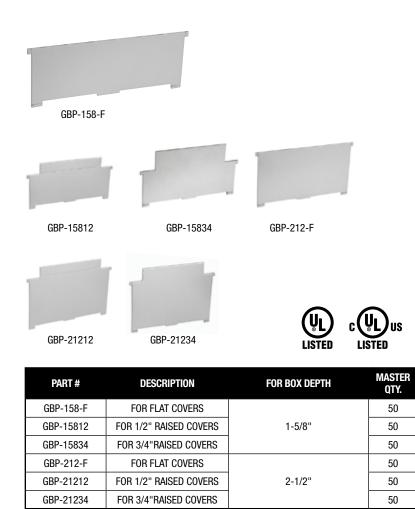
CERTIFICATIONS

UL, cULus Listed



GANG BOXES AND DEVICE PARTITIONS

ZINC PLATED STEEL



FEATURES

• Dividers create a shield between power and low voltage signals that prevents electrical interference and disturbance all the way up to the finished surface

APPLICATIONS

 Partitions/dividers are used to separate low voltage and electrical power devices when they are installed next to each other in a multi-gang box

STANDARD MATERIAL

Zinc plated steel

- CERTIFICATIONS
 - UL, cULus Listed (excludes 4, 5, 6 gang)

GANG BOXES WELDED WITH CONDUIT KNOCKOUTS





FEATURES

Concentric Knockouts

APPLICATIONS

- Multi-gang boxes are used when multiple electrical or low voltage devices must be mounted in one location
- They can also be used as large capacity junction boxes

STANDARD MATERIAL

Galvanized steel

CERTIFICATIONS

• UL Listed

	клоскоитs		DUTS	CUBIC	MASTER	
PART #	DESCRIPTION	DEPTH	SIDE CONDUIT	BOTTOM Conduit	INCHES (CM ³)	QTY.
GB-1582	2 GANG	1-5/8"	(12) 1/2" – 3/4"	(4) 1/2", (2) 3/4"	46.0 (753.8)	25
GB-1583	3 GANG	1-5/8"	(14) 1/2" – 3/4"	(6) 1/2", (4) 3/4"	58.5 (958.7)	20
GB-1584	4 GANG	1-5/8"	(16) 1/2" – 3/4"	(16) 1/2", (4) 3/4"	71.0 (1163.5)	20
GB-1585	5 GANG	1-5/8"	(18) 1/2" – 3/4"	(6) 1/2", (4) 3/4"	81.0 (1327.4)	10
GB-1586	6 GANG	1-5/8"	(20) 1/2" – 3/4"	(6) 1/2", (4) 3/4"	95.0 (1556.8)	5
GB-1587	7 GANG	1-5/8"	(22) 1/2" – 3/4"	(6) 1/2", (4) 3/4"	108.5 (1777.9)	5
GB-1588	8 GANG	1-5/8"	(24) 1/2" – 3/4"	(6) 1/2", (4) 3/4"	122.0 (1999.3)	5
GB-1589	9 GANG	1-5/8"	(26) 1/2" – 3/4"	(6) 1/2", (4) 3/4"	133.5 (2187.7)	5
GB-2122	2 GANG	2-1/2"	(12) 1/2" – 3/4"	(4) 1/2", (2) 3/4"	71.0 (1163.5)	25
GB-2122341	2 GANG	2-1/2"	(8) 3/4" – 1"& (4) 1/2" – 3/4"	(4) 1/2", (2) 3/4"	71.0 (1163.5)	25
GB-2123	3 GANG	2-1/2"	(14) 1/2" – 3/4"	(6) 1/2", (4) 3/4"	90.5 (1483.1)	20
GB-2123341	3 GANG	2-1/2"	(10) 3/4" – 1" & (4) 1/2" – 3/4"	(6) 1/2", (4) 3/4"	90.5 (1483.1)	20
GB-2124	4 GANG	2-1/2"	(16) 1/2" – 3/4"	(6) 1/2", (4) 3/4"	111.8 (1832.1)	20
GB-2124341	4 GANG	2-1/2"	(12) 3/4" – 1" & (4) 1/2" – 3/4"	(6) 1/2", (4) 3/4"	111.8 (1832.1)	20
GB-2125	5 GANG	2-1/2"	(18) 1/2" – 3/4"	(6) 1/2", (4) 3/4"	128.5 (2105.8)	10
GB-2125341	5 GANG	2-1/2"	(14) 3/4" – 1" & (4) 1/2" – 3/4"	(6) 1/2", (4) 3/4"	128.5 (2105.8)	10
GB-2126	6 GANG	2-1/2"	(20) 1/2" – 3/4"	(6) 1/2", (4) 3/4"	148.0 (2425.3)	5
GB-2126341	6 GANG	2-1/2"	(16) 3/4" – 1" & (4) 1/2" - 3/4"	(6) 1/2", (4) 3/4"	148.0 (2425.3)	5
GB-2127	7 GANG	2-1/2"	(22) 1/2" – 3/4"	(6) 1/2", (4) 3/4"	169.5 (2777.7)	5
GB-2127341	7 GANG	2-1/2"	(18) 3/4" – 1" & (4) 1/2" – 3/4"	(6) 1/2", (4) 3/4"	169.5 (2777.7)	5
GB-2128	8 GANG	2-1/2"	(24) 1/2" – 3/4"	(6) 1/2", (4) 3/4"	188.8 (3093.9)	5
GB-2128341	8 GANG	2-1/2"	(20) 3/4" – 1" & (4) 1/2" – 3/4"	(6) 1/2", (4) 3/4"	188.8 (3093.9)	5
GB-2129	9 GANG	2-1/2"	(26) 1/2" – 3/4"	(6) 1/2", (4) 3/4"	208.0 (3408.6)	5
GB-2129341	9 GANG	2-1/2"	(22) 3/4" – 1", (4) 1/2" – 3/4"	(6) 1/2", (4) 3/4"	208.0 (3408.6)	5



GANG BOXES

EXTENSION RINGS, WELDED WITH CONDUIT KNOCKOUTS



GBEX-1582

FEATURES

Concentric Knockouts


APPLICATIONS

- Multi-gang box extension rings are mounted to the same length existing box to provide additional wire capacity when needed
- Gang box extension rings save the installer time and money by eliminating the need to remove old boxes, connectors and devices when more wire capacity is required

STANDARD MATERIAL

Galvanized steel

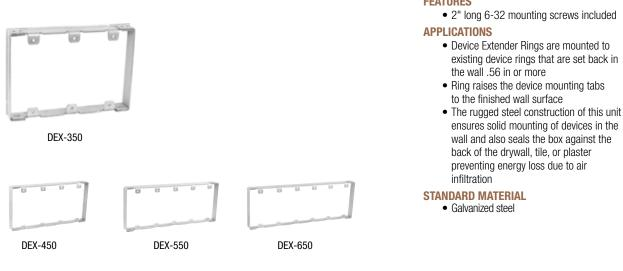
DADT #	PART # DESCRIPTION		KNOCKOUTS	CUBIC	MASTER
FANT#	DESCRIPTION	DEPTH	SIDE CONDUIT	INCHES (CM ³)	QTY.
GBEX-1582	2 GANG	-	(12) 1/2" – 3/4"	46.0 (753.8)	25
GBEX-1583	3 GANG		(14) 1/2" – 3/4"	58.5 (958.7)	20
GBEX-1584	4 GANG		(16) 1/2" – 3/4"	71.0 (1163.5)	20
GBEX-1585	5 GANG		(18) 1/2" – 3/4"	81.0 (1327.4)	10
GBEX-1586	6 GANG	1-5/8"	(20) 1/2" – 3/4"	95.0 (1556.8)	5
GBEX-1587	7 GANG		(22) 1/2" – 3/4"	108.5 (1777.9)	5
GBEX-1588	8 GANG	-	(24) 1/2" – 3/4"	122.0 (1999.3)	5
GBEX-1589	9 GANG		(26) 1/2" – 3/4"	133.5 (2187.7)	5
GBEX-2122	2 GANG		(12) 1/2" – 3/4"	71.0 (1163.5)	25
GBEX-2123	3 GANG		(14) 1/2" – 3/4"	90.5 (1483.1)	20
GBEX-2124	4 GANG		(16) 1/2" – 3/4"	111.8 (1832.1)	20
GBEX-2125	5 GANG	2-1/2"	(18) 1/2" – 3/4"	128.5 (2105.8)	10
GBEX-2126	6 GANG	2-1/2	(20) 1/2" – 3/4"	148.0 (2425.3)	5
GBEX-2127	7 GANG		(22) 1/2" – 3/4"	169.5 (2777.7)	5
GBEX-2128	8 GANG		(24) 1/2" – 3/4"	188.8 (3093.9)	5
GBEX-2129	9 GANG		(26) 1/2" – 3/4"	208.0 (3408.6)	5



GBEX-2127

GBEX-2128











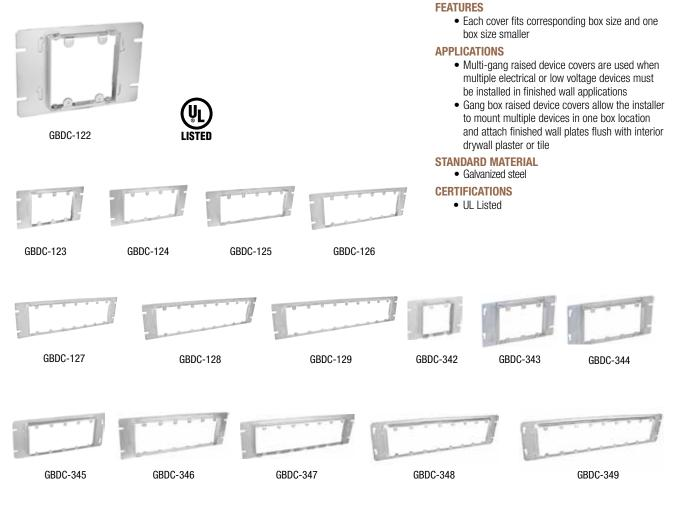


DEX-675

PART #	DESCRIPTION	DEPTH	MASTER QTY.
DEX-350	3 GANG		25
DEX-450	4 GANG	1/2"	20
DEX-550	5 GANG	1/2	20
DEX-650	6 GANG		10
DEX-375	3 GANG		5
DEX-475	4 GANG	3/4"	25
DEX-575	5 GANG	3/4	20
DEX-675	6 GANG		20

ensures solid mounting of devices in the

GANG BOXES NON-ADJUSTABLE DEVICE RINGS



PART #	DESCRIPTION	RAISED	CUBIC INCHES (CM ³)	MASTER QTY.
GBDC-122	2 GANG		8.0 (131.1)	25
GBDC-123	3 GANG		11.5 (188.5)	20
GBDC-124	4 GANG		14.8 (242.6)	10
GBDC-125	5 GANG	1 /01	17.5 (286.8)	10
GBDC-126	6 GANG	1/2"	20.3 (332.7)	10
GBDC-127	7 GANG		24.0 (393.3)	5
GBDC-128	8 GANG		26.8 (439.2)	5
GBDC-129	9 GANG		31.8 (521.2)	5
GBDC-342	2 GANG		11.0 (180.3)	20
GBDC-343	3 GANG		17.0 (278.58)	10
GBDC-344	4 GANG		21.5 (352.4)	10
GBDC-345	5 GANG	3/4"	26.0 (426.1)	10
GBDC-346	6 GANG	3/4	30.5 (499.9)	10
GBDC-347	7 GANG		36.0 (589.9)	5
GBDC-348	8 GANG		41.3 (676.8)	5
GBDC-349	9 GANG		46.3 (758.8)	5

GANG BOXES ADJUSTABLE DEVICE RINGS



AMR3



AMR4

PART #	DESCRIPTION	RAISED ADJUSTMENT	MASTER QTY.
AMR3	3 GANG	3/4" T0 1-1/2"	20
AMR4	4 GANG	5/4 10 1-1/2	5

FEATURES

 Design allows a perfect flush installation to finished surfaces, ensuring that devices are securely fastened and well grounded to rings

APPLICATIONS

- Adjustable raised device rings are used with mating multi-gang boxes
- Covers are used in ceilings, walls and floors when finished surface depth is unknown or in question

STANDARD MATERIAL

Galvanized steel

GANG BOXES STEP DOWN RINGS



GBSD-3150





GBSD-4150

GBSD-3250





GBSD-4250



GBSD-4350



GBSD-3175

GBSD-4375



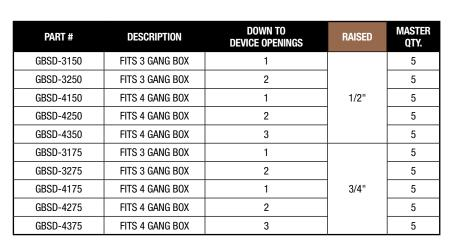
GBSD-3275



GBSD-4175



GBSD-4275



FEATURES

• Device opening is raised 1/2" for drywall and provides 6-32 mounting tabs

APPLICATIONS

 Allows larger multi gang boxes to be used when fewer devices are needed to complete installation

STANDARD MATERIAL

Galvanized steel

GANG BOXES FLAT COVERS

GBBC-2



PART #	DESCRIPTION	FITS BOX	FITS BOX NUMBER OF DEVICE OPENINGS	
GBBC-2		2 GANG		5
GBBC-3		3 GANG		5
GBBC-4		4 GANG		5
GBBC-5	BLANK	5 GANG		5
GBBC-6	DLAINK	6 GANG		1
GBBC-7		7 GANG		1
GBBC-8		8 GANG		1
GBBC-9		9 GANG		1
GBTC-2		2 GANG	2	5
GBTC-3		3 GANG	3	5
GBTC-4		4 GANG	4	5
GBTC-5	TOGGLE SWITCH	5 GANG	5	5
GBTC-6	10GGLE SWITCH	6 GANG	6	1
GBTC-7		7 GANG	7	1
GBTC-8		8 GANG	8	1
GBTC-9		9 GANG	9	1
GBGFI-2		2 GANG	2	5
GBGFI-3		3 GANG	3	5
GBGFI-4		4 GANG	4	5
GBGFI-5	DECORATOR	5 GANG	5	5
GBGFI-6	DECORATOR	6 GANG	6	1
GBGFI-7		7 GANG	7	1
GBGFI-8		8 GANG	8	1
GBGFI-9		9 GANG	9	1
GBDUP-2		2 GANG	2	5
GBDUP-3		3 GANG	3	5
GBDUP-4		4 GANG	4	5
GBDUP-5	DUPLEX OPENINGS	5 GANG	5	5
GBDUP-6		6 GANG	6	1
GBDUP-7		7 GANG	7	1
GBDUP-8		8 GANG	8	1
GBDUP-9		9 GANG	9	1

FEATURES

 Slotted mounting holes for quick installation and adjustment

APPLICATIONS


 Multi-gang box flat covers are used to cover electrical wires and connectors inside multi gang boxes

STANDARD MATERIAL

Galvanized steel

CERTIFICATIONS

• UL, cULus Listed



MASONRY BOX

NON-GANGABLE, 2-1/2" & 3-1/2" DEEP - WTH CONDUIT KNOCKOUTS



TB-125

TB-225

FEATURES

• Concentric combination Knockouts

APPLICATIONS

- Masonry boxes are used as a junction box or to secure a wiring device in masonry block construction
- 2-1/2" deep boxes are used in 4" block walls, 3-1/2" deep boxes are used in 6" or 8" block walls

STANDARD MATERIAL

Galvanized steel

- CERTIFICATIONS
 - UL Listed



TB-325

TB-425



TB-525



TB-625







TB-335




TB-435





			KNOCKO	DUTS	CUDIC	маетер
PART #	DESCRIPTION	BOX DEPTH	SIDE CONDUIT	BOTTOM Conduit	CUBIC INCHES (CM ³)	MASTER QTY.
TB-125	1 GANG		(6) 1/2" – 3/4"	(2) 1/2" – 3/4"	13.8 (226.2)	20
TB-225	2 GANG]	(8) 1/2" – 3/4"	(4) 1/2" – 3/4"	30.0 (491.7)	10
TB-325	3 GANG	0.1/0	(10) 1/2" – 3/4"	(6) 1/2" – 3/4"	45.0 (737.5)	10
TB-425	4 GANG	- 2-1/2"	(12) 1/2" – 3/4"	(8) 1/2" – 3/4"	59.0 (966.9)	5
TB-525	5 GANG		(14) 1/2" – 3/4"	(10) 1/2" – 3/4"	74.0 (1212.7)	5
TB-625	6 GANG]	(16) 1/2" – 3/4"	(12) 1/2" – 3/4"	92.0 (1507.7)	1
TB-135	1 GANG		(8) 1/2" – 3/4"	(2) 1/2" – 3/4"	21.0 (344.2)	20
TB-235	2 GANG		(12) 1/2" – 3/4"	(4) 1/2" – 3/4"	44.0 (721.1)	10
TB-335	3 GANG	2 1/2"	(16) 1/2" – 3/4"	(6) 1/2" – 3/4"	65.0 (1065.2)	10
TB-435	4 GANG	- 3-1/2"	(20) 1/2" – 3/4"	(8) 1/2" – 3/4"	87.0 (1425.7)	5
TB-535	5 GANG		(24) 1/2" – 3/4"	(10) 1/2" – 3/4"	108.0 (1769.8)	1
TB-635	6 GANG]	(28) 1/2" – 3/4"	(12) 1/2" – 3/4"	130.0 (2130.4)	1

MASONRY BOX NON-GANGABLE, 2-1/2" & 3-1/2" DEEP WITH CONDUIT KNOCKOUTS



			клоско	CUBIC	MASTER	
PART # DESCRIPTION		BOX DEPTH	SIDE CONDUIT	BOTTOM Conduit	INCHES (CM ³)	QTY.
CB-1250	1 GANG WITH MORTAR BRACKET		(6) 1/2" – 3/4"	(2) 1/2" – 3/4"	14.0 (229.5)	25
CB-2250	2 GANG WITH MORTAR BRACKET	2-1/2"	(8) 1/2" – 3/4"	(4) 1/2" – 3/4"	28.0 (459.0)	10
CB-3250	3 GANG WITH MORTAR BRACKET		(10) 1/2" – 3/4"	(6) 1/2" – 3/4"	42.0 (688.5)	10
CB-1350	1 GANG WITH MORTAR BRACKET		(6) 1/2" – 3/4"	(2) 1/2" – 3/4"	21.0 (344.2)	25
CB-2350	2 GANG WITH MORTAR BRACKET	3-1/2"	(8) 1/2" – 3/4"	(4) 1/2" – 3/4"	42.0 (688.4)	10
CB-3350	3 GANG WITH MORTAR BRACKET		(10) 1/2" – 3/4"	(6) 1/2" – 3/4"	63.0 (1032.6)	10

MASONRY BOX AND DEVICE PARTITIONS FOR NON – GANGABLE MASONRY BOXES





TBD-250

TBD-350

FEATURES

Made from non-conductive, plastic material

- APPLICATIONS
 - Masonry box partition is used to separate power and data within a multi gang masonry box

STANDARD MATERIAL

Galvanized steel

PART #	DESCRIPTION	FOR BOX DEPTH	MASTER QTY.
TBD-250	SNAP-IN MASONRY BOX DEVICE PARTITION	2-1/2"	50
TBD-350	SNAP-IN MASONRY BOX DEVICE PARTITION	3-1/2"	50

MASONRY BOX 3 GANG TOGGLE COVER



MBC3T

PART #	DESCRIPTION	MASTER QTY.
MBC3T	(6) 6-32 MOUNTING HARDWARE INCLUDED	25

FEATURES

- Made from unfinished, pre-Galvanized steel
- .43" cover height

APPLICATIONS

• Three device toggle switch cover fits all three gang masonry boxes (devices not included)

STANDARD MATERIAL

Galvanized steel

MASONRY BOX AND EXTENSION RINGS

1/2" & 3-1/2" DEEP - WITH CONDUIT KNOCKOUTS







TBX-225

TBX-325





TBX-425

TBX-525

TBX-335

FEATURES

- Concentric combination knockouts
- Extension 6-32 mounting hardware included

APPLICATIONS

- Masonry box extension rings are added to masonry boxes to increase wiring capacity and provide access for additional conduit runs and electrical wire
- Extension rings prevent the need to remove old conduit boxes and wiring from circuits when additional capacity is needed

STANDARD MATERIAL

Galvanized steel

CERTIFICATIONS

• UL Listed



TBX-135



TBX-435

TBX-535

DADT #	PART # DESCRIPTION	EXTENSION	KNOCKOUTS	CUBIC	MASTER
PART#		RING DEPTH	SIDE CONDUIT	INCHES (CM ³)	QTY.
TBX-125	1 GANG		(6) 1/2" – 3/4"	14.0 (229.5)	5
TBX-225	2 GANG		(8) 1/2" – 3/4"	28.0 (459.0)	5
TBX-325	3 GANG	2-1/2"	(10) 1/2" – 3/4"	42.0 (688.5)	5
TBX-425	4 GANG		(12) 1/2" – 3/4"	56.0 (918.0)	5
TBX-525	5 GANG		(14) 1/2" – 3/4"	70.0 (1147.5)	5
TBX-135	1 GANG	3-1/2"	(6) 1/2" – 3/4"	21.0 (344.2)	5
TBX-235	2 GANG		(8) 1/2" – 3/4"	42.0 (688.4)	5
TBX-335	3 GANG		(10) 1/2" – 3/4"	63.0 (1032.6)	5
TBX-435	4 GANG		(12) 1/2" – 3/4"	84.0 (1376.8)	5
TBX-535	5 GANG		(14) 1/2" – 3/4"	105.0 (1721.0)	5

MASONRY BOXES

GANGABLE, 2-1/2" & 3-1/2" DEEP - WITH CONDUIT KNOCKOUTS

FEATURES

- Concentric combination Knockouts
- Up-front ground provision on box face for easy ground installation
- 2 thru 10 gangs ship pre-ganged saving assembly time and labor cost

APPLICATIONS

- Masonry boxes are used as a junction box or to secure a wiring device in masonry block construction
- 2-1/2" deep boxes are used in 4" block walls, 3-1/2" deep boxes are used in 6" or 8" block walls
- Gangable masonry boxes allow installer to construct a box to hold multiple devices

STANDARD MATERIAL

Galvanized steel

CERTIFICATIONS

UL Listed

	DESCRIPTION	BOX DEPTH	KNOCI	KOUTS		MASTER QTY.
PART #			SIDE CONDUIT	BOTTOM Conduit	CUBIC INCHES (CM ³)	
TB-125-G	1 GANG	- 2-1/2" -	(6) 1/2" – 3/4"	(2) 1/2" – 3/4"	14.0 (229.5)	20
TB-225-G	2 GANG		(8) 1/2" – 3/4"	(4) 1/2" – 3/4"	28.0 (459.0)	10
TB-325-G	3 GANG		(10) 1/2" – 3/4"	(6) 1/2" – 3/4"	42.0 (688.5)	10
TB-425-G	4 GANG		(10) 1/2" – 3/4"	(8) 1/2" – 3/4"	56.0 (918.0)	5
TB-525-G	5 GANG		(14) 1/2" – 3/4"	(10) 1/2" – 3/4"	70.0 (1147.5)	5
TB-625-G	6 GANG		(16) 1/2" – 3/4"	(12) 1/2" – 3/4"	84.0 (1377.0)	1
TB-135-G	1 GANG	- 3-1/2"	(8) 1/2" – 3/4"	(2) 1/2" – 3/4"	21.0 (344.2)	20
TB-235-G	2 GANG		(12) 1/2" – 3/4"	(4) 1/2" – 3/4"	42.0 (688.4)	10
TB-335-G	3 GANG		(16) 1/2" – 3/4"	(6) 1/2" – 3/4"	63.0 (1032.6)	5
TB-435-G	4 GANG		(20) 1/2" – 3/4"	(8) 1/2" – 3/4"	84.0 (1376.8)	5
TB-535-G	5 GANG		(24) 1/2" – 3/4"	(10) 1/2" – 3/4"	105.0 (1721.0)	1
TB-635-G	6 GANG		(28) 1/2" – 3/4"	(12) 1/2" – 3/4"	126.0 (2065.2)	1



TB-125-G











TB-425-G



TB-525-G



TB-625-G





TB-235-G







TB-535-G

TB-135-G

TE



CONCRETE RINGS 2-1/2" & 3-1/2" DEEP - WITH CONDUIT KNOCKOUTS



0CR-200



0CR-500

0CR-400341



0CR-600

OCR-400FAN

0CR-300



0CR-400

0CR-300341



FEATURES

- Extra long external mounting tabs allow easy installation by nailing or screwing the boxes to wooden or steel concrete forms
- Knockouts are sealed against box surface to prevent concrete slurry and water from entering the box
- The top covers are removable allowing any before-pour work (sold separately)

APPLICATIONS

- Octagon concrete boxes are used in poured concrete construction
- They are installed on wooden or steel concrete forms, once the forms are removed the boxes and conduit are buried in concrete and the end is open to the room wall or ceiling, ready for wire pulling

STANDARD MATERIAL


· Galvanized steel

CERTIFICATIONS • UL Listed

PART #	DESCRIPTION	K.O. PATTERN FIG #		KNOCKOUTS	CUBIC	MASTER QTY.
			RING DEPTH	SIDE CONDUIT	INCHES (CM ³)	
0CR-200	1/2" & 3/4" K0'S	1	2"	(4) 1/2" & (4) 3/4"	24.5 (401.4)	10
0CR-250		1	2-1/2"	(4) 1/2" & (4) 3/4"	30.8 (504.7)	10
0CR-300		1	3"	(4) 1/2" & (4) 3/4"	37.0 (606.3)	10
0CR-350		2	3-1/2"	(8) 1/2" & (8) 3/4"	43.0 (704.6)	20
0CR-400		2	4"	(8) 1/2" & (8) 3/4"	49.3 (807.8)	5
0CR-500		2	5"	(8) 1/2" & (8) 3/4"	61.5 (1007.8)	5
0CR-600		2	6"	(8) 1/2" & (8) 3/4"	74.0 (1212.6)	5
0CR-300341		1	3"	(4) 3/4" & (4) 1"	37.0 (606.3)	10
0CR-350341	3/4" & 1" KO'S	2	3-1/2"	(8) 3/4" & (8) 1"	43.0 (704.6)	5
0CR-400341		3	4"	(8) 3/4" & (8) 1"	49.3 (807.8)	5

PART #	DECODIDION	RECOMMENDED MAX LOAD RATINGS		КО	KNOCKOUTS	CUBIC	MASTER
	DESCRIPTION	CEILING FAN (DYNAMIC) LBS.	FIXTURE (STATIC) LBS.	PATTERN FIG#	SIDE CONDUIT	INCHES (CM ³)	QTY.
OCR-400FAN	1/2" & 3/4" KO'S, CEILING FAN/LIGHT FIXTURE SUPPORT	35	75	2	49.3 (807.8)	(8) 1/2" & (8) 3/4"	5

CONCRETE RING COVERS



BLANK, PLENUM

50

*Not UL Listed

CBP-B-VT

FEATURES

 Keyhole mounting for easy installation and removal sold separately

APPLICATIONS

 Blank octagon concrete box covers are used to cover octagon concrete boxes when conduit knockouts are not needed

STANDARD MATERIAL

Galvanized steel

CERTIFICATIONS

UL, cULus Listed

CONCRETE RING ASSEMBLIES WITH GASKETED COVER & INSTALLED CONNECTORS

3-1/2" & 4" DEPTHS - WITH CONDUIT KNOCKOUTS



0CA35050





0CA40050



0CA35075

.

0CA40075

FEATURES

- Extra long external mounting tabs allow easy installation by nailing or screwing the boxes to wooden or steel concrete forms
- Solid leak-proof housing
- Rubber plugs seal unused connector holes

APPLICATIONS

- Octagon concrete boxes are used in poured concrete construction
- They are installed on wooden or steel concrete forms, once the forms are removed the boxes and conduit are buried in concrete and the end is open to the room wall or ceiling, ready for wire pulling

STANDARD MATERIAL

Galvanized steel

CERTIFICATIONS

From UL Listed components

PART #	DESCRIPTION	INSTALLED CONNECTORS	RING DEPTH	CUBIC INCHES (CM ³)	MASTER QTY.
0CA35050	GASKETED COVERS BOTH SIDES	(4) 1/2" SETSCREW	3-1/2"	43.0 (704.6)	10
0CA35075		(4) 3/4" SETSCREW	3-1/2"	43.0 (704.6)	10
0CA40050		(4) 1/2" SETSCREW	4"	49.3 (807.8)	10
0CA40075		(4) 3/4" SETSCREW	4"	49.3 (807.8)	10

4" SQUARE CONCRETE SLAB BOXES 3-1/2" DEEP - WELDED WITH CONDUIT KNOCKOUTS



52181-1/2-SPKR





52181-3/4-SPKR



52181-1-SPKR

52181-SPKRR



52181-3/4-SPKRR



FEATURES

- External tabs allow installer to nail/screw boxes to forms for stability during concrete pour
- · Labor saving design eliminates need to install extension rings to accommodate deeper devices

APPLICATIONS

• Concrete slab boxes are a perfect choice for deep devices, or life safety appliances such as speakers, strobes, and horns

STANDARD MATERIAL

Galvanized steel

- **CERTIFICATIONS**
 - UL Listed

DADT #	DECODIDITION	KNOC	KOUTS	CUBIC INCHES (CM ³)	MASTER
PART #	DESCRIPTION	SIDE CONDUIT	BOTTOM CONDUIT		QTY.
52181-1/2-SPKR		(8) 1/2"		50.0 (819.4)	10
52181-3/4-SPKR		(8) 3/4"		50.0 (819.4)	10
52181-SPKR	RAISED GROUND & FRONT TABS	(4) 1/2" & (4) 3/4"		50.0 (819.4)	10
52181-1-SPKR		(8) 1"		50.0 (819.4)	10
52181-SPKRR	RAISED GROUND, FRONT TABS, RED *	(8) 3/4"		50.0 (819.4)	10
52181-3/4-SPKRR		(8) 3/4"		50.0 (819.4)	10

*UL Listed components

4" SQUARE PLENUM BOXES 1-1/2" DEEP - DRAWN WITH CONDUIT KNOCKOUTS, PLENUM



52151-3/4-VT

52151-SVT



52151-SVTSS



FEATURES

- Drawn construction with airtight knockouts and mounting/nail holes
- Cover mounting screws included with plenum cover
- 316 stainless steel is used on corrosive applications
- Painted red boxes are used for life safety wireway identification

APPLICATIONS

- Plenum boxes are used in air-plenum wall or ceiling surfaces to install lighting fixtures, switches, receptacles or other outlet devices
- Square boxes are used to bring power to a number of electrical devices where multiple conductor runs are split in two or more directions

STANDARD MATERIAL

Galvanized steel

CERTIFICATIONS

UL Listed (From UL Listed components)

DADT #	DESCRIPTION	KNOC	KOUTS	CUBIC	MASTER
PART #		SIDE CONDUIT	BOTTOM CONDUIT	INCHES (CM ³)	QTY.
52151-3/4-VT	PLENUM, STANDARD	(8) 3/4"	(3) 1/2" & (2) 3/4"	21.0 (344.1)	50
52151-SVT	PLENUM, STANDARD	(8) 1/2" & (4) 3/4"	(3) 1/2" & (2) 3/4"	21.0 (344.1)	50
52151-SVTSS	PLENUM, 316 STAINLESS STEEL	(8) 1/2" & (4) 3/4"	(3) 1/2" & (2) 3/4"	21.0 (344.1)	50

4" SQUARE PLENUM BOXES 2-1/8" DEEP - DRAWN WITH CONDUIT KNOCKOUTS, PLENUM



52171-SBB







52171-1-VT

52171-3/4-VT

52171-SVT



52171-SVTRED



FEATURES

- Drawn construction with airtight knockouts and mounting/nail holes
- · Cover mounting screws included with plenum cover
- 316 stainless steel is used in corrosive applications
- · Painted red boxes are used for life safety wireway identification

APPLICATIONS

- Plenum boxes are used in air-plenum wall or ceiling surfaces to install lighting fixtures, switches, receptacles or other outlet devices
- Square boxes are used to bring power to a number of electrical devices where multiple conductor runs are split in two or more directions

STANDARD MATERIAL

• Galvanized steel or 316 stainless steel

CERTIFICATIONS

• UL Listed

PART #	DECODIDION	KNOCKOUTS		CUBIC	MASTER	
PARI #	DESCRIPTION	SIDE CONDUIT	BOTTOM CONDUIT	INCHES (CM ³)	QTY.	
52171-SBB	PLENUM, STANDARD, BLANK BOTTOM	(8) 1/2" & (4) 3/4"		30.3 (496.5)	25	
52171-3/4-VT	PLENUM, STANDARD	(8) 3/4"	(3) 1/2" & (2) 3/4"	30.3 (496.5)	25	
52171-3/4-1VT	PLENUM, STANDARD	(4) 3/4" & (4) 1"	(3) 1/2" & (2) 3/4"	30.3 (496.5)	25	
52171-1-VT	PLENUM, STANDARD	(8) 1"	(3) 1/2" & (2) 3/4"	30.3 (496.5)	25	
52171-SVT	PLENUM, STANDARD	(8) 1/2" & (4) 3/4"	(3) 1/2" & (2) 3/4"	30.3 (496.5)	25	
52171-SVTRED	PLENUM, RED *	(8) 1/2" & (4) 3/4"	(3) 1/2" & (2) 3/4"	30.3 (496.5)	25	
52171-SVTSS	PLENUM, 316 STAINLESS STEEL	(8) 1/2" & (4) 3/4"	(3) 1/2" & (2) 3/4"	30.3 (496.5)	50	

*UL Listed components

4" SQUARE PLENUM BOXES 3" DEEP - DRAWN WITH CONDUIT KNOCKOUTS, PLENUM

FEATURES Drawn construction with airtight knockouts and mounting/nail holes · Cover mounting screws included with plenum cover **APPLICATIONS** • Plenum boxes are used in air-plenum wall or ceiling surfaces to install lighting fixtures, switches, receptacles or other outlet device Square boxes are used to bring power to a number of electrical devices where multiple conductor runs are split in two or more directions 52181-SVT STANDARD MATERIAL Galvanized steel **CERTIFICATIONS** UL Listed

PART #	DESCRIPTION	KNOCKOUTS		CUBIC	MASTER
		SIDE CONDUIT	BOTTOM CONDUIT	INCHES (CM ³)	QTY.
52181-SVT	PLENUM, STANDARD	(8) 1/2" & (4) 3/4"	(3) 1/2"& (2) 3/4"	44.0 (721.1)	25

4" SQUARE PLENUM EXTENSION RINGS

1-1/2" DEEP - DRAWN OR WELDED WITH CONDUIT KNOCKOUTS PLENUM



53151-SVT



53151-SVTSS



FEATURES

- Drawn construction with airtight knockouts
- Bottom mounting slots allow a guick installation onto existing boxes
- 53C1-VT Plenum Sealing Ring must be ordered separately

APPLICATIONS

- Plenum extension rings are used in air-plenum wall or ceiling surfaces to install lighting fixtures, switches, receptacles or other outlet devices
- Extension rings are added to junction boxes to increase wiring capacity and provide access for additional conduit runs and electrical wire
- · Extension rings prevent the need to remove old conduit boxes and wiring from circuits when additional capacity is needed
- 316 stainless steel is used in corrosive applications

STANDARD MATERIAL Galvanized steel or 316 stainless steel

CERTIFICATIONS

UL Listed

PART #	DESCRIPTION	RING TYPE	KNOCKOUTS SIDE CONDUIT	CUBIC INCHES (CM ³)	MASTER QTY.
53151-SVT	PLENUM, STANDARD	DRAWN	(8) 1/2" & (4) 3/4"	21.0 (344.1)	50
53151-SVTSS	PLENUM, 316 STAINLESS STEEL	DRAWN	(8) 1/2" & (4) 3/4"	21.0 (344.1)	50

4" SQUARE PLENUM EXTENSION RINGS

2-1/8" DEEP - DRAWN OR WELDED WITH CONDUIT KNOCKOUTS, PLENUM

FEATURES

- Drawn construction with airtight knockouts
- Bottom mounting slots allow a quick installation onto existing boxes
- 53C1-VT Plenum Sealing Ring must be ordered separately

APPLICATIONS

- Plenum extension rings are used in air-plenum wall or ceiling surfaces to install lighting fixtures, switches, receptacles or other outlet devices
- Extension rings are added to junction boxes to increase wiring capacity and provide access for additional conduit runs and electrical wire
- Extension rings prevent the need to remove old conduit boxes and wiring from circuits when additional capacity is needed
- 316 stainless steel is used in corrosive applications

STANDARD MATERIAL

Galvanized steel or 316 stainless steel

• UL Listed





53171-SVTSS



PART #	DESCRIPTION	RING TYPE	KNOCKOUTS	CUBIC	MASTER QTY.
PART#			SIDE CONDUIT	INCHES (CM ³)	
53171-SVT	PLENUM, STANDARD	DRAWN	(8) 1/2" & (4) 3/4"	30.3 (496.5)	25
53171-SVTSS	PLENUM, 316 STAINLESS STEEL	DRAWN	(8) 1/2" & (4) 3/4"	30.3 (496.5)	25

BOXES AND COVERS

4" SQUARE PLENUM FLAT COVERS PLENUM



PART #	DESCRIPTION	MASTER QTY.
52C1-VT	PLENUM, STANDARD, GASKETED WITH 8-32 CAPTIVE SCREWS	25
53C1-VT	DOUBLE GASKETED RING FOR MOUNT OF PLENUM EXTENSIONS TO PLENUM BOX	25
52C1-VTRED	PLENUM, RED, GASKETED WITH 8-32 CAPTIVE SCREWS	25
52C6-VT-SS	PLENUM, 316 STAINLESS STEEL, GASKETED 1/2 KO WITH 8-32 CAPTIVE SCREWS	50

4" SQUARE PLENUM SWIVEL FIXTURE HANGERS

20° MAX SWING FROM VERTICAL, PLENUM





SC-50-VT

SC-50-VTSS



PART #	DESCRIPTION	FITS CONDUIT	MASTER QTY.
SC-50-VT	PLENUM STANDARD, GASKETED, TRADITIONAL TYPE	1/2" OR 3/4"	25
SC-50-VTSS	PLENUM, 316 STAINLESS STEEL, TRADITIONAL TYPE	1/2" OR 3/4"	25

FEATURES

- Keyhole slots allow for fast installation
- 316 stainless steel is used in corrosive applications


APPLICATIONS

- Plenum swivel fixture hangers are used to hang commercial or industrial lighting fixtures, security cameras, motion detectors, occupancy sensors and other electrical/electronic devices from overhead ceiling installations
- Perfect for plenum commercial or industrial applications where the pipe stem or fixture might be subjected to motion or vibration in corrosive applications

STANDARD MATERIAL

- Galvanized steel or 316 stainless steel
- CERTIFICATIONS
 - UL, cULus Listed

4–11/16" SQUARE PLENUM BOXES 1-1/2" DEEP - DRAWN WITH CONDUIT KNOCKOUTS, PLENUM



PART #	DESCRIPTION	KNUCKUUTS		CUBIC	MASTER
PART#		SIDE CONDUIT	BOTTOM CONDUIT	INCHES (CM ³)	QTY.
72151-SVT	PLENUM, STANDARD, FLAT BOTTOM	(8) 1/2" & (4) 3/4"	(3) 1/2" & (2) 3/4"	29.5 (483.3)	25

4–11/16" SQUARE PLENUM BOXES 2-1/8" DEEP - DRAWN WITH CONDUIT KNOCKOUTS, PLENUM



72171-3/4-VT







72171-1-VT

72171-3/4-1-VT





72171-1-1/4VT

72171-SVTRED



72171-SVT

72171-SVTSS

FEATURES

- · Drawn construction with airtight knockouts and mounting/nail holes
- · Cover mounting screws included with plenum cover

APPLICATIONS

- · Plenum boxes are used in air-plenum wall or ceiling surfaces to install lighting fixtures, switches, receptacles or other outlet devices
- Square boxes are used to bring power to a number of electrical devices where multiple conductor runs are split in two or more directions

STANDARD MATERIAL

· Galvanized steel or 316 stainless steel

CERTIFICATIONS

UL Listed

PART #	DECODIDION	KNO	CKOUTS	CUBIC M INCHES (CM ³)	MASTER
PARI #	DESCRIPTION	SIDE CONDUIT	BOTTOM CONDUIT		QTY.
72171-3/4-VT	PLENUM STANDARD, FLAT BOTTOM	(3) 1/2" & (2) 3/4"	(12) 3/4"	42.0 (688.2)	25
72171-3/4-1-VT	PLENUM STANDARD, FLAT BOTTOM	(3) 1/2" & (2) 3/4"	(6) 3/4" & (4) 1"	42.0 (688.2)	25
72171-1-VT	PLENUM STANDARD, FLAT BOTTOM	(3) 1/2" & (2) 3/4"	(8) 1"	42.0 (688.2)	25
72171-SVT	PLENUM STANDARD, FLAT BOTTOM	(3) 1/2" & (2) 3/4"	(8) 1/2" & (4) 3/4"	42.0 (688.2)	25
72171-1-1/4VT	PLENUM STANDARD, FLAT BOTTOM	(3) 1/2" & (2) 3/4"	(4) 1-1/4	42.0 (688.2)	25
72171-SVTRED	PLENUM, RED *	(3) 1/2" & (2) 3/4"	(8) 1/2" & (4) 3/4"	42.0 (688.2)	25
72171-SVTSS	PLENUM, 316 STAINLESS STEEL	(3) 1/2" & (2) 3/4"	(8) 1/2" & (4) 3/4"	42.0 (688.2)	25

*UL Listed components

4-11/16" SQUARE PLENUM EXTENSION RINGS

itə

73171-SVTSS

Ċ

73171-SVT

2-1/8" DEEP - DRAWN WITH CONDUIT KNOCKOUTS, PLENUM

FEATURES

- Drawn construction with airtight knockouts
- Bottom mounting slots allow a quick installation onto existing boxes
- 73C1-VT Plenum Sealing Ring must be ordered separately

APPLICATIONS

- Plenum swivel fixture hangers are used to hang commercial or industrial lighting fixtures, security cameras, motion detectors, occupancy sensors and other electrical/electronic devices from overhead ceiling installations
- Perfect for plenum commercial or industrial applications where the pipe stem or fixture might be subjected to motion or vibration in corrosive applications

STANDARD MATERIAL

Galvanized steel or 316 stainless steel

CERTIFICATIONS

UL Listed



PART #	DESCRIPTION	RING TYPE	KNOCKOUTS		MASTER
FANI#			SIDE CONDUIT	INCHES (CM ³)	QTY.
73171-SVT	PLENUM, STANDARD	DRAWN	(8) 1/2" & (4) 3/4"	43.0 (704.6)	25
73171-SVTSS	PLENUM, 316 STAINLESS STEEL	DRAWN	(8) 1/2" & (4) 3/4"	43.0 (704.6)	25

4-11/16" SQUARE PLENUM FLAT COVERS PLENUM



- UL Listed
- MASTER PART # DESCRIPTION QTY. 72C1-VT PLENUM. STANDARD. GASKETED WITH 8-32 CAPTIVE SCREWS 25 DOUBLE GASKETED RING FOR MOUNT OF 73C1-VT 25 PLENUM EXTENSIONS TO PLENUM BOX 72C1-VTRED PLENUM, RED, GASKETED WITH 8-32 CAPTIVE SCREWS* 25 72C6-VTSS PLENUM, 316 STAINLESS STEEL , 1/2" KO IN CENTER 50









*UL Listed components

4-11/16" SQUARE PLENUM SWIVEL FIXTURE HANGERS

20°MAX SWING FROM VERTICAL, PLENUM



SC-507511B-VT

SC-507511B-VTSS



FEATURES

- Keyhole slots allow for fast installation
- 316 stainless steel is used in corrosive applications separately

APPLICATIONS

- Plenum swivel fixture hangers are used to hang commercial or industrial lighting fixtures, security cameras, motion detectors, occupancy sensors and other electrical/electronic devices from overhead ceiling installations
- Perfect for plenum commercial or industrial applications where the pipe stem or fixture might be subjected to motion or vibration

• Galvanized steel or

- Galvanized steel or 316 stainless steel
 CERTIFICATIONS
 - UL. cULus Listed

PART #	DESCRIPTION	FITS CONDUIT)	MASTER QTY.
SC-507511B-VT	PLENUM, STANDARD, TRADITIONAL TYPE	1/2" OR 3/4"	10
SC-507511B-VTSS			10

4" ROUND PLENUM SWIVEL FIXTURE HANGERS

EARS 3-1/2" ON CENTER, PLENUM



SC-50R-VT



SC-50R-VTSS



FEATURES

- Keyhole slots allow for fast installation
- 316 stainless steel is used in corrosive applications separately

APPLICATIONS

- Plenum swivel fixture hangers are used to hang commercial or industrial lighting fixtures, security cameras, motion detectors, occupancy sensors and other electrical/electronic devices from overhead ceiling installations
- Perfect for plenum commercial or industrial applications where the pipe stem or fixture might be subjected to motion or vibration

STANDARD MATERIAL

Galvanized steel or 316 stainless steel

CERTIFICATIONS

• UL, cULus Listed

PART #	DESCRIPTION	FITS CONDUIT)	MASTER QTY.
SC-50R-VT	PLENUM, STANDARD, GASKETED, TRADITIONAL TYPE	1/2" OR 3/4"	25
SC-50R-VTSS	PLENUM, 316 STAINLESS STEEL, TRADITIONAL TYPE	1/2" OR 3/4"	10

4" OCTAGON PLENUM BOXES

1-1/2" DEEP - WITH CONDUIT KNOCKOUTS EARS 3-1/2" ON CENTER, PLENUM



54151-VT



54151-SVTSS



FEATURES

- Drawn construction with airtight knockouts and mounting/nail holes
- Cover mounting screws included with plenum cover
- 316 stainless steel is used on corrosive applications

APPLICATIONS

- Plenum boxes are used in air-plenum wall or ceiling surfaces to install lighting fixtures, switches, receptacles or other outlet devices
- Octagon boxes are used to install ceiling and wall lighting fixtures, fans, or convenience outlets and devices

STANDARD MATERIAL

Galvanized steel or 316 stainless steel

CERTIFICATIONS

UL Listed

PART #	DECODIDITION	KNOC	CUBIC	MASTER	
	DESCRIPTION	SIDE CONDUIT	BOTTOM CONDUIT	INCHES (CM ³)	QTY.
54151-VT	PLENUM, STANDARD	(4) 1/2"	(5) 1/2"	15.5 (254.0)	50
54151-SVTSS	PLENUM, 316 STAINLESS STEEL	(2) 1/2" & (2) 3/4"	(3) 1/2" & (2) 3/4"	15.5 (254.0)	50

4" OCTAGON PLENUM EXTENSION RINGS

1-1/2" DEEP - WITH CONDUIT KNOCKOUTS EARS 3-1/2" ON CENTER, PLENUM



55151-VT

1

55151-SVTSS

UL LISTED

FEATURES

- Drawn construction with airtight knockouts and mounting/nail holes
- Cover mounting screws included with plenum cover
- 55C1-VT Plenum Sealing Ring must be ordered separately
- 316 stainless steel is used on corrosive applications

APPLICATIONS

- Plenum octagon extension rings are added to plenum junction boxes to increase wiring capacity and provide access for additional conduit runs and electrical wire
- Extension rings prevent the need to remove old conduit boxes and wiring from circuits when additional capacity is needed


STANDARD MATERIAL

Galvanized steel or 316 stainless steel

- CERTIFICATIONS
 - UL Listed

PART #	PART # DESCRIPTION		CUBIC INCHES (CM ³)	MASTER QTY.	
55151-VT	PLENUM	(2) 1/2" & (2) 3/4"	15.5 (254.0)	50	
55151-SVTSS	PLENUM, 316 STAINLESS STEEL	(2) 1/2" & (2) 3/4"	15.5 (254.0)	50	

2-1/8" DEEP - WITH CONDUIT KNOCKOUTS, EARS 3-1/2" ON CENTER



4" OCTAGON PLENUM FLAT COVERS



DESCRIPTION

PLENUM, STANDARD, WITH GASKET

PLENUM, STANDARD, DOUBLE GASKET SEALING RING

PLENUM, 316 STAINLESS STEEL , 1/2" CENTER KO

FEATURES

- Keyhole mounting holes for easy installation
- Pre-installed gasket on inside of cover
- Captive cover mounting screws

APPLICATIONS

- Plenum flat blank covers are used to enclose plenum box wiring and provide a means for access when future conduit runs are required
- 55C1-VT must be used to join a plenum octagon box with plenum extension ring

STANDARD MATERIAL

Galvanized steel or 316 stainless steel

CERTIFICATIONS

MASTER

QTY.

25

10

50

UL, cULus Listed

PART #

54C1-VT

55C1-VT

54C6-VTSS

1-1/2" DEEP - DRAWN OR WELDED WITH CONDUIT KNOCKOUTS



52151-SVTRED





52151-RED

52151-3/4RED



FEATURES

 Red junction boxes are installed in walls or ceilings for lighting fixtures, switches, receptacles or other outlet devices for fire alarm and life safety circuit runs

APPLICATIONS

- Red junction boxes are installed in walls or ceilings for lighting fixtures, switches, receptacles or other outlet devices for fire alarm and life safety circuit runs
- Square boxes are used to bring power to a number of electrical devices where multiple conductor runs are split in two or more directions

STANDARD MATERIAL

Powder coated galvanized steel

PART #	DESCRIPTION	BOX TYPE	KNOCKOUTS		CUBIC	MASTER
PART#		DUATIFE	SIDE CONDUIT	BOTTOM CONDUIT	INCHES (CM ³)	QTY.
52151-SVTRED	PLENUM, RED *	DRAWN	(8) 1/2" & (4) 3/4"	(3) 1/2" & (2) 3/4"	21.0 (344.1)	50
52151-RED	RAISED GROUND, ECCENTRIC KO'S, RED	WELDED	(6) 1/2" & (6) 1/2" – 3/4"	(3) 1/2" & (2) 3/4"	21.0 (344.1)	50
52151-3/4RED	RAISED GROUND, RED *	WELDED	(8) 3/4"	(3) 1/2" & (2) 3/4"	21.0 (344.1)	50

2-1/8" DEEP - DRAWN OR WELDED WITH CONDUIT KNOCKOUTS



521	71-OWRED	



52151-SVTRED

52171-1RED

DADT #	DESCRIPTION		KNOC	KOUTS	CUBIC	MASTER
PART #		BOX TYPE	SIDE CONDUIT	BOTTOM CONDUIT	INCHES (CM ³)	QTY.
52171-SVTRED	PLENUM, RED	DRAWN	(8) 1/2" & (4) 3/4"	(3) 1/2" & (2) 3/4"	30.3 (496.5)	25
52171-RED	RAISED GROUND, RED	WELDED	(6) 1/2" & (6) 1/2" – 3/4"	(2) 1/2" & (2) 3/4"	30.3 (496.5)	24
52171-0WRED	OLD WORK WITH EARS & CLIPS, RED*	WELDED	(6) 1/2" & (6) 1/2" – 3/4"	(2) 1/2" & (2) 3/4"	30.3 (496.5)	25
52171-3/4RED	RAISED GROUND, RED	WELDED	(8) 3/4"	(2) 1/2" & (2) 3/4"	30.3 (496.5)	25
52171-1RED	RAISED GROUND, RED*	WELDED	(8) 1"	(2) 1/2" & (2) 3/4"	30.3 (496.5)	25

*UL Listed components

2-1/8" DEEP - WELDED WITH CONDUIT KNOCKOUTS



PART # DESCRIPTION		BRACKET	KNOCKOUTS		CUBIC	MASTER
PARI #	DESCHIFTION	TYPE	SIDE CONDUIT	BOTTOM CONDUIT	INCHES (CM ³)	QTY.
52171-FRED	FLAT, STUD SIDE MOUNT, RED	F	(4) 1/2" & (5) 1/2" – 3/4"	(3) 1/2" & (2) 1/2" – 3/4"	30.3 (496.5)	25

3-1/2" DEEP - WELDED WITH CONDUIT KNOCKOUTS



52181-RED



52181-0WRED



FEATURES

 Boxes are painted red to easily distinguish them as fire alarm and life safety circuits

APPLICATIONS

- Red junction boxes are installed in walls or ceilings for lighting fixtures, switches, receptacles or other outlet devices for fire alarm and life safety circuit runs
- Square boxes are used to bring power to a number of electrical devices where multiple conductor runs are split in two or more directions

STANDARD MATERIAL

- Powder coated galvanized steel
- CERTIFICATIONS
 - UL Listed

PART #	DESCRIPTION	KNOC	KOUTS	CUBIC	MASTER
FANT#	DESCRIPTION	SIDE CONDUIT	BOTTOM CONDUIT	INCHES (CM ³)	QTY.
52181-RED	RAISED GROUND, CONCENTRIC KO'S, RED	(4) 1/2" – 3/4" & (2) 3/4" & (2) 1"	(2) 1/2" & (2) 3/4"	50.0 (918.4)	10
52181-0WRED	OLD WORK WITH EARS & CLIPS, RED*	(8) 1/2" & (4) 1/2" – 3/4"	(3) 1/2" & (2) 1/2" – 3/4"	50.0 (918.4)	10

*UL Listed components

4" SQUARE BRACKETED LIFE SAFETY BOXES

3-1/2" DEEP - WELDED WITH CONDUIT KNOCKOUTS



PART # DESCRIPTION		BRACKET	KNOC	KOUTS	CUBIC	MASTER
PART # DESCRIPTION TYPE	TYPE	SIDE CONDUIT	BOTTOM CONDUIT	INCHES (CM ³)	QTY.	
52181-FRED	FLAT, STUD SIDE MOUNT, Concentric Ko's, red	F	(5) 1/2" & (5) 1/2" – 3/4"	(2) 1/2" & (2) 3/4"	30.3 (496.5)	10

4" DEEP - WELDED WITH CONDUIT KNOCKOUTS



52191-RED



52191-0WRED



FEATURES

 Boxes are painted red to easily distinguish them as fire alarm and life safety circuits

APPLICATIONS

- Red junction boxes are installed in walls or ceilings for lighting fixtures, switches, receptacles or other outlet devices for fire alarm and life safety circuit runs
- Square boxes are used to bring power to a number of electrical devices where multiple conductor runs are split in two or more directions

STANDARD MATERIAL

- Powder coated galvanized steel
- CERTIFICATIONS
 - UL Listed

PART #	DESCRIPTION	KNOC	KOUTS	CUBIC	MASTER
FANT#	DESCRIPTION	SIDE CONDUIT	BOTTOM CONDUIT	INCHES (CM ³)	QTY.
52191-RED	RAISED GROUND, CONCENTRIC KO'S, RED	(4) 1/2" – 3/4" & (2) 3/4" & (2) 1"	(2) 1/2" & (2) 3/4"	56.0 (917.7)	10
52191-0WRED	OLD WORK WITH EARS & CLIPS, CONCENTRIC KO'S, RED*	(6) 1/2" & (6) 1/2" – 3/4"	(2) 1/2", & (2) 3/4"	56.0 (917.7)	10

*UL Listed components

4" SQUARE BRACKETED LIFE SAFETY BOXES

4" DEEP - WELDED WITH CONDUIT KNOCKOUTS



FEATURES

 Boxes are painted red to easily distinguish them as fire alarm and life safety circuits

APPLICATIONS

- Red junction boxes are installed in walls or ceilings for lighting fixtures, switches, receptacles or other outlet devices for fire alarm and life safety circuit runs
- Square boxes are used to bring power to a number of electrical devices where multiple conductor runs are split in two or more directions

STANDARD MATERIAL

Powder coated galvanized steel

CERTIFICATIONS

UL Listed

PART #	DESCRIPTION	BRACKET TYPE	KNOCKOUTS		CUBIC	MASTER
PARI # DESCI	DESCRIPTION	RIPTION BRACKET ITPE	SIDE CONDUIT	BOTTOM CONDUIT	INCHES (CM ³)	QTY.
52191-FRED	FLAT, STUD SIDE MOUNT, CONCENTRIC KO'S, RED	F	(5) 1/2" & (5) 1/2" – 3/4"	(2) 1/2" & (2) 3/4"	56.0 (917.7)	10

4" SQUARE LIFE SAFETY EXTENSION RINGS

1-1/2" DEEP - WELDED WITH CONDUIT KNOCKOUTS



53151-RED



53151-3/4RED



FEATURES

• Extension rings are painted red to distinguish them as fire alarm circuits

APPLICATIONS

- Red extension rings are added to junction boxes to increase wiring capacity and provide access for additional conduit runs and electrical wire
- Extension rings prevent having to remove old conduit boxes and wiring from circuits when additional wiring is needed

STANDARD MATERIAL

- Powder coated galvanized steel
- CERTIFICATIONS
 - UL Listed

PART #	DESCRIPTION	RING TYPE	KNOCKOUTS Side conduit	CUBIC INCHES (CM ³)	MASTER QTY.
53151-RED	EXTENSION RING, CONCENTRIC KO'S, RED	WELDED	(6) 1/2" & (6) 1/2" – 3/4"	21.0 (344.1)	50
53151-3/4RED	EXTENSION RING, RED*	WELDED	(8) 3/4"	21.0 (344.1)	50

*UL Listed components

2-1/8" DEEP - DRAWN OR WELDED WITH CONDUIT KNOCKOUTS



53171-RED

UL

FEATURES

• Extension rings are painted red to distinguish them as fire alarm circuits

APPLICATIONS

- Red extension rings are added to junction boxes to increase wiring capacity and provide access for additional conduit runs and electrical wire
- Extension rings prevent having to remove old conduit boxes and wiring from circuits when additional wiring is needed

STANDARD MATERIAL

Powder coated galvanized steel

CERTIFICATIONS

UL Listed

PART #	DESCRIPTION	RING TYPE	KNOCKOUTS SIDE CONDUIT	CUBIC INCHES (CM ³)	MASTER QTY.
53171-RED	EXTENSION RING, CONCENTRIC KO'S, RED	WELDED	6) 1/2" & (6) 1/2" – 3/4"	30.3 (496.5)	25

4" SQUARE LIFE SAFETY FLAT COVERS



52C1-RED







PART #	DESCRIPTION	MASTER QTY.
52C1-RED	BLANK, RED	50
52C1-VTRED	PLENUM GASKETED WITH 8-32 CAPTIVE SCREWS, RED	25

FEATURES

Covers are painted red to make them easily detectable as fire alarm or life safety circuits

APPLICATIONS

 Red flat blank covers are used to cover fire alarm box wiring and provide a means for access when future conduit runs are required

STANDARD MATERIAL

Powder coated galvanized steel

CERTIFICATIONS

UL, cULus Listed

4–11/16" SQUARE LIFE SAFETY BOXES 2-1/8" DEEP - DRAWN WITH CONDUIT KNOCKOUTS



72171-RED



72171-SVTRED



72171-1RED



FEATURES

 Boxes are painted red to easily distinguish them as fire alarm and life safety circuits

APPLICATIONS

- Red junction boxes are installed in walls or ceilings for lighting fixtures, switches, receptacles or other outlet devices for fire alarm and life safety circuit runs
- Square boxes are used to bring power to a number of electrical devices where multiple conductor runs are split in two or more directions

STANDARD MATERIAL

Powder coated galvanized steel

- CERTIFICATIONS
 - UL Listed (From UL Listed components)

PART #	DESCRIPTION	KNOCKOUTS		CUBIC	MASTER	
FANI#	DESCRIPTION	SIDE CONDUIT	BOTTOM CONDUIT	INCHES (CM ³)	QTY.	
72171-RED	RAISED GROUND, CONCENTRIC KO'S, RED	(6) 1/2" & (6) 1/2" – 3/4"	(2) 1/2" & (2) 3/4"	42.0 (688.2)	25	
72171-SVTRED	PLENUM, RED	(8) 1/2" & (4) 3/4"	(3) 1/2" & (2) 3/4"	42.0 (688.2)	25	
72171-3/4RED	FLAT BOTTOM, RED	(12) 3/4"	(2) 1/2" & (2) 3/4"	42.0 (688.2)	25	
72171-1RED	RAISED GROUND, RED	(12) 1"	(2) 1/2" & (2) 3/4"	42.0 (688.2)	25	

4-11/16" SQUARE BOXES FOR FIRE ALARMS

2-1/8" DEEP - WELDED WITH CONDUIT KNOCKOUTS



82171-RD

82171-WH



FEATURES

• Boxes are painted red to easily distinguish them as fire alarm and life safety circuits

APPLICATIONS

- Red junction boxes are installed in walls or ceilings for lighting fixtures, switches, receptacles or other outlet devices for fire alarm and life safety circuit runs
- Square boxes are used to bring power to a number of electrical devices where multiple conductor runs are split in two or more directions

STANDARD MATERIAL

Powder coated galvanized steel

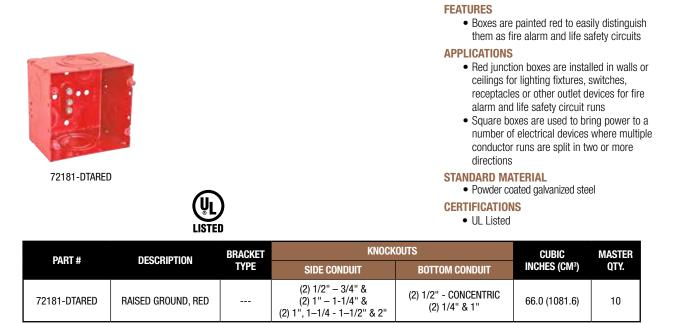
CERTIFICATIONS

UL Listed

PART # DESCRIPTION		KNOCKOUTS		CUBIC	MASTER
PARI #	DESCRIPTION	SIDE CONDUIT	BOTTOM CONDUIT	INCHES (CM ³)	QTY.
82171-RD	FLAT BOTTOM, 4 MOUNTING EARS, RED	(10) 1/2" – 3/4" & (2) 1"	(3) 1/2" & (2) 3/4"	42.0 (688.2)	25
82171-WH	FLAT BOTTOM, 4 MOUNTING EARS, WHITE	(10) 1/2" – 3/4" & (2) 1"	(3) 1/2" & (2) 3/4"	42.0 (688.2)	25

4-11/16" SQUARE BOXES FOR DATA CABLE

3" DEEP - WELDED WITH CONDUIT KNOCKOUTS



4-11/16" SQUARE LIFE SAFETY EXTENSION RINGS

2-1/8" DEEP - DRAWN WITH CONDUIT KNOCKOUTS



PART #	DESCRIPTION	RING TYPE	KNOCKOUTS	CUBIC	MASTER
FANI#	DESCRIPTION	ning TIFE	SIDE CONDUIT	INCHES (CM ³)	QTY.
73171-RED	STANDARD EXTENSION RING, CONCENTRIC KO'S, RED	DRAWN	((6) 1/2" & (6) 1/2" – 3/4"	43.0 (704.6)	25

4-11/16" SQUARE LIFE SAFETY FLAT COVERS



72C1-RED



72C1-VTRED



PART #	DESCRIPTION	MASTER QTY.
72C1-RED	BLANK, RED	50
72C1-VTRED	PLENUM GASKETED WITH 8-32 CAPTIVE SCREWS, RED*	25

*UL Listed components

FEATURES

 Covers are painted red to make them easily detectable as fire alarm or life safety circuits

APPLICATIONS

 Red flat blank covers are used to cover fire alarm box wiring and provide a means for access when future conduit runs are required

STANDARD MATERIAL

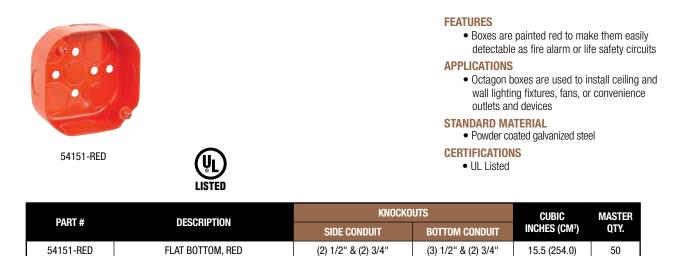
Powder coated galvanized steel

CERTIFICATIONS

• UL, cULus Listed

4" OCTAGON LIFE SAFETY BOXES

1-1/2" DEEP - WITH CONDUIT KNOCKOUTS, EARS 3-1/2" ON CENTER



2-1/8" DEEP - WITH CONDUIT KNOCKOUTS, EARS 3-1/2" ON CENTER



54171-RED



FEATURES

 Boxes are painted red to make them easily detectable as fire alarm or life safety circuits

APPLICATIONS

 Octagon boxes are used to install ceiling and wall lighting fixtures, fans, or convenience outlets and devices

STANDARD MATERIAL

Powder coated galvanized steel

CERTIFICATIONS

UL Listed

0	
ice	
100	

PART #	DESCRIPTION	KNOCKOUTS		CUBIC	MASTER
PART#	DESCRIPTION	SIDE CONDUIT	BOTTOM CONDUIT	INCHES (CM ³)	QTY.
54171-RED	FLAT, CONCENTRIC KO'S, RED	(2) 1/2" & (2) 1/2" - 3/4"	(3) 1/2" & (2) 3/4"	21.5 (352.3)	25

4" OCTAGON LIFE SAFETY EXTENSION RINGS

1-1/2" DEEP - WITH CONDUIT KNOCKOUTS, EARS 3-1/2" ON CENTER



FEATURES

 Extension rings are painted red to distinguish them as fire alarm circuits

APPLICATIONS

- Octagon extension rings are added to junction boxes to increase wiring capacity and provide access for additional conduit runs and electrical wire
- Extension rings prevent the need to remove old conduit boxes and wiring from circuits when additional capacity is needed

STANDARD MATERIAL

Powder coated galvanized steel

CERTIFICATIONS

• Uses UL Listed components

PART # DESCRIPTION		KNOCKOUTS	CUBIC	MASTER
FADI#	DESCRIPTION	SIDE CONDUIT	INCHES (CM ³)	QTY.
55151-RED	STANDARD EXTENSION RING, RED	(6) 1/2" & (2) 3/4"	15.5 (254.0)	50

2-1/8" DEEP - WITH CONDUIT KNOCKOUTS EARS 3-1/2" ON CENTER



55171-RED

FEATURES

 Extension rings are painted red to distinguish them as fire alarm circuits

APPLICATIONS

- Octagon extension rings are added to junction boxes to increase wiring capacity and provide access for additional conduit runs and electrical wire
- Extension rings prevent the need to remove old conduit boxes and wiring from circuits when additional capacity is needed

STANDARD MATERIAL

Powder coated galvanized steel

CERTIFICATIONS

Uses UL Listed components

PART #	DESCRIPTION	KNOCKOUTS SIDE CONDUIT	CUBIC INCHES (CM ³)	MASTER QTY.
55171-RED	STANDARD EXTENSION RING, RED	(2) 1/2" & (2) 3/4"	21.5 (352.3)	25

4" OCTAGON LIFE SAFETY FLAT COVERS



FEATURES

 Covers are painted red to make them easily detectable as fire alarm or life safety circuits

APPLICATIONS

 Red flat blank covers are used to cover fire alarm box wiring and provide a means for access when future conduit runs are required

STANDARD MATERIAL

Powder coated galvanized steel

CERTIFICATIONS

• From UL Listed components

PART #	DESCRIPTION	MASTER QTY.
54C1-RED	BLANK, NO KO, RED	50

4" ROUND LIFE SAFETY RING

FIXTURE RINGS, FIXTURE EARS 2-3/4" ON CENTER



54C3-RED

FEATURES

 Covers are painted red to make them easily detectable as fire alarm or life safety circuits

APPLICATIONS

• 4" round raised fixture rings are used to mount a light fixture in a ceiling or on wall

STANDARD MATERIAL

Powder coated galvanized steel

CERTIFICATIONS

• From UL Listed components

PART #	DESCRIPTION	RAISED	CUBIC INCHES (CM ³)	MASTER QTY.
54C3-RED	FOR DRYWALL, RED	1/2"	3.3 (54.1)	25

FIRE STOP CAULK





PART #	DESCRIPTION	MASTER QTY.
FSCLK10	10.3 OZ. CAULK TUBE	1

FEATURES

10.3 oz. caulk tube

APPLICATIONS

- Fire stop caulk is a low cost noncombustible material that is used to fill the space around wires, pipes, ducts and other mechanical items penetrating steel and wood framed residential construction
- Fire stop caulk fulfills fire blocking requirements for resuming the integrity of non-rated penetrations through ceiling and floor openings

CERTIFICATIONS

Uses UL Listed

FIRE STOP PUTTY PAD







PART #	DESCRIPTION	MASTER QTY.
FSPAD	7" X 7" X 1/8"	1

FEATURES

- In fire conditions, the pads expand to form and intumescent char that encloses the electrical box and seals off any openings that may allow the spread of flame, smoke, and toxic gases
- Putty Pad is tested to ASTM-E90, has a STC Rating of 49, and a intumescent activation of 220° Fahrenheit

APPLICATIONS

- Fire stop putty pads are designed to protect electrical outlet boxes
- Pads are applied to the backside of electrical boxes to maintain the integrity of 1 & 2 hour fire rated gypsum walls
- Applications include in multi-family and commercial construction

CERTIFICATIONS

UL Listed

FIRE STOP EXPANSION FOAM





FEATURES

- Type V, one and two-family residential construction
- Foam has been tested [er ASTM-E814 (Modified) as an alternative fire blocking material and meets the International Residential Code standards for fire blocking penetrations in Type V Residential Construction
- Air Freight Shipping May be Restricted

APPLICATIONS

 Fire blocking foam is a one-component, poly urethane based insulating foam sealant used to fill the annular space around vents, pipes, ducts, cables, and wires at ceiling and floor level in non-rated

CERTIFICATIONS

UL Listed

SIMFABTM BAR




SPD0



SPD0P2

SPD0D2



SPDOP





FEATURES

- Open design allows full access to interior of boxes
- Boxes slide freely along rail for perfect positioning every time
- Power boxes feature pre–installed, 8" 12 GA ground lead
- SPD1 includes single device 5/8" raised mud rings
- Rigid design eliminated the need for a farside support

APPLICATIONS

 Southwire SIMFab[™] BAR bracket system allows the installer to easily position and adjust electrical boxes and mud rings between studs

STANDARD MATERIAL

- Galvanized steel
- CERTIFICATIONS
 - UL Listed

		KNOCKOUT	CUBIC	MASTER	
PART #	DESCRIPTION	DATA Top/Bottom	POWER TOP/BOTTOM	INCHES (CM ³)	QTY.
SPD0	BAR + 1 POWER BOX, 1 DATA BOX	(2) 3/4 & 1 (\2) 1–1/4 & 1	(6) 1/2 & 3/4	42.0 (688.2)	10
SPD0P2	BAR + 2 POWER BOXES		(6) 1/2 & 3/4	42.0 (688.2)	10
SPD0D2	BAR + 2 DATA BOXES	(2) 3/4 & 1 (2) 1-1/4 & 1		42.0 (688.2)	10
SPDOP	BAR + 1 POWER BOX		(6) 1/2 & 3/4	42.0 (688.2)	10
SPD0D	BAR + 1 DATA BOX	(2) 3/4 & 1 (2) 1–1/4 & 1		42.0 (688.2)	10
SPD1	Bar + 1 Power Box, data Box, 1-device 5/8" Raised Mudrings on Both	(2) 3/4 & 1 (2) 1–1/4 & 1	(6) 1/2 & 3/4	42.0 (688.2)	10



FRONT VIEW OF SPDO

PRE-INSTALLED POWER/ DATA COMBINATION OF BOXES

PRE-INSTALLED 8" 12 GA GROUNDING PIGTAIL

LARGE CAPACITY 4-11/16", 2-1/8" DEEP SQUARE BOXES




BAR 24" TO 16" Adjustability

QUICK AND EASY BOX ADJUSTMENT ALONG BRACKET FACE

TOP VIEW OF SPDO

DATA BOX ¾" & 1" AND 1" & 1-1/4" KNOCKOUTS




POWER BOX 1/2" & 3/4" KNOCKOUTS

BOXES FULLY ADJUSTABLE, LEFT TO RIGHT

SOUTHWIRE SIMFab [™] BAR+ BOX ASSEMBLIES						
PART #	DESCRIPTION	BOX CU. IN. Capacity	MASTER QTY.			
SPDO	BAR + 1 POWER BOX, 1 DATA BOX	42.0	10			
SPD0P2	BAR + 2 POWER BOXES	42.0	10			
SPD0D2	BAR + 2 DATA BOXES	42.0	10			
SPD0P	BAR + 1 POWER BOX	42.0	10			
SPD0D	BAR + 1 DATA BOX	42.0	10			
SPD1	BAR + 1 POWER BOX, DATA BOX, 1-DEVICE 5/8" RAISED MUDRINGS ON BOTH	42.0	10			

FAR SIDE BOX SUPPORTS





PART #	DESCRIPTION	MASTER QTY.
ABS	FOR 4" WALL CAVITY, SNAP ON TO BOX EDGE	100
ABS6	FOR 6" WALL CAVITY, SNAP ON TO BOX EDGE	100

GROUND SCREWS GREEN





GSST

PART #	THREAD SIZE	SCREW LENGTH	MATERIAL	MASTER QTY.
GS	10-32	3/8"	GREEN PASSIVATED	100
GSST*	10-32	3/8"	GREEN PASSIVATED	100

*Self-Tapping, Tri-Drive Hex Washer Head

GROUND WIRE BOX CLIP GREEN



GC

PART #	DESCRIPTION	LENGTH	MASTER QTY.
GC	SNAPS ON TO BOX EDGE	1/4"	100

FEATURES

- Far side box support brackets are designed to hold boxes rigid in metal stud walls when devices are installed
- Snap-on design for easy installation

APPLICATIONS

- Far side box support brackets are used for 1-1/2" and 2-1/8" deep 4" and 4-11/16" deep boxes
- Supports are also used to keep boxes from twisting back into wall cavities during drywall construction

STANDARD MATERIAL

Galvanized steel

FEATURES

- The head on the grounding screws is compatible with Hex, Phillips, slotted and #2 Robertson drive styles
- Hole-finding designed screw tip

APPLICATIONS

 Southwire combination grounding screws are used in electrical boxes and on electrical devices for connecting ground conductors

STANDARD MATERIAL

Steel

FEATURES

Quick-install, snap on design secure wire to box

APPLICATIONS

- 1/4" grounding clips are used on #14 and 16 solid wires to provide a safe secure bonding to box
- STANDARD MATERIAL

Steel

GREEN PIGTAIL WITH SLOTTED HEX GROUND SCREW







FEATURES

 Plated green to ensure proper identification

APPLICATIONS

 Use to ground receptacles to steel boxes

STANDARD MATERIAL

Copper wire/zinc plated ground screw

PART #	SIZE	INNER QTY.	MASTER QTY.	WEIGHT/ CASE (LBS.)	A	В
50	7" 14GA. SOLID GREEN	100	1000	23	7"	10-32 x 3/8"
49	7-1/2" 12GA. SOLID GREEN	100	1000	24	7-1/2"	10-32 x 3/8"
49L	10" 12GA. SOLID GREEN	100	1000	32	10"	10-32 x 3/8"
49XL	7" 12GA. SOLID GREEN	100	800	28	12"	10-32 x 3/8"
50A	7-1/2" 10GA. SOLID GREEN	100	100	30	7-1/2"	10-32 x 3/8"

GREEN GROUNDING PIGTAILS

PTST14GN

PTST12GN-NGS

FEATURES


 12 AWG & 14 AWG green grounding pigtails

APPLICATIONS

 Southwire Grounding Pigtails feature THHN lead wires that are convenient for grounding applications in electrical boxes

PART #	WIRE GAUGE	LENGTH	COLOR	ATTACHMENT TYPE	INNER QTY.	MASTER QTY.
PTST14GN	14 AWG STR	8"	GREEN	FLANGED SPADE TERMINAL & CAPTIVE 10-32 GREEN SCREW		100
PTST12GN-NGS	12 AWG STR	8"	GREEN	FLANGED SPADE TERMINAL & PRESTRIPPED 5/8"		100
PTST12GN	12 AWG STR	8"	GREEN	FLANGED SPADE TERMINAL & CAPTIVE 10-32 GREEN SCREW		100
PTS012GN-S	12 AWG SOL	8"	GREEN	STRIPPED 5/8" ON BOTH ENDS		100

POWER PIGTAIL LEADS WITH STRIP AND STRIP TERMINAL



PART #	WIRE GAUGE	LENGTH	COLOR	MASTER QTY.
PTS014BK	14 AWG SOL	8"	BLACK	100
PTS014BU	14 AWG SOL	8"	BLUE	100
PTS014RD	14 AWG SOL	8"	RED	100
PTS014WH	14 AWG SOL	8"	WHITE	100
PTS014YE	14 AWG SOL	8"	YELLOW	100
PTS012BK	12 AWG SOL	8"	BLACK	100
PTS012BU	12 AWG SOL	8"	BLUE	100
PTS012RD	12 AWG SOL	8"	RED	100
PTS012WH	12 AWG SOL	8"	WHITE	100
PTS012YE	12 AWG SOL	8"	YELLOW	100

POWER PIGTAIL LEADS WITH FORK TERMINAL



PART #	WIRE GAUGE	LENGTH	COLOR	MASTER QTY.
PTST14BK	14 AWG STR	8"	BLACK	100
PTST14BU	14 AWG STR	8"	BLUE	100
PTST14RD	14 AWG STR	8"	RED	100
PTST14WH	14 AWG STR	8"	WHITE	100
PTST14YE	14 AWG STR	8"	YELLOW	100
PTST12BK	12 AWG STR	8"	BLACK	100
PTST12BU	12 AWG STR	8"	BLUE	100
PTST12RD	12 AWG STR	8"	RED	100
PTST12WH	12 AWG STR	8"	WHITE	100
PTST12YE	12 AWG STR	8"	YELLOW	100

FEATURES

8" solid power pigtail leads
 *Both Ends Prestripped 5/8"

APPLICATIONS

 Southwire Power Pigtails feature THHN lead wires that are convenient for grounding applications in electrical boxes

FEATURES

 8" stranded power pigtail leads *Includes flanged spade terminal and prestripped 5/8"

APPLICATIONS

 Southwire Grounding Pigtails feature THHN lead wires that are convenient for grounding applications

ROMEX™ BRAND SMARTSHIELD™ NAIL GUARD

STEEL



MNG100

FEATURES

- Faster and easier to install vs. traditional nail plates
- Eliminated drywall bulge
- Won't bend during installation
- Can be installed prior to of after cable pull

APPLICATIONS

 Use to protect wire or cable from nails and screws in wood stud construction. Romex[™] Brand SmartShield[™] Nail Guard installs inside wood stud vs. outside of wood stud face

STANDARD MATERIAL

Galvanized steel

PART #	DESCRIPTION	INNER QTY.	MASTER QTY.
MNG5B	1" TRADE SIZE HOLE IN STUD (5 PCS. PER 1 BAG)	1	20
MNG100	1" TRADE SIZE HOLE IN STUD		100

NAIL PROTECTION PLATE

HAMMER-ON WITH WOOD SPIKES - 16 GAUGE STEEL



SP-3



SP-6

43-100

C

FEATURES

- 16-gauge thickness
- Hammer-on installation
- Spiked ends for wood studs
- Clip tabs for metal studs

APPLICATIONS


- Use to protect wire and cable from nails or screws in wood stud construction
- Mounts on outside of the stud face
- MATERIAL/FINISH

• Steel



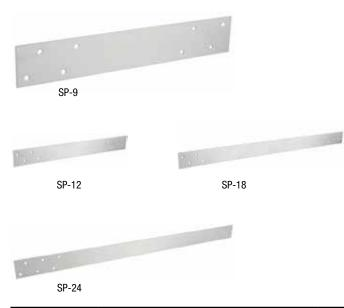
PART #	stud Material	ATTACHMENT	PLATE SIZE	А	В	C	BOX QTY.
SP-3	WOOD	SPIKE	1-1/2" x 2-1/2"	2.50"	1.50"	.0625"	200
SP-6	WOOD	SPIKE	1-1/2" x 6" x 1/16"	5"	1.50"	.0625"	100
187A	WOOD	SPIKE	3-1/2" x 6" x 1/16"	6"	3.50"	.0625"	50
188	WOOD	SPIKE	1-1/2" x 5" x 1/16"	6"	1.50"	.0625"	100
189B	WOOD	SPIKE	1-1/2" x 2-1/2" x 1/16"	2.50"	1.50"	.0625"	50
43-50	WOOD	SPIKE	1-1/2" x 2-1/2"	2.50"	1.50"	.0625"	250
43-100	WOOD	SPIKE	1-1/2" x 2-1/2"	2.50"	1.50"	.0625"	100
43-5P	WOOD	SPIKE	1-1/2" x 2-1/2" (PAIL PACK)	2.50"	1.50"	.0625"	500

NAIL PROTECTION PLATE PEEL & STICK ADHESIVE - 16 GAUGE STEEL



PART #	SIZE (LENGTH X WIDTH)	MASTER QTY.
SP-3-MS	3" X 1-1/2"	100
SP-6-MS	6" X 1-1/2"	50

SCREW-ON - 16 GAUGE STEEL



PART #	SIZE (LENGTH X WIDTH)	MASTER QTY.
SP-9	9" X 1-1/2"	50
SP-12	12" X 1-1/2"	50
SP-18	18" X 1-1/2"	50
SP-24	24" X 1-1/2"	50

FEATURES

FEATURES

APPLICATIONS

• Galvanized steel

· Screw holes to secure plate

(mounting screws not included)

Use to protect wire and cable from nails or screws in wood or metal stud construction
Mounts on outside of stud face surface

• Peel and stick adhesive for secure installation to face of metal stud

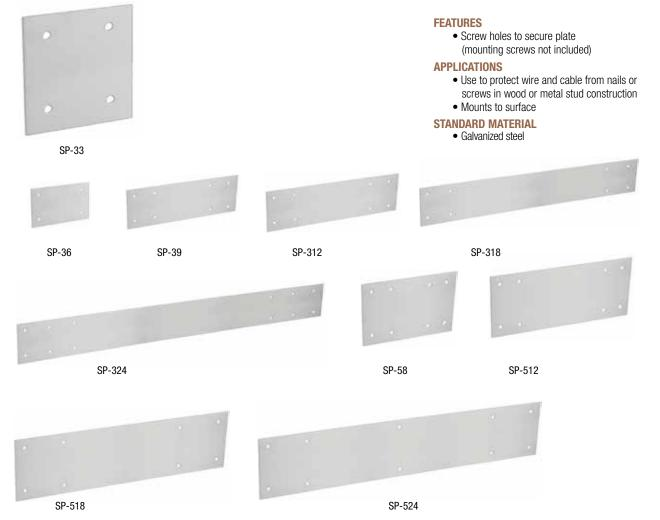
APPLICATIONS

- Use to protect wire and cable from nails or screws in metal stud construction
- Mounts on outside of metal stud face

STANDARD MATERIAL

Galvanized steel

NAIL PROTECTION PLATE EXTRA LARGE, SCREW-ON - 16 GAUGE STEEL



PART #	SIZE (LENGTH X WIDTH)	MASTER QTY.
SP-33	3" x 3"	50
SP-36	6" x 3"	50
SP-39	9" x 3"	50
SP-312	12" x 3"	50
SP-318	18" x 3"	50
SP-324	24" x 3"	50
SP-58	8" x 5"	50
SP-512	12" x 5"	50
SP-518	18" x 5"	50
SP-524	24" x 5"	50

OLD BOX EAR CONVERSION CLIPS



FEATURES

- 6-32 and 8-32 threaded holes for each mounting to box and cover to box
- EC clips eliminate the need to tear out old boxes, rewire, pipe and install new devices

APPLICATIONS

 Old box ear tab conversion clips mount on old style junction boxes and extend the ear tabs out in seconds to convert the box to accept all standard styles of 4" covers and plaster rings

STANDARD MATERIAL

Galvanized steel

PART #	DESCRIPTION	MASTER QTY.
EC	EACH CLIP HAS 6-32 & 8/32 THREADED HOLES, WITH SCREWS	100 PAIRS

DEVICE PROTECTOR SHIELD GANGABLE, FOR STEEL DEVICE RINGS



WPPU

PART #	DESCRIPTION	
WPPU	FITS OVER PREINSTALLED TOGGLE, DUPLEX, DECORA, OR GFCI	50

FEATURES

- · Uses existing device screw to install
- Fits over/protects toggle, duplex, decor, and GFCI devices
- Gangable design for multiple devices
- Reusable

APPLICATIONS

- Protection plate protect wires and single device. Installs on mud ring to protect from drywall routers, paint, plaster, dust and other debris
- **STANDARD MATERIAL**

Galvanized steel

WIRE PROTECTOR SHIELD

SNAP-IN, FOR STEEL SINGLE DEVICE RINGS - GALVANIZED STEEL



WPP1

PART #	DESCRIPTION	MASTER QTY.
WPP1	FITS 1-GANG PLASTER RINGS	50

FEATURES

- Snap-in installation
 - Reusable

APPLICATIONS

 Protection plate protect wires in single device mud ring installed boxes from drywall routers, paint, plaster, dust and other debris

STANDARD MATERIAL

Galvanized steel

WIRE PROTECTOR SHIELD

SCREW-ON, FOR STEEL TWO DEVICE RINGS - GALVANIZED STEEL



WPP2G

PART #	DESCRIPTION	MASTER QTY.
WPP2G	FITS 2-GANG STEEL DEVICE RINGS	50

FEATURES

- Snap-in installation
- Reusable

- Protection plate protect wires in single device mud ring installed boxes from drywall routers, paint, plaster, dust and other debris
- paint, plaster, dust and other debris STANDARD MATERIAL
 - Galvanized steel

ROMEX® BRAND SMARTBOXTM ORIGINAL DEVICE BOXES PVC



MSB1G







MSB1HZ





MSB4G

MSB22+



FEATURES

- · One-piece, thick wall molded construction for stability and rigidity
- Wire entrance clamps on top of bottom of box
- Mounts to wood or metal studs 25g.
- 6-32 threaded device holes
- 42 lb. mounting screws provided
- UL Classified for 2-hour fire wall (except MSB4G)

APPLICATIONS

- Southwire Romex[®] Brand SmartBox[™] Original Device Boxes are used in residential or light commercial construction to house wiring devices or distributor power to a number of electrical devices
- · Unique design allows use in new work or old work applications
- **STANDARD MATERIAL**

• PVC

CERTIFICATIONS

UL Listed

RoHS

RoHS Compliant

CUBIC MASTER INCHES PART # DESCRIPTION QTY. (CM³) MSB1G 1 GANG 18.5 (303.2) 24 MSBHZ 1 GANG, HORIZONTAL 18.5 (303.2) 24 MSB22+ 1 GANG, EXTRA VOLUME 22.5 (368.8) 24 38.0 (622.8) MSB2G 2 GANG 26 MSB3G 3 GANG 57.0 (934.1) 8 MSB4G 4 GANG 74.0 (1212.7) 8

ROMEX[®] BRAND SMARTBOXTM SHARK TOOTHTM FIXTURE BOX

FIXTURE MOUNTING HOLES 3-1/2" ON CENTER - POLYCARBONATE

FEATURES

- Built in hole saw for perfect hole
- Center located piercing drill bit for location accuracy during installation
- Raised mounting rings with center hole are located inside the back of the box
- for secure mount basement or attic studs
- Required 9/16" driver (not included)
- Not for use on lath and plaster walls
- 2-1/2" depth

APPLICATIONS

- Southwire Romex[®] Brand SmartBox[™] Shark Tooth[™] Fixture Box is used in residential or light commercial construction to mount light fixtures or smoke and carbon dioxide dectors
- Unique design allows use in new work or old work applications

STANDARD MATERIAL

Polycarbonate

• UL Listed

- OL LISIEU
 Del IC Compl
- RoHS Compliant

юнѕ

PART #	DESCRIPTION	CUBIC INCHES (CM ³)	MAX LOAD FIXTURE Capacity	MASTER QTY.
MSBST250	OLD WORK CEILING/WALL FIXTURE BOX	16.5 (270.4)	6 LBS.	8

METAL OR PLASTIC OLD WORK BOX TRACER



MSBST250

MSBTRAC1

PART #	DESCRIPTION	MASTER QTY.
MSBTRAC1	TRACER TOOL	10

FEATURES

- Integrated vertical and horizontal levels and center point location mark allow for quick and easy placement of the tracer
- · Saves time and labor
- Bull's eye accuracy
- · Works vertically and horizontally
- Designed and invented by an electrician
- Includes snap-on adapter for plastic box

APPLICATIONS

• Metal or plastic old work box tracer box

ROMEX[®] BRAND SMARTBOX[™] FAN & FIXTURE BOXES

FIXTURE MOUNTING HOLES 2-3/4" & 3-1/2" ON CENTER **POLYCARBONATE FEATURES**





MSBRND

MSBFAN

- · One-piece, thick wall molded construction for stability and rigidity
- Extra deep for smoke and carbon monoxide detectors
- · Easily removed without creating damage to wall or ceiling
- · Heavy 42 lb. mounting screws included
- 2-1/2" depth

APPLICATIONS

● Southwire Romex[®] Brand SmartBox[™] Fan & Fixture Boxes are used in residential or light commercial construction to mount light fixtures, fans (MSBFAN only), smoke and carbon dioxide detectors. Unique design allows use in new work or old work applications

STANDARD MATERIAL

- Polycarbonate
- **CERTIFICATIONS**
- UL Listed
 - RoHS Compliant

		RECOMMENDED MAX	LOAD RATINGS	CUBIC	MASTER	
Part #	DESCRIPTION	CEILING FAN (DYNAMIC) LBS.	FIXTURE (STATIC) LBS.	INCHES (CM ³)	QTY.	
MSBRND	LIGHT FIXTURE SUPPORT	NO	50	24.0 (393.3)	10	
MSBFAN	FAN OR FIXTURE SUPPORT	50	75	24.0 (393.3)	10	

ROMEX[®] BRAND SMARTBOX[™] LOW VOLTAGE BOX

PVC



RoHS

MSBLV1G

MSBLV2G

CUBIC MASTER QTY. PART # DESCRIPTION **INCHES (CM³)** MSBLV1G 1 GANG 10.75 (176.16) 16 MSBLV2G 2 GANG 20.84 (341.51) 50

FEATURES

- · Leveling tab for easy alignment to adjacent box
- · Heavy 42 lb. mounting screws included
- · Horizontal or vertical mount
- 6-32 threaded device mounting holes

APPLICATIONS

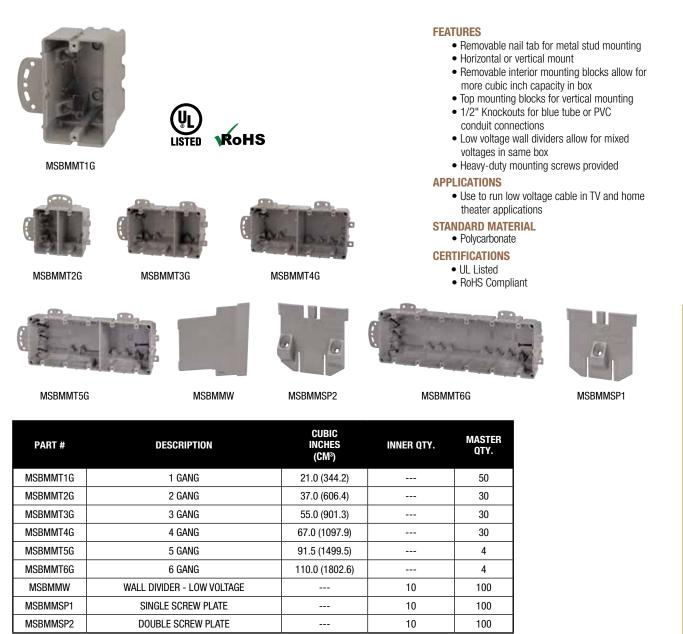
• Use to run low voltage cable to where TV and computer locations are suited

STANDARD MATERIAL

- PVC
- **CERTIFICATIONS**
 - RoHS Compliant

ROMEX[®] BRAND SMARTBOX™ MULTI-MOUNT DEVICE BOXES

POLYCARBONATE



BOXES AND COVERS

DRAFTSEAL[™] BOX ACCESSORY-GASKETED

PVC (FOAM GASKETS)

MDSK1G	LISTED			
MDSK2G	MDSK3G	MDSK4G		B SKRC
PART #	DESCRIPTION	INNER QTY.	MASTER QTY.	
MDSK1G	1 GANG	12	48	
MDSK2G	2 GANG	8	32	

3 GANG

4 GANG

ROUND

FEATURES

- · Works with all standard nonmetallic boxes
- Green color easily identifiable after drywall install
- Eliminates the need for caulking or sealants
- Complies with IECC and LEED for envelope sealing
- Meets NEMA OS 4 standards
- Included foam gaskets to cover box wire clamp openings

APPLICATIONS

- Use to reduce drafts, vapors and sound trans missions through exterior walls
- STANDARD MATERIAL

PVC CERTIFICATIONS

UL Listed

RECTANGULAR, DROP-IN DUPLEX FLOOR BOX & COVER KIT

16

16

24

5" X 2.87", 3-1/2" DEEP BOX, NON-ADJUSTABLE

4

4

6



MDSK3G MDSK4G

MDSKRC

FBCVBR-1TR-KIT



FBCVSS-1TR-KIT

FEATURES

- Simple "drop-in" floor design
- Tab locking cover
- Kit includes device, box and cover

- Use to run power in wood floors, tile or carpet
- CERTIFICATIONS
 - UL Listed

		INCLUDED	KNOCKOUTS		CUBIC	MASTER
PART #	DESCRIPTION	RECEPTACLE	SIDE Conduit	END Conduit	INCHES (CM ³)	QTY.
FBCVBR-1TR-KIT	BRASS DUPLEX FLIP COVER	20A TR DUPLEX, WHITE	(4) 1/2"	(4) 1/2"	18.0 (295.0)	1
FBCVSS-1TR-KIT	STAINLESS STEEL DUPLEX FLIP COVER	20A TR DUPLEX, WHITE	(4) 1/2"	(4) 1/2"	18.0 (295.0)	1

POP-UP, DROP-IN FLOOR BOX & COVER KIT

5-1/2" ROUND, 3" DEEP HEIGHT ADJUSTABLE BOX



FEATURES

- Pop up cover design retracts when not in use
- Simple "drop-in" floor design
- Tab locking covers
- Can be used to tile or carpet finishes
- · Kit includes device, box and cover

APPLICATIONS

• Use to run power in wood floor applications

- CERTIFICATIONS
 - UL Listed

		INCLUDED	KNOCKOUTS		CUBIC	MASTER	
PART #	DESCRIPTION	RECEPTACLE	SIDE Conduit	END CONDUIT	INCHES (CM ³)	QTY.	
FBCVBR-TRWR-KIT	BRASS, LOCKING POP-UP COVER	20A WR/TR GFCI White	(6) 1/2" & 3/4"	(2) 1/2" & (2) 3/4"	42.8 (701.4)	1	
FBCVBR-3D-KIT	BRASS, LOCKING POP-UP COVER	3 DATA PORTS FOR RJ-45, WHITE	(6) 1/2" & 3/4"	(2) 1/2" & (2) 3/4"	42.8 (701.4)	1	
FBCVSS-TRWR-KIT	STAINLESS STEEL, LOCKING POP-UP COVER	20A WR/TR GFCI White	(6) 1/2" & 3/4"	(2) 1/2" & (2) 3/4"	42.8 (701.4)	1	
FBCVSS-3D-KIT	STAINLESS STEEL, LOCKING POP-UP COVER	3 DATA PORTS FOR RJ-45, WHITE	(6) 1/2" & 3/4"	(2) 1/2"& (2) 3/4"	42.8 (701.4)	1	

POP-UP, DROP-IN FLOOR BOX 5-1/2" ROUND, TRIM "GOOF-RING"



PART #	DESCRIPTION	MASTER QTY.
FBCVGRBK	I.D. 5-1/4", O.D. 6-1/2"	1

FEATURES

- Ring attractively covers up any floor cut-out errors that may extend past the mounteddevice base
- Matte black-painted galvanized steel 0.031 in thick

APPLICATIONS

• Trim ring is ideal for use when installing 5-1/2" round pop-up floor boxes

CONCRETE TIGHT FLOOR BOX 4-1/2" ROUND, PRE-GALVANIZED STEEL





FB330C

FB400C

FEATURES

- Side Knockouts offer multiple entry points into box
- Leveling screws for depth adjustment

APPLICATIONS

 Concrete floor boxes are used to run power and data in concrete slab installations

STANDARD MATERIAL

Galvanized steel

CERTIFICATIONS

UL Listed

			MINIMUM	KNOCKOU	MASTER	
	PART #	DESCRIPTION	POUR DEPTH	SIDE Condui	QTY.	
	FB330C	3" BOX HEIGHT, INCLUDES STEEL MUD COVER	3.3"	(8) 1/2" & 3/4"	1	1
	FB400C	3.92" BOX HEIGHT, INCLUDES STEEL MUD COVER	4"	(8) 1/2" & 3/4"	1	1

CONCRETE TIGHT FLOOR BOX & CARPET FLANGES

4-1/2" ROUND, 5-1/8" O.D.



FBCF-BR



FBCF-SS

PART #	DESCRIPTION	MASTER QTY
FBCF-BR	BRUSHED BRASS	1
FBCF-SS	BRUSHED STAINLESS STEEL	1

FEATURES

 Finish matches device cover (sold separately)

- Carpet flanges are used in carpeted floor applications
- Designed to fit 4-1/2" round concrete floor boxes

CONCRETE TIGHT FLOOR BOX & DEVICE COVERS

4-1/2" ROUND, 5-3/4" O.D.



FBCVR-BR-FC



FBCVR-SS-FC

FEATURES

- Locking cover tabs
- Select tile ring or carpet flange to complete for specific application
- · Receptacle not included with cover

APPLICATIONS

• Finish covers for 4-1/2" round concrete floor boxes

PART #	DESCRIPTION	RECEPTACLE OPENING TYPE	MASTER QTY
FBCVR-BR-FC	BRUSHED BRASS, LOCKING TAB, GASKET	DUPLEX	1
FBCVR-SS-FC	BRUSHED STAINLESS STEEL, LOCKING TAB, GASKET	DUPLEX	1

CONCRETE TIGHT FLOOR BOX & TILE RINGS 4-1/2" ROUND, 4-3/16" O.D.



FBF-BR



FBF-SS

PART #	DESCRIPTION	MASTER QTY
FBF-BR	BRUSHED BRASS	1
FBF-SS	BRUSHED STAINLESS STEEL	1

FEATURES

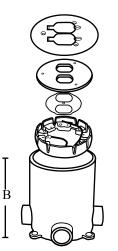
Finish matches device cover (sold separately)

- **APPLICATIONS**
 - Tile rings are used in tiled floor applications

 - Design allows to easily grout to edge
 Designed to fit 4-1/2" round concrete floor boxes

DUPLEX BOXES & COVER SINGLE





FEATURES

- \bullet Round , non-metallic PVC drop in box
- Bronze colored cover
- Includes reducers; corrosion resistant hardware

- Non-multi-functional floor box can be used for power, data, or communications
- Easy trim out
- Accommodates concrete pours of different thickness

PART #	MASTER QTY.	MASTER QTY. WEIGHT/ CASE (LBS.)		В		
1236	9 18		1236 9 18 6.4375"		6"	
Floor base box (4)-3/4" hubs, (4)-3/4"-1/2" reducers, level ring & pour cover						
1237 9		17	6.4375"	6"		
Floor base box (2)-3/4" hubs, (2)-1" hubs (2)-3/4"-1/2" reducers, level ring & pour cover						
1238	10	3				
PVC-Duplex cover bronze						

Wiring Capacity: Steel Outlet and Switch Boxes; Cubic Inches Maximum Number of Conductors or Minimum Size Box Required – National Electrical Code Article 314.16 (A and B) also table 314.16(A)

The purpose of NEC[®] Article 314.16 is to determine the maximum conductor count or the minimum box size required for an application. It also may be used to determine how many other conductors may be added without exceeding the Code-prescribed limit. Most applications have determined the number of conductors. The question that then remains is the smallest (minimum) size box that is permitted. The rules of Article 314.16 are to be used to determine the Code-recognized limit. Selection of an outlet or junction box for use in an electrical circuit work must take into consideration the maximum number of wires permitted in the box. Safe electrical practice demands that wires not be jammed into boxes because of the possibility of nicks, abrasions or other damage to the insulating material, creating the potential for ground faults or short circuits. Most applications have determined the number of conductors. The question that then remains is the smallest (minimum) size box that is permitted. The rules of Article 314.16 are to be used to determine the Code-recognized limit.

Selection of an outlet or junction box for use in an electrical circuit work must take into consideration the maximum number of wires permitted in the box. Safe electrical practice demands that wires not be jammed into boxes because of the possibility of nicks, abrasions or other damage to the insulating material, creating the potential for ground faults or short circuits.

Article 314 – Boxes and Fittings NEC[®] 314.16 (A and B) also table 314.16(A). Number of Conductors in Outlet, Device, and Junction Boxes, and Conduit Bodies.

Boxes shall be of sufficient size to provide free space for all enclosed conductors. In no case shall the volume of the box, as calculated in (a) below, be less than the fill calculation as calculated in (b) below. The minimum volume for conduit bodies shall be as calculated in (c) below. The provisions of this section shall not apply to terminal housings supplied with motors. See Section 430.12.

Boxes and conduit bodies enclosing conductors, size #4 or larger, shall also comply with the provisions of Section 314-28. (a) Box Volume Calculation. The volume of a wiring enclosure (box) shall be the total volume of the assembled sections, and, where used, the space provided by plaster rings, domed covers, extension rings, etc., that are marked with their volume in cubic inches or are made from boxes the dimensions of which are listed in Table 314.16(A).

(1) Standard Boxes. The volume of standard boxes that are not marked with a cubic inch capacity shall be as given in *Table 314.16(A).

(2) Other Boxes. Boxes 100 cubic inches

(1,640 cu. cm³.) or less, other than those described in table, and nonmetallic boxes shall be durably and legibly marked by the manufacturer with their cubic inch capacity. Boxes described in table that have a larger cubic inch capacity than is designated in the table shall be permitted to have their cubic inch capacity marked as required by this section.

(b) Box Fill Calculations. The volumes in paragraphs (1) through (5) below, as applicable, shall be added together. No allowance shall be required for small fittings such as lock nuts and bushings.

(1) Conductor Fill. Each conductor that originates outside the box and terminates

or is spliced within the box shall be counted once, and each conductor that passes through the box without splice or termination shall be counted once. The conductor fill, in cubic inches, shall be computed using Table 314.16(B)

(1). A conductor, no part of which leaves the box, shall not be counted.

Exception: Where an equipment grounding conductor or not over four fixture wires smaller than #14, or both, enter a box, from a domed fixture or similar canopy and terminate within that box, it shall be permitted to omit these conductors from the calculations.

(2) Clamp Fill. Where one or more internal cable clamps, whether factory or field supplied, are present in the box, a single volume allowance in accordance with NEC[®] 314.16(B)

(2) shall be made based on the largest conductor present in the box. No allowance shall be required for a cable connector with this clamping mechanism outside the box.

(3) Support Fittings Fill. Where one or more fixture studs or hickeys are present in the box, a single volume allowance in accordance with NEC[®] 314.16(B)(3) shall be made for each type of fitting based on the largest conductor present in the box.

(4) Device or Equipment Fill. For each yoke or strap containing one or more devices or equipment, a double volume allowance in accordance with NEC[®] 314.16(B)(4) shall be made for each yoke or strap based on the largest conductor connected to a device(s) or equipment supported by that yoke or strap.

(5) Equipment Grounding Conductor Fill. Where one or more equipment grounding conductor(s) enter(s) a box, a single volume allowance in accordance with Table 314.16B shall be made based on the largest equipment grounding conductor present in the box. Where an additional set of equipment grounding conductors, as permitted by NEC[®] 314.16(B)

(5) are present in the box, an additional volume allowance shall be made based on the largest equipment grounding conductor in the additional set.

MOST OFTEN REQUESTED SECTIONS OF THE NATIONAL ELECTRICAL CODE $^{\circ}$	HOW SOUTHWIRE® PRODUCTS HELP COMPLETE THE INSTALLATION
250.97 Method of Bonding Service Equipment — Bonding Jumpers. Bonding jumpers are not required for concentric and eccentric knockouts if they are listed.	This Section is used to ensure that there is ground continuity when a concentric or eccentric knockout incorporated in a box. A bonding jumper is not required when using any of the Southwire® patented TKO knockout boxes.
314.27 (A) Boxes at Lighting Fixture Outlets. Boxes to support light fixtures must be listed for fixture support.	Device boxes use #6-32 screws to secure devices such as snap-switches and receptacles. They are not suitable for support of other than very lightweight lighting fixtures, such as some wall-bracket types.
314.27 (B) Floor Boxes. Boxes listed specifically for this application shall be used for receptacles located in the floor. Exception: Boxes located in elevated floors of show windows and similar locations where the authority having jurisdiction judges them free from physical damage, moisture and dirt.	Only boxes that are UL Listed for the application may be fastened into the floor. Southwire® floor boxes are in Section A of this catalog.
314.27 (C) Boxes at Fan Outlets . Boxes at Ceiling-Suspended (Paddle) Fan Outlets. Outlet boxes or outlet box systems used as the sole support of a ceiling suspended (paddle) fan shall be listed, shall be marked by their manufacturer as suitable for this purpose, and shall not support ceiling-suspended (paddle) fans that weigh more than 32kg (70lb).	For any ceiling outlet that is intended to have a ceiling (paddle) fan installed, a UL Listed outlet box rated for ceiling fan support must be installed. Southwire® offers a complete line of products designed for various applications and mounting needs.
314.16 (A)(3) Space for Conductors . Canopies and outlet boxes taken together shall provide adequate space so that fixture conductors and their connecting devices can be properly installed.	When calculating the minimum cubic inch requirements for an outlet box, the canopy may be included in the calculation at the discretion of the Authority Having Jurisdiction. If the canopy of the fixture/fan is marked with the cubic inch capacity, then the additional volume must be accepted by the Authority Having Jurisdiction.
314.27 (B) Maximum Luminaire Weigh t. Fixtures greater than 50 pounds cannot be supported by a fixture box unless additional independent support is provided.	All outlet boxes that are intended to be used with fixtures are tested in accordance with UL Standard 514A.
250.146 (A) Surface-Mounted Box . Where the box is mounted on the surface, direct metal-to- metal contact between the device yoke and the box or a contact yoke or device that complies with 250.146(B) shall be permitted to ground the receptacle to the box.	This new method provides better bonding for the cover. Southwire flat corner covers and mud rings comply.

MOST OFTEN REQUESTED ARTICLES OF THE 2020 NATIONAL ELECTRICAL CODE®	OW SOUTHWIRE® PRODUCTS HELP COMPLETE THE INSTALLATION
800.133 Exception (A)(1)(d) Installation of Communications Wires, Cables and Equipment – Electric Light or Power Circuits. Communications conductors shall not be placed in any raceway, compartment, outlet box, junction box, or similar fitting with conductors or electric light or power circuits or Class 1 circuits.	When power and voice/data are brought to one enclosure, a means of dividing the wiring is required. Voltage barriers are available on the following box types: 4" and 4-11/16" square boxes, three- and four-gang switch boxes, masonry boxes, and gang boxes.
406.12, Tamper-resistant Receptacles . In all areas specified in 406.12(1) through 406.12(8), all 125 volt, 15 and 20 amp receptacles shall be listed tamper-resistant receptacles.	This is to prevent shocks to small children that like to insert keys, paper clips, etc. into the receptacle slots.
314.24 (B) Depth of Boxes . Minimum depth of boxes for outlets, devices, and utilization equipment.	Boxes must be a minimum depth depending on their use and/or are required to have a minimum clearance behind the device or equipment of per 314.24 (B).

Table 314.16(A) Metal Boxes

	BOX TRADE SIZ	E	MINIMU	N VOLUME		MAX	(IMUM NU	MBER OF	CONDUCT	ORS	
ММ	IN.		CM ³	IN.3	18	16	14	12	10	8	6
100 x 32	(4 x 1¼)	round/octagonal	205	12.5	8	7	6	5	5	5	2
100 x 38	(4 x 1½)	round/octagonal	254	15.5	10	8	7	6	6	5	3
100 x 54	(4 x 21/8)	round/octagonal	353	21.5	14	12	10	9	8	7	4
100 x 32	(4 x 1¼)	square	395	18	12	10	9	8	7	6	3
100 x 38	(4 x 1½)	square	344	21	14	12	10	9	8	7	4
100 x 54	(4 x 21/8)	square	497	30.3	20	17	15	13	12	10	6
120 x 32	(4-11/16 x 1¼)	square	418	25.5	17	14	12	11	10	8	5
120 x 38	(4-11/16 x 1½)	square	484	29.5	19	16	14	13	11	9	5
120 x 54	(4-11/16 x 21/8	square	689	42	28	24	21	18	16	14	8
75 x 50 x 38	(3 x 2 x 1½)	device	123	7.5	5	4	3	3	3	2	1
75 x 50 x 50	(3 x 2 x 2)	device	164	10	6	5	5	4	4	3	2
75 x 50 x 57	(3 x 2 x 2¼)	device	172	10.5	7	6	5	4	4	3	2
75 x 50 x 65	(3 x 2 x 2½)	device	205	12.5	8	7	6	5	5	4	2
75 x 50 x 70	(3 x 2 x 2¾)	device	230	14	9	8	7	6	5	4	2
75 x 50 x 90	(3 x 2 x 3½)	device	295	18	12	10	9	8	7	6	3
100 x 54 x 38	(4 x 21/8 x 1½)	device	169	10.3	6	5	5	4	4	3	2
100 x 54 x 48	(4 x 21/8 x 17/8)	device	213	13	8	7	6	5	5	4	2
100 x 54 x 54	(4 x 21/8 x 21/8)	device	238	14.5	9	8	7	6	5	4	2
95 x 50 x 65	(3¾ x 2 x 2½)	masonry box/gang	230	14	9	8	7	6	5	4	2
95 x 50 x 90	(3¾ x 2 x 3½)	masonry box/gang	344	21	14	12	10	9	8	7	2
min. 44.5 depth	FS single cover/gang (1¾)		221	13.5	9	7	6	6	5	4	2
min. 60.3 depth	FD single cover/gang (2-3/8)		295	18	12	10	9	8	7	6	3
min. 44.5 depth	FS multiple c	over/gang (1¾)	295	18	12	10	9	8	7	6	3
min. 60.3 depth	FD multiple co	ver/gang (2-3/8)	395	24	16	13	12	10	9	8	4

Table 314.16(B). Volume Allowance Required per Conductor

	FREE SPACE WITHIN BOX FOR EACH CONDUCTOR				
SIZE OF CONDUCTOR (AWG)	CM ³	IN ³			
#18	24.6	1.50			
#16	28.7	1.75			
#14	32.8	2.00			
#12	36.9	2.25			
#10	41.0	2.50			
#8	49.2	3.00			
#6	81.9	5.00			

Bracket Specification

BRACKET TYPE	AB	В	F (FOR SQ)	F (FOR OCT)	F (FOR HANDY)	J	MS	DW	WB
Length	5-7/8"	2-7/8"	7-1/4"	7-1/4"	7"	3-1/8"	2-1/2"	6-3/4"	71/2"
Width	7/8"	2"	1-9/16"	1"	1"	2-23/32"	1-7/8"	1-3/16"	1-9/16"
Offset	Flush	Flush	Flush	1/2"	1/2"	1/4"	Flush	Flush	Flush
For Metal	Х		Х	Х	х		Х	х	
For Wood	Х	х	Х	Х	х	Х		х	Х



Positions box against face and side of stud.



With spurs, slotted holed for toe-nailing.

Knockouts/Priouts



Face mounts on front edge of wood stud.



Self holding metal stud bracket.







Positions box away from the side of the stud for door trim molding.



Offset mounts on flat side of stud or joist.



Mounts box to side of the stud with positioning spurs.



Mounts on flat side of stud.



Far Side support brackets uses to hold boxes rigid in wall cavity.

		KNUCKUUIS AND P	RIUUIS
7/8" 1/2" CONDUIT KO	1-3/8" 1" Conduit Ko		
3/4" (1-3/32") CONDUIT KO	(1-3/32") TKO (1-3/32") CONDUIT KO	CABLE PRIOUTS Always in Pairs.	FLAT-BOTTOMED CABLE PRIOUTS Eliminate chance of cable being cut.

Clamp Types



Accepts Metal Clad cables from size #14-2 to #10-4



Accepts #14-2 to #10-3 NMSCt cables WITH ground



Accepts #14-2 NMSC cables WITH ground



Accepts #14-2 to #10-3 NMSC cables WITH ground



Southwire[™]

BOXES & COVERS CATALOG

get social with us:



/SOUTHWIRETOOLS



/SOUTHWIRE-COMPANY







WWW.SOUTHWIRE.COM | 1-855-SWTOOLS

All Trademarks or Registered Trademarks (TM/®) are owned or licensed by Southwire Company. Any other ™/®- Trademark or Registered Trademark of Southwire Company.

SCAN TO LEARN MORE