# Environmental Product Declaration Southwire AL 600V UD





Southwire Company, LLC is one of North America's largest wire and cable producers. As a family business, Southwire proudly continues building on our commitment to environmental stewardship and corporate sustainability by prioritizing stakeholder expectations, and supporting the wellbeing of our communities and the environment in which we live. To help us meet this commitment, we organize our sustainability strategy around five core tenets: Growing Green, Living Well, Giving Back, Doing Right, and Building Worth.

Our five core tenets allow us to deepen our vision and commitments by strengthening and aligning our programs, goals, and governance. Driven by the highest standard of excellence, we appreciate the need for continued improvement and are proud that our results continue to build a stronger Southwire. The use of environmental product declarations is growing rapidly in the wire and cable market. Southwire is developing its product stewardship program to evaluate and reduce the impacts of our products and processes throughout the organization.



Southwire AL 600V UD Triplex 3E Cable
Southwire AL 600V UD Duplex Cable
Southwire AL 600V UD Hi-Score Duplex Cable
Southwire AL 600V UD Hi-Score Quadraplex Cable
Southwire AL 600V UD Hi-Score Single Conductor Cable
Southwire AL 600V UD Hi-Score Triplex Cable
Southwire AL Poly Duplex Service Drop Cable
Southwire AL XLP Duplex Service Drop Cable
Southwire AL XLP Triplex Service Drop Cable
Southwire Electrical AL 600V UD Cable



Southwire AL 600V UD

Energy Distribution Networks Cable





According to ISO 14025, EN 15804, and ISO 21930:2017

This declaration is an environmental product declaration (EPD) in accordance with ISO 14025, EN 15804, and ISO 21930-2017. EPDs rely on Life Cycle Assessment (LCA) to provide information on a number of environmental impacts of products over their life cycle. Exclusions: EPDs do not indicate that any environmental or social performance benchmarks are met, and there may be impacts that they do not encompass. LCAs do not typically address the site-specific environmental impacts of raw material extraction, nor are they meant to assess human health toxicity. EPDs can complement but cannot replace tools and certifications that are designed to address these impacts and/or set performance thresholds – e.g. Type 1 certifications, health assessments and declarations, environmental impact assessments, etc. Accuracy of Results: EPDs regularly rely on estimations of impacts, and the level of accuracy in estimation of effect differs for any particular product line and reported impact. Comparability: EPDs are not comparative assertions and are either not comparable or have limited comparability when they cover different life cycle stages, are based on different product category rules or are missing relevant environmental impacts. EPDs from different programs may not be comparable.

	•				
EPD PROGRAM AND PROGRAM OPERATOR	UL ENVIRONMENT	WWW.UL.COM			
NAME, ADDRESS, LOGO, AND WEBSITE	333 Pfingsten Rd, Northbrook, I	L 60062 WWW.SPOT.UL.COM			
GENERAL PROGRAM INSTRUCTIONS AND VERSION NUMBER	Program Operator Rules v 2	2.7 2022			
MANUFACTURER NAME AND ADDRESS	Southwire Company One Southwire Drive Car	rollton, GA 30119			
DECLARATION NUMBER	4790297660.117.1				
DECLARED PRODUCT & FUNCTIONAL UNIT OF DECLARED UNIT		of installed cable over a 60 year building lifetime			
REFERENCE PCR AND VERSION NUMBER	The Norwegian EPD Foundation: NPCR Part A: Construction Products and Services, v1.0, 2017. The Norwegian EPD Foundation: NPCR 027 Part B: Electrical Cables and Wires, v1.0, October 2020.				
DESCRIPTION OF PRODUCT APPLICATION/USE	Southwire cable products utility, and institutional set	are primarily used in commercial, residential, industrial tings.			
PRODUCT RSL DESCRIPTION	40 Years				
MARKETS OF APPLICABILITY	North America				
DATE OF ISSUE	December 1, 2022				
PERIOD OF VALIDITY	5 Years				
EPD TYPE	Product Specific				
DATASET VARIABILITY	N/A				
EPD SCOPE	Cradle-to-Grave				
YEAR(S) OF REPORTED PRIMARY DATA	2020				
LCA SOFTWARE & VERSION NUMBER	SimaPro v9.2				
LCI DATABASE(S) & VERSION NUMBER	Ecoinvent v3.5 & USLCI v	/2.0			
LCIA METHODOLOGY & VERSION NUMBER	TRACI 2.1; CML 4.1				
The sub-category PCR review was conducted by:		UL Environment - PCR Review Panel - epd@ul.com			
This declaration was independently verified in accor 2006. EN 15804 serves as the core PCR, with addit The Norwegian EPD Foundation: NPCR Part A: Co Services, v2.0, March 2021 and The Norwegian EP Part B: Electrical Cables and Wires, v1.0, October 2	Cooper McC				
INTERNAL This life cycle assessment was conducted in accord	1 FXTFRNAI	Cooper McCollum, UL Environment			
the reference PCR by:		Sustainable Solutions Corporation			
This life cycle assessment was independently verifice 14044 and the reference PCR by:	ed in accordance with ISO	James Mellentine, Thrive ESG			

Environmental declarations from different programs (ISO 14025) may not be comparable.

Comparison of the environmental performance using EPD information shall consider all relevant information modules over the full life cycle of the products within the building.

This PCR allows EPD comparability only when the same functional requirements between products are ensured and the requirements of ISO 21930:2017 §5.5 are met. It should be noted that different ICA software and background LCI datasets may lead to differences results for upstream or downstream of the life cycle stages declared.



Southwire AL 600V UD

**Energy Distribution Networks Cable** 





According to ISO 14025, EN 15804, and ISO 21930:2017

## General Information

#### **Description of Company/Organization**

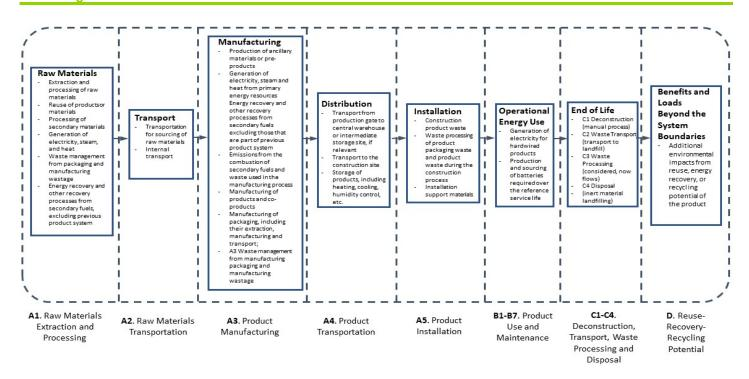
A leader in technology and innovation, Southwire Company, LLC is one of North America's largest wire and cable producers. Southwire and its subsidiaries manufacture building wire and cable, metal-clad cable, portable and electronic cord products, overhead and underground transmission and distribution wire and cable products, original equipment manufacturer (OEM) wire products and engineered products. In addition, Southwire supplies assembled products and components, contractor equipment and hand tools, and designs and manufactures systems that produce copper and aluminum rod.

#### **Product Description**

This product is manufactured with Conductors that are stranded, compressed 1350-H16/H26 aluminum, insulated with cross-linked polyethylene. Neutrals are identified by triple yellow extruded stripe. Cables with "YES" neutrals have sequential footage markers.

This EPD includes results for the following products: 30921101 (500/3), 10259001 (1/0/2), 10462002 (2/2), 22731401 (336.4/3), 27091803 (2/2), 30856901 (4/4), 31079701 (500/4), 39906301 (350/3), 47240726 (1000/1), 55417801 (350/4), 55418801 (500/3), 69231901 (350/4).

#### **Flow Diagram**



#### **Manufacturer Specific EPD**

An impact assessment was completed for each product listed within the EPD. Each product within the EPD is the largest product size currently available, meaning that the same product may be sold in smaller sizes, and for the specific product recipe with the corresponding number of conductors. Completing an impact assessment for the largest product size within each group ensures that the products with the highest mass per functional unit are represented in the EPD. If impacts for a product within a product group did not fall within the typically allowable variance of ±10%, impacts for each product were reported in the EPD for clarity.



Southwire AL 600V UD

**Energy Distribution Networks Cable** 





According to ISO 14025, EN 15804, and ISO 21930:2017

#### **Application**

Used for secondary distribution and underground service at 600 volts or less, either direct burial or in ducts.

#### **Material Composition**

The primary product components and/or materials must be indicated as a percentage mass to enable the user of the EPD to understand the composition of the product in delivery status.

The average composition of a Southwire AL 600V UD Energy Distribution Networks cable is as follows:

		Percentage in mass (%)									
Material	30921101 (500/3)	10259001 (1/0/2)	10462002 (2/2)	22731401 (336.4/3)	27091803 (2/2)	30856901 (4/4)	31079701 (500/4)	39906301 (350/3)	47240726 (1000/1)		
Colorant	0.17%	0.81%	1.08%	1.11%	1.76%	1.83%	0.79%	0.31%	0.66%		
Conductor	79.61%	87.50%	85.61%	85.16%	52.65%	62.51%	80.90%	75.34%	83.67%		
Cross Filler	0.00%	0.00%	0.00%	0.00%	0.00%	0.00%	0.00%	0.00%	0.00%		
Drain Wire	0.00%	0.00%	0.00%	0.00%	0.00%	0.00%	0.00%	0.00%	0.00%		
Insulation	0.00%	0.00%	0.00%	0.00%	0.00%	0.00%	0.00%	0.00%	0.00%		
Jacketing	20.23%	11.68%	13.31%	13.73%	45.59%	35.67%	18.30%	24.35%	15.67%		
Rip Cord	0.00%	0.00%	0.00%	0.00%	0.00%	0.00%	0.00%	0.00%	0.00%		
Таре	0.00%	0.00%	0.00%	0.00%	0.00%	0.00%	0.00%	0.00%	0.00%		
Other	0.00%	0.00%	0.00%	0.00%	0.00%	0.00%	0.00%	0.00%	0.00%		
Total	100.00%	100.00%	100.00%	100.00%	100.00%	100.00%	100.00%	100.00%	100.00%		

	Perc	entage in m	ass (%)
Material	55417801 (350/4)	55418801 (500/3)	69231901 (350/4)
Colorant	1.43%	1.45%	0.31%
Conductor	77.60%	79.80%	75.34%
Cross Filler	0.00%	0.00%	0.00%
Drain Wire	0.00%	0.00%	0.00%
Insulation	0.00%	0.00%	0.00%
Jacketing	20.96%	18.75%	24.35%
Rip Cord	0.00%	0.00%	0.00%
Таре	0.00%	0.00%	0.00%
Other	0.00%	0.00%	0.00%
Total	100.00%	100.00%	100.00%

#### **Placing on the Market / Application Rules**

HI-SCORE duplex 600 volt secondary UD cable meets or exceeds the following applicable ASTM specifications:

B-231 Aluminum 1350 Conductors, Concentric-Lay-Stranded.

B-609 Aluminum 1350 Round Wire, Annealed and Intermidiate Tempers, for Electrical Purposes.



Southwire AL 600V UD

Energy Distribution Networks Cable





According to ISO 14025, EN 15804, and ISO 21930:2017

## **Properties of Declared Product as Shipped**

Southwire AL 600V UD Energy Distribution Networks cables are delivered as a complete unit, inclusive of all installation materials and instructions.

## **Methodological Framework**

#### **Functional Unit**

The declaration refers to the functional unit of 1 meter of installed cable as specified in the PCR.

Declared u	nit		Percentage in ma	ss (%)
Product Number	Gauge Size	Number of Conductors	Weight (kg/m)	Conversion factor to 1 kg
30921101	500 KCMIL	3	2.39	0.42
10259001	1/0 AWG	2	0.42	2.38
10462002	2 AWG	2	0.22	4.58
22731401	336.4 KCMIL	3	1.62	0.62
27091803	2 AWG	2	0.35	2.84
30856901	4 AWG	4	0.38	2.66
31079701	500 KCMIL	4	3.22	0.31
39906301	350 KCMIL	3	2.37	0.42
47240726	1000 KCMIL	1	1.67	0.60
55417801	350 KCMIL	4	2.29	0.44
55418801	500 KCMIL	3	2.38	0.42
69231901	350 KCMIL	4	2.37	0.42



Southwire AL 600V UD

**Energy Distribution Networks Cable** 





According to ISO 14025, EN 15804, and ISO 21930:2017

#### **System Boundary**

This is a cradle to grave Environmental Product Declaration. The following life cycle phases were considered:

Produ	uct Sta	age	Pro	truction ocess tage		Use Stage End of Life Stage					je*	Benefits and Loads Beyond the System Boundaries				
Raw material supply	Transport	Manufacturing	Transport from gate to the site	Construction/ installation process	Use	Maintenance	Repair	Replacement	Refurbishment	Operational energy use	Operational water use	Deconstruction /demolition	Transport	Waste processing	Disposal	Reuse-Recovery- Recycling potential
A1	A2	A3	A4	A5	B1	B1 B2 B3 B4 B5 B6 B7 0						C1	C2	C3	C4	D
X	Х	Χ	Х	Х	Х	Х	Х	Х	Х	Х	Х	Х	Х	Х	Х	Х

Description of the System Boundary Stages Corresponding to the PCR

(X = Included; MND = Module Not Declared)

#### **Reference Service Life**

The reference service life of a properly installed Southwire AL 600V UD Energy Distribution Networks cable is 40 years. The building estimated service life is 60 years.

#### **Allocation**

Allocation was determined on a per meter basis.

#### **Cut-off Criteria**

Processes whose total contribution to the final result, with respect to their mass and in relation to all considered impact categories, is less than 1% can be neglected. The sum of the neglected processes may not exceed 5% by mass of the considered impact categories. For that a documented assumption is admissible.

For Hazardous Substances the following requirements apply:

- The Life Cycle Inventory (LCI) of hazardous substances will be included, if the inventory is available.
- If the LCI for a hazardous substance is not available, the substance will appear as an input in the LCI of the product, if its mass represents more than 0.1% of the product composition.
- If the LCI of a hazardous substance is approximated by modeling another substance, documentation will be provided.

This EPD is in compliance with the cut-off criteria. No processes were neglected or excluded unless specifically stated in the EPD. Capital items for the production processes (machine. buildings. etc.) were not taken into consideration.



<sup>\*</sup>This includes provision of all materials, products and energy, packaging processing and its transport, as well as waste processing up to the end-of waste state or disposal of final residues.

Southwire AL 600V UD

Energy Distribution Networks Cable





According to ISO 14025, EN 15804, and ISO 21930:2017

#### **Data Sources**

Primary data were collected for every process in the product system under the control of Southwire. Secondary data from the ecoinvent database were utilized when necessary. These data were evaluated and have temporal, geographic, and technical coverage appropriate to the scope of the product category.

#### **Data Quality**

The data sources used are complete and representative of North American systems in terms of the geographic and technological coverage and are a recent vintage (i.e. less than ten years old). The data used for primary data are based on direct information sources of the manufacturers. Secondary data sets were used for raw materials extraction and processing, end of life, transportation, and energy production flows. Wherever secondary data is used, the study adopts critically reviewed data for consistency, precision, and reproducibility to limit uncertainty.

#### **Period Under Review**

The period under review is the full calendar year of 2020.

#### **Treatment of Biogenic Carbon**

The uptake and release of biogenic carbon throughout the product life cycle follows ISO 21930:2017 Section 7.2.7.

#### **Comparability and Benchmarking**

A comparison or an evaluation of EPD data is only possible if all data sets to be compared were created according to EN 15804 and the building context, respectively the product-specific characteristics of performance, are taken into account. Environmental declarations from different programs may not be comparable. Full conformance with the PCR allows for EPD comparability only when all stages a product's life cycle have been considered. However, variations and deviations are possible.

#### **Units**

The LCA results within this EPD are reported in SI units.

#### **Additional Environmental Information**

#### **Background data**

For life cycle modeling of the considered products, the SimaPro v9.2 Software System for Life Cycle Engineering, developed by PRe Sustainability, is used. The ecoinvent database contains consistent and documented datasets which are documented online. To ensure comparability of results in the LCA, the basic data of the ecoinvent database were used for energy, transportation, and auxiliary materials.



Southwire AL 600V UD

**Energy Distribution Networks Cable** 

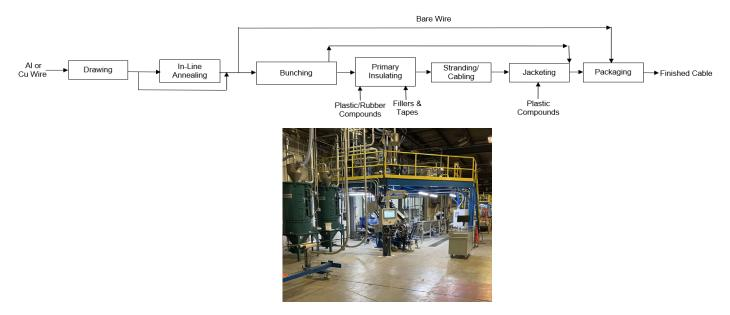




According to ISO 14025, EN 15804, and ISO 21930:2017

#### **Manufacturing**

All wire and cable products in this study include a conductor. The conductor is made of some metal, primarily copper or aluminum, and is annealed and formed into strands by a drawing process. The conductors are bunched together, sometimes after having an insulating material applied in an extrusion process. Cables that are not bare cables include some sort of insulation and possibly a jacket. The cables that include jacketing go through jacket extrusion after the wires have been bunched.



#### **Packaging**

All packaging is fully recyclable. The packaging material is composed primarily of wood, with cardboard and plastic materials used for individual product packaging. Packaging can vary based on final product size and length. The percent breakdown of packaging is based on manufacturing facilities but actual amounts will be based on the product's final weight or density.

	Quantity (% By Weight)
Material	Value
Cardboard	0.00%
Other	23.06%
Plastic	0.03%
Wood	76.91%
Total	100.00%

#### **Transformation**

Transport to Building Site (A4)									
Name	Value	Unit							
Fuel type	Die	esel							
Liters of fuel	38	l/100km							
Transport distance	300	km							
Capacity utilization (including empty runs)	-	%							
Gross density of products transported	-	kg/m <sup>3</sup>							
Weight of products transported	-	kg							
Volume of products transported	-	m <sup>3</sup>							
Capacity utilization volume factor	0.9	-							



Southwire AL 600V UD

**Energy Distribution Networks Cable** 





According to ISO 14025, EN 15804, and ISO 21930:2017

#### **Product Installation**

Southwire AL 600V UD Energy Distribution Networks cables are distributed through and installed by trained installation technicians adhering to local/national standards and requirements. Installation accounts for the energy consumption, material wastage, and support materials use during the installation process, as well as waste treatment of packaging materials. The installation scrap was assumed to be a 5% average in accordance with the PCR. Installation is typically completed using battery-powered equipment, but this is below the cut-off criteria.

			Installation	n into the b	uilding (A5)				
Name	30921101 (500/3)	10259001 (1/0/2)	10462002 (2/2)	22731401 (336.4/3)	27091803 (2/2)	30856901 (4/4)	31079701 (500/4)	39906301 (350/3)	Unit
Auxiliary materials	-	-	-	-	-	-	-	-	kg
Water consumption	-	-	-	-	-	-	-	-	$m^3$
Other resources	-	-	-	-	-	-	-	-	kg
Electricity consumption	-	-	-	-	-	-	-	-	kWh
Other energy carriers	-	-	-	-	-	-	-	-	MJ
Product loss per functional unit	0.12	0.02	0.01	0.08	0.02	0.02	0.16	0.12	kg
Waste materials at construction site	0.12	0.02	0.01	0.08	0.02	0.02	0.16	0.12	kg
Output substance (recycle)	0.08	0.01	0.01	0.05	0.01	0.01	0.11	0.08	kg
Output substance (landfill)	0.01	0.00	0.00	0.01	0.00	0.00	0.02	0.01	kg
Output substance (incineration)	0.02	0.01	0.00	0.02	0.01	0.01	0.03	0.03	kg
Packaging waste (recycle)	0.27	0.05	0.02	0.18	0.04	0.04	0.36	0.27	kg
Packaging waste (landfill)	0.09	0.02	0.01	0.06	0.01	0.01	0.12	0.09	kg
Packaging waste (incineration)	0.02	0.00	0.00	0.02	0.00	0.00	0.03	0.02	kg
Direct emissions to ambient air*, soil, and water	0.08	0.01	0.01	0.05	0.01	0.01	0.10	0.07	kg CO <sub>2</sub>
VOC emissions	-	-	-	-	-	-	-	-	kg

<sup>\*</sup>CO2 emissions to air from disposal of packaging



Southwire AL 600V UD

Southwire®



According to ISO 14025, EN 15804, and ISO 21930:2017

Energy Distribution Networks Cable

	Installation	n into the bu	uilding (A5)		
Name	47240726 (1000/1)	55417801 (350/4)	55418801 (500/3)	69231901 (350/4)	Unit
Auxiliary materials	-	-	-	-	kg
Water consumption	-	-	-	-	$m^3$
Other resources	-	-	-	-	kg
Electricity consumption	-	-	-	-	kWh
Other energy carriers	-	-	-	-	MJ
Product loss per functional unit	0.08	0.11	0.12	0.12	kg
Waste materials at construction site	0.08	0.11	0.12	0.12	kg
Output substance (recycle)	0.06	0.08	0.08	0.08	kg
Output substance (landfill)	0.01	0.01	0.01	0.01	kg
Output substance (incineration)	0.01	0.03	0.02	0.03	kg
Packaging waste (recycle)	0.19	0.26	0.27	0.27	kg
Packaging waste (landfill)	0.06	0.08	0.09	0.09	kg
Packaging waste (incineration)	0.02	0.02	0.02	0.02	kg
Direct emissions to ambient air*, soil, and water	0.05	0.07	0.08	0.07	kg CO <sub>2</sub>
VOC emissions	-	-	-	-	kg

<sup>\*</sup>CO2 emissions to air from disposal of packaging



Southwire AL 600V UD

Energy Distribution Networks Cable





According to ISO 14025, EN 15804, and ISO 21930:2017

Reference Service Life								
Name	Value	Unit						
Reference Service Life	40	years						
Estimated Building Service Life	60	years						
Number of Replacements	1	number						

#### **Product Use**

No cleaning, maintenance, repair, or refurbishment is required.

Operational energy use was modeled as use phase losses determined by the IEC 61156-5 standard. The maximum loss values for each cable category are detailed in the table below and were used in the B6 stage.

<b>Operational Energy</b>	perational Energy Use (B6)										
Name	30921101 (500/3)	10259001 (1/0/2)	10462002 (2/2)	22731401 (336.4/3)	27091803 (2/2)	30856901 (4/4)	31079701 (500/4)	39906301 (350/3)	47240726 (1000/1)	Unit	
Water consumption	-	-	-	-	-	-	-	-	-	m <sup>3</sup>	
Electricity consumption	0.05	0.14	0.23	0.05	0.16	0.15	0.05	0.05	0.06	kWh	
Other energy carriers	-	-	-	-	-	-	-	-	-	MJ	
Equipment output	-	-	-	-	-	-	-	-	-	kW	
Direct emissions to ambient air, soil, and water	-	-	-	-	-	-	-	-	-	kg	

Operational Energy Use (B6)										
Name	55417801 (350/4)	55418801 (500/3)	69231901 (350/4)	Unit						
Water consumption	-	-	-	m <sup>3</sup>						
Electricity consumption	0.05	0.05	0.05	kWh						
Other energy carriers	-	-	_	MJ						
Equipment output	-	-	-	kW						
Direct emissions to ambient air, soil, and water	-	-	-	kg						

The equation below was used to calculate the electricity used in the B6 stage.

E=Z × I^2×∆t

(Equation 1)

Where Z is the linear resistivity of the cable, I is the current, and t is the time that they are used for.



Southwire AL 600V UD

Energy Distribution Networks Cable





According to ISO 14025, EN 15804, and ISO 21930:2017

## Disposal

The product can be mechanically dissembled to separate the different materials. 85% of the metals used are recyclable, the remining 15% of metals are sent to landfill. The remainder of components are disposed of through waste incineration with energy recovery, in accordance with the PCR.

End of life (C1-C	4)									
Name	30921101 (500/3)	10259001 (1/0/2)	10462002 (2/2)	22731401 (336.4/3)	27091803 (2/2)	30856901 (4/4)	31079701 (500/4)	39906301 (350/3)	47240726 (1000/1)	Unit
Collected	1.62	0.25	0.16	1.06	0.16	0.20	2.22	1.52	1.19	kg
Collected as mixed construction waste	0.77	0.17	0.06	0.57	0.19	0.18	1.01	0.85	0.48	kg
Reuse	0.00	0.00	0.00	0.00	0.00	0.00	0.00	0.00	0.00	kg
Recycling	1.62	0.25	0.16	1.06	0.16	0.20	2.22	1.52	1.19	kg
Landfilling	0.29	0.04	0.03	0.19	0.03	0.04	0.39	0.27	0.21	kg
Incineration with energy recovery	0.49	0.12	0.03	0.38	0.17	0.14	0.62	0.58	0.27	kg
Energy conversion	44.00	44.00	44.00	44.00	44.00	44.00	44.00	44.00	44.00	%
Removals of biogenic carbon	-	-	-	-	-	-	-	-	-	kg

End of life (C1-C	(4)			
Name	55417801 (350/4)	55418801 (500/3)	69231901 (350/4)	Unit
Collected	1.51	1.62	1.52	kg
Collected as mixed construction waste	0.78	0.77	0.85	kg
Reuse	0.00	0.00	0.00	kg
Recycling	1.51	1.62	1.52	kg
Landfilling	0.27	0.29	0.27	kg
Incineration with energy recovery	0.51	0.48	0.58	kg
Energy conversion	44.00	44.00	44.00	%
Removals of biogenic carbon	-	-	-	kg



#### Southwire AL 600V UD

Energy Distribution Networks Cable





According to ISO 14025, EN 15804, and ISO 21930:2017

## **Re-use Phase**

Re-use of the product is not common due to the nature of hard-wiring the product into the building system.

Re-Use, recovery,	And/Or Re	cycling Pot	ential (D)							
Name	30921101 (500/3)	10259001 (1/0/2)	10462002 (2/2)	22731401 (336.4/3)	27091803 (2/2)	30856901 (4/4)	31079701 (500/4)	39906301 (350/3)	47240726 (1000/1)	Unit
Net energy benefit from energy recovery from waste treatment declared as exported energy in C3 (R>0.6)	9.56	1.03	0.62	4.72	3.27	2.77	12.08	11.47	5.34	MJ
Net energy benefit from thermal energy due to treatment of waste declared as exported energy in C4 (R<0.6)		0.00	0.00	0.00	0.00	0.00	0.00	0.00	0.00	MJ
Net energy benefit from material flow declared in C3 for energy recovery	0.00	0.00	0.00	0.00	0.00	0.00	0.00	0.00	0.00	MJ
Process and conversi efficiencies	ion									
Further assumptions development (e.g. fur processing technolog assumptions on correfactors);	ther ies,									

Re-Use, recovery, And/Or Recycling Potential (D)				
Name	55417801 (350/4)	55418801 (500/3)	69231901 (350/4)	Unit
Net energy benefit from energy recovery from waste treatment declared as exported energy in C3 (R>0.6)	10.07	9.45	11.47	MJ
Net energy benefit from thermal energy due to treatment of waste declared as exported energy in C4 (R<0.6)	0.00	0.00	0.00	MJ
Net energy benefit from material flow declared in C3 for energy recovery	0.00	0.00	0.00	MJ
Process and conversion efficiencies				
Further assumptions for scenario development (e.g. further processing technologies, assumptions on correction factors);				



Southwire AL 600V UD

**Energy Distribution Networks Cable** 





According to ISO 14025, EN 15804, and ISO 21930:2017

## LCA Results - 30921101 (500/3)

Results shown below were calculated using TRACI 2.1 Methodology.

TRACI 2.1 I	mpact Assessment										
Parameter	Parameter	Unit	A1-A3	A4	A5	B4	В6	C2	C3	C4	D
GWP	Global warming potential	kg CO <sub>2</sub> -Eq.	4.7E+01	7.0E-02	7.6E-03	4.9E+01	3.3E-02	2.2E-02	1.7E+00	4.0E-02	-6.9E+01
ODP	Depletion potential of the stratospheric ozone layer	kg CFC-11 Eq.	1.9E-06	2.7E-12	3.0E-10	2.0E-06	5.3E-13	8.5E-13	3.3E-08	2.8E-09	-2.4E-06
AP Air	Acidification potential for air emissions	kg SO <sub>2</sub> -Eq.	3.6E-01	4.2E-04	3.0E-05	3.7E-01	2.8E-04	1.3E-04	7.5E-04	1.2E-04	-5.6E-01
EP	Eutrophication potential	kg N-Eq.	2.4E-01	2.3E-05	4.3E-04	2.4E-01	3.8E-06	7.4E-06	3.9E-04	3.5E-04	-3.4E-01
SP	Smog formation potential	kg O <sub>3</sub> -Eq.	3.3E+00	1.1E-02	8.0E-04	3.3E+00	1.9E-03	3.6E-03	1.2E-02	2.4E-03	-5.0E+00
FFD	Fossil Fuel Depletion	MJ-surplus	2.3E+01	1.3E-01	9.8E-03	2.3E+01	2.8E-02	4.2E-02	1.6E-01	2.8E-02	-2.7E+01

<sup>\*</sup>All use phase and disposal stages have been considered and only those with non-zero values have been reported

Results shown below were calculated using CML 2001 - April 2013 Methodology.

CML 4.1 li	mpact Assessment	<u> </u>	<u> </u>			<u> </u>					
Parameter	Parameter	Unit	A1-A3	A4	A5	B4	В6	C2	C3	C4	D
GWP	Global warming potential	kg CO <sub>2</sub> -Eq.	4.7E+01	7.0E-02	8.4E-03	4.9E+01	3.3E-02	2.2E-02	1.7E+00	4.0E-02	-6.9E+01
ODP	Depletion potential of the stratospheric ozone layer	kg CFC-11 Eq.	1.4E-06	2.6E-12	2.3E-10	1.4E-06	5.3E-13	8.5E-13	3.3E-08	2.8E-09	-2.4E-06
AP Air	Acidification potential for air emissions	kg SO <sub>2</sub> -Eq.	3.8E-01	3.4E-04	2.4E-05	3.8E-01	2.8E-04	1.3E-04	7.5E-04	1.2E-04	-5.6E-01
EP	Eutrophication potential	kg(PO <sub>4</sub> ) <sup>3</sup> -Eq.	1.1E-01	6.1E-05	1.6E-04	1.1E-01	3.8E-06	7.4E-06	3.9E-04	3.5E-04	-3.4E-01
POCP	Formation potential of tropospheric ozone photochemical oxidants	kg ethane-Eq.	1.9E-02	1.6E-05	1.9E-06	3.7E-02	1.9E-03	3.6E-03	1.2E-02	2.4E-03	-5.0E+00
ADPE	Abiotic depletion potential for non-fossil resources	kg Sb-Eq.	5.4E-05	0.0E+00	3.1E-09	2.3E-01	2.8E-02	4.2E-02	1.6E-01	2.8E-02	-2.7E+01
ADPF	Abiotic depletion potential for fossil resources	MJ	4.6E+02	9.0E-01	6.7E-02	4.6E+02	3.3E-02	2.2E-02	1.7E+00	4.0E-02	-6.9E+01

<sup>\*</sup>All use phase and disposal stages have been considered and only those with non-zero values have been reported

Resource l	Jse			-	<u> </u>						
Parameter	Parameter	Unit	A1-A3	A4	A5	B4	В6	C2	C3	C4	D
RPR <sub>E</sub>	Renewable primary energy as energy carrier	MJ	2.0E+01	0.0E+00	3.6E-04	2.0E+01	0.0E+00	0.0E+00	1.4E-01	1.1E-02	-1.2E+01
RPR <sub>M</sub>	Renewable primary energy resources as material utilization	MJ	4.6E+00	0.0E+00	2.3E-01	4.8E+00	0.0E+00	0.0E+00	0.0E+00	0.0E+00	0.0E+00
NRPR <sub>E</sub>	Nonrenewable primary energy as energy carrier	MJ	4.9E+02	9.0E-01	6.7E-02	4.9E+02	4.6E-01	2.8E-01	1.5E+00	2.6E-01	-7.1E+02
NRPR <sub>M</sub>	Nonrenewable primary energy as material utilization	MJ	2.2E+01	0.0E+00	1.1E+00	2.3E+01	0.0E+00	0.0E+00	0.0E+00	0.0E+00	0.0E+00
SM	Use of secondary material	kg	0.0E+00	0.0E+00	0.0E+00	0.0E+00	0.0E+00	0.0E+00	0.0E+00	0.0E+00	0.0E+00
RSF	Use of renewable secondary fuels	MJ	0.0E+00	0.0E+00	0.0E+00	0.0E+00	0.0E+00	0.0E+00	0.0E+00	0.0E+00	0.0E+00
NRSF	Use of nonrenewable secondary fuels	MJ	0.0E+00	0.0E+00	0.0E+00	0.0E+00	0.0E+00	0.0E+00	0.0E+00	0.0E+00	0.0E+00
RE	Energy recovered from disposed waste	MJ	0.0E+00	0.0E+00	0.0E+00	0.0E+00	0.0E+00	0.0E+00	0.0E+00	0.0E+00	-7.2E+02
FW	Use of net fresh water	m <sup>3</sup>	1.2E-01	0.0E+00	1.4E-05	1.6E-01	0.0E+00	0.0E+00	4.6E-02	1.4E-04	-1.5E-01

<sup>\*</sup>All use phase and disposal stages have been considered and only those with non-zero values have been reported



Southwire AL 600V UD

Energy Distribution Networks Cable





According to ISO 14025, EN 15804, and ISO 21930:2017

Results below contain the output flows and wastes throughout the life cycle of the product.

Output Flow	Output Flows and Waste Categories												
Parameter	Parameter	Unit	A1-A3	A4	A5	B4	В6	C2	C3	C4	D		
HWD	Hazardous waste disposed	kg	4.3E-05	0.0E+00	2.1E-06	4.5E-05	0.0E+00	0.0E+00	0.0E+00	0.0E+00	0.0E+00		
NHWD	Non-hazardous waste disposed	kg	3.8E-02	0.0E+00	9.0E-02	4.1E-01	0.0E+00	0.0E+00	0.0E+00	2.9E-01	0.0E+00		
HLRW	High-level radioactive waste	kg	1.2E-01	0.0E+00	1.4E-05	1.2E-01	0.0E+00	0.0E+00	6.9E-06	1.3E-06	0.0E+00		
ILLRW	Intermediate- and low- level radioactive waste	kg	0.0E+00										
CRU	Components for re-use	kg	0.0E+00										
MR	Materials for recycling	kg	1.2E-01	0.0E+00	2.7E-01	2.0E+00	0.0E+00	0.0E+00	1.6E+00	0.0E+00	0.0E+00		
MER	Materials for energy recovery	kg	0.0E+00	0.0E+00	2.2E-02	2.0E+00	0.0E+00	0.0E+00	4.9E-01	0.0E+00	0.0E+00		
EE	Recovered energy exported from system	MJ	0.0E+00	0.0E+00	0.0E+00	4.7E+00	0.0E+00	0.0E+00	4.7E+00	0.0E+00	0.0E+00		

<sup>\*</sup>All use phase and disposal stages have been considered and only those with non-zero values have been reported

Resource Use												
Parameter	Parameter	Unit	A1-A3	A4	A5	B4	В6	C2	C3	C4	D	
BCRP	Biogenic Carbon Removal from Product	kg CO <sub>2</sub>	0.0E+00									
BCEP	Biogenic Carbon Emissions from Product	kg CO₂	0.0E+00									
BCRK	Biogenic Carbon Removal from Packaging	kg CO₂	7.6E-02	0.0E+00	0.0E+00	7.6E-02	0.0E+00	0.0E+00	0.0E+00	0.0E+00	0.0E+00	
BCEK	Biogenic Carbon Emissions from Packaging	kg CO₂	0.0E+00	0.0E+00	7.6E-02	7.6E-02	0.0E+00	0.0E+00	0.0E+00	0.0E+00	0.0E+00	
BCEW	Biogenic Carbon Emissions from Combustion of Waste from Renewable Sources Used in Production Process	kg CO₂	0.0E+00									
CCE	Calcination Carbon Emissions	kg CO <sub>2</sub>	0.0E+00									
CCR	Carbonation Carbon Removal	kg CO <sub>2</sub>	0.0E+00									
CWNR	Carbon Emissions from Combustion of Waste from Non-renewable Sources Used in Production Process	kg CO₂	0.0E+00									

<sup>\*</sup>All use phase and disposal stages have been considered and only those with non-zero values have been reported



Southwire AL 600V UD

**Energy Distribution Networks Cable** 

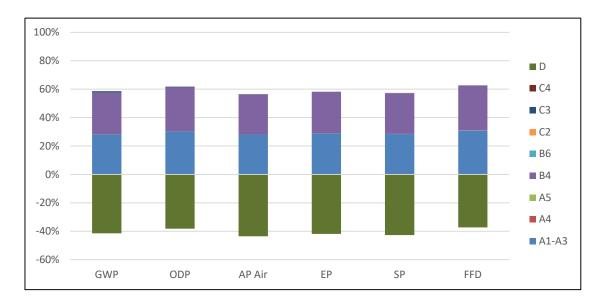




According to ISO 14025, EN 15804, and ISO 21930:2017

## LCA Interpretation - 30921101 (500/3)

The production life cycle stage (A1-A3) and in life energy usage (B6) dominate the impacts across all impact categories. This is due to the upstream production of materials used in the product, along with electricity use in the manufacturing of the product and the consumption of electricity during the cable's usage. With one replacement required over a life-span of a building, the replacement stage (B4) dominates from duplicating these stages. Module B4 excludes operational energy use and all benefits and loads beyond the system boundary. As one replacement occurs in the specified building service life, module B6 includes the energy usage of two products and module D includes the benefits of two products.





Southwire AL 600V UD

**Energy Distribution Networks Cable** 





According to ISO 14025, EN 15804, and ISO 21930:2017

## LCA Results - 10259001 (1/0/2)

Results shown below were calculated using TRACI 2.1 Methodology.

TRACI 2.1 I	mpact Assessment										
Parameter	Parameter	Unit	A1-A3	A4	A5	B4	В6	C2	C3	C4	D
GWP	Global warming potential	kg CO <sub>2</sub> -Eq.	4.6E+00	6.4E-03	7.0E-04	4.7E+00	1.5E-01	2.0E-03	1.3E-01	3.0E-03	-6.7E+00
ODP	Depletion potential of the stratospheric ozone layer	kg CFC-11 Eq.	1.9E-07	2.4E-13	2.8E-11	1.9E-07	2.5E-12	7.7E-14	2.5E-09	2.1E-10	-2.4E-07
AP Air	Acidification potential for air emissions	kg SO <sub>2</sub> -Eq.	3.6E-02	3.8E-05	2.7E-06	3.6E-02	1.3E-03	1.2E-05	5.7E-05	8.8E-06	-5.5E-02
EP	Eutrophication potential	kg N-Eq.	2.3E-02	2.1E-06	3.9E-05	2.3E-02	1.8E-05	6.7E-07	3.0E-05	2.7E-05	-3.4E-02
SP	Smog formation potential	kg O₃-Eq.	3.2E-01	1.0E-03	7.3E-05	3.3E-01	8.7E-03	3.3E-04	9.1E-04	1.9E-04	-4.8E-01
FFD	Fossil Fuel Depletion	MJ-surplus	2.1E+00	1.2E-02	8.9E-04	2.1E+00	1.3E-01	3.9E-03	1.2E-02	2.1E-03	-2.5E+00

<sup>\*</sup>All use phase and disposal stages have been considered and only those with non-zero values have been reported

Results shown below were calculated using CML 2001 - April 2013 Methodology.

CML 4.1 li	mpact Assessment										
Parameter	Parameter	Unit	A1-A3	A4	A5	B4	В6	C2	C3	C4	D
GWP	Global warming potential	kg CO <sub>2</sub> -Eq.	4.6E+00	6.4E-03	7.7E-04	4.7E+00	1.5E-01	2.0E-03	1.3E-01	3.0E-03	-6.7E+00
ODP	Depletion potential of the stratospheric ozone layer	kg CFC-11 Eq.	1.3E-07	2.4E-13	2.1E-11	1.4E-07	2.5E-12	7.7E-14	2.5E-09	2.1E-10	-2.4E-07
AP Air	Acidification potential for air emissions	kg SO₂-Eq.	3.7E-02	3.1E-05	2.2E-06	3.7E-02	1.3E-03	1.2E-05	5.7E-05	8.8E-06	-5.5E-02
EP	Eutrophication potential	kg(PO <sub>4</sub> ) <sup>3</sup> -Eq.	1.1E-02	5.6E-06	1.4E-05	1.1E-02	1.8E-05	6.7E-07	3.0E-05	2.7E-05	-3.4E-02
POCP	Formation potential of tropospheric ozone photochemical oxidants	kg ethane-Eq.	1.9E-03	1.4E-06	1.7E-07	3.3E-03	8.7E-03	3.3E-04	9.1E-04	1.9E-04	-4.8E-01
ADPE	Abiotic depletion potential for non-fossil resources	kg Sb-Eq.	5.0E-06	0.0E+00	2.9E-10	1.8E-02	1.3E-01	3.9E-03	1.2E-02	2.1E-03	-2.5E+00
ADPF	Abiotic depletion potential for fossil resources	MJ	4.4E+01	8.2E-02	6.1E-03	4.4E+01	1.5E-01	2.0E-03	1.3E-01	3.0E-03	-6.7E+00

<sup>\*</sup>All use phase and disposal stages have been considered and only those with non-zero values have been reported

Resource l	Jse										
Parameter	Parameter	Unit	A1-A3	A4	A5	B4	В6	C2	C3	C4	D
$RPR_E$	Renewable primary energy as energy carrier	MJ	1.4E+00	0.0E+00	3.3E-05	1.5E+00	0.0E+00	0.0E+00	1.1E-02	8.3E-04	-1.2E+00
$RPR_{M}$	Renewable primary energy resources as material utilization	MJ	8.1E-01	0.0E+00	4.1E-02	8.5E-01	0.0E+00	0.0E+00	0.0E+00	0.0E+00	0.0E+00
$NRPR_{E}$	Nonrenewable primary energy as energy carrier	MJ	4.6E+01	8.2E-02	6.2E-03	4.7E+01	2.1E+00	2.6E-02	1.1E-01	2.0E-02	-6.9E+01
$NRPR_{M}$	Nonrenewable primary energy as material utilization	MJ	2.3E+00	0.0E+00	1.2E-01	2.5E+00	0.0E+00	0.0E+00	0.0E+00	0.0E+00	0.0E+00
SM	Use of secondary material	kg	0.0E+00								
RSF	Use of renewable secondary fuels	MJ	0.0E+00								
NRSF	Use of nonrenewable secondary fuels	MJ	0.0E+00								
RE	Energy recovered from disposed waste	MJ	0.0E+00	-7.0E+01							
FW	Use of net fresh water	m <sup>3</sup>	1.1E-02	0.0E+00	1.3E-06	1.5E-02	0.0E+00	0.0E+00	3.5E-03	1.0E-05	-1.4E-02

<sup>\*</sup>All use phase and disposal stages have been considered and only those with non-zero values have been reported



Southwire AL 600V UD

**Energy Distribution Networks Cable** 





According to ISO 14025, EN 15804, and ISO 21930:2017

Results below contain the output flows and wastes throughout the life cycle of the product.

<b>Output Flow</b>	s and Waste Catego	ries									
Parameter	Parameter	Unit	A1-A3	A4	A5	B4	В6	C2	C3	C4	D
HWD	Hazardous waste disposed	kg	7.5E-06	0.0E+00	3.7E-07	7.8E-06	0.0E+00	0.0E+00	0.0E+00	0.0E+00	0.0E+00
NHWD	Non-hazardous waste disposed	kg	6.6E-03	0.0E+00	1.6E-02	6.7E-02	0.0E+00	0.0E+00	0.0E+00	4.5E-02	0.0E+00
HLRW	High-level radioactive waste	kg	1.1E-02	0.0E+00	1.3E-06	1.1E-02	0.0E+00	0.0E+00	5.2E-07	9.6E-08	0.0E+00
ILLRW	Intermediate- and low- level radioactive waste	kg	0.0E+00								
CRU	Components for re-use	kg	0.0E+00								
MR	Materials for recycling	kg	2.2E-02	0.0E+00	4.8E-02	3.2E-01	0.0E+00	0.0E+00	2.5E-01	0.0E+00	0.0E+00
MER	Materials for energy recovery	kg	0.0E+00	0.0E+00	3.9E-03	1.3E-01	0.0E+00	0.0E+00	1.2E-01	0.0E+00	0.0E+00
EE	Recovered energy exported from system	MJ	0.0E+00	0.0E+00	0.0E+00	1.0E+00	0.0E+00	0.0E+00	1.0E+00	0.0E+00	0.0E+00

<sup>\*</sup>All use phase and disposal stages have been considered and only those with non-zero values have been reported

Resource Use         Parameter         Unit         A1-A3         A4         A5         B4         B6         C2         C3         C4         D													
Parameter	Parameter	Unit	A1-A3	A4	A5	B4	В6	C2	C3	C4	D		
BCRP	Biogenic Carbon Removal from Product	kg CO <sub>2</sub>	0.0E+00										
BCEP	Biogenic Carbon Emissions from Product	kg CO <sub>2</sub>	0.0E+00										
BCRK	Biogenic Carbon Removal from Packaging	kg CO <sub>2</sub>	1.3E-02	0.0E+00	0.0E+00	1.3E-02	0.0E+00	0.0E+00	0.0E+00	0.0E+00	0.0E+00		
BCEK	Biogenic Carbon Emissions from Packaging	kg CO <sub>2</sub>	0.0E+00	0.0E+00	1.3E-02	1.3E-02	0.0E+00	0.0E+00	0.0E+00	0.0E+00	0.0E+00		
BCEW	Biogenic Carbon Emissions from Combustion of Waste from Renewable Sources Used in Production Process	kg CO₂	0.0E+00										
CCE	Calcination Carbon Emissions	kg CO <sub>2</sub>	0.0E+00										
CCR	Carbonation Carbon Removal	kg CO <sub>2</sub>	0.0E+00										
CWNR	Carbon Emissions from Combustion of Waste from Non-renewable Sources Used in Production Process	kg CO₂	0.0E+00										

<sup>\*</sup>All use phase and disposal stages have been considered and only those with non-zero values have been reported



Southwire AL 600V UD

**Energy Distribution Networks Cable** 

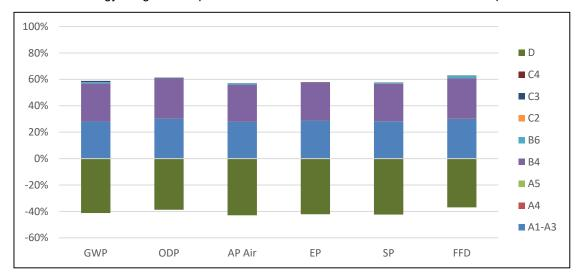




According to ISO 14025, EN 15804, and ISO 21930:2017

# LCA Interpretation - 10259001 (1/0/2)

The production life cycle stage (A1-A3) and in life energy usage (B6) dominate the impacts across all impact categories. This is due to the upstream production of materials used in the product, along with electricity use in the manufacturing of the product and the consumption of electricity during the cable's usage. With one replacement required over a life-span of a building, the replacement stage (B4) dominates from duplicating these stages. Module B4 excludes operational energy use and all benefits and loads beyond the system boundary. As one replacement occurs in the specified building service life, module B6 includes the energy usage of two products and module D includes the benefits of two products.



## LCA Results - 10462002 (2/2)

Results shown below were calculated using TRACI 2.1 Methodology.

TRACI 2.1 I	mpact Assessment										
Parameter	Parameter	Unit	A1-A3	A4	A5	B4	В6	C2	C3	C4	D
GWP	Global warming potential	kg CO <sub>2</sub> -Eq.	4.6E+00	6.4E-03	7.0E-04	4.7E+00	1.5E-01	2.0E-03	1.3E-01	3.0E-03	-6.7E+00
ODP	Depletion potential of the stratospheric ozone layer	kg CFC-11 Eq.	1.9E-07	2.4E-13	2.8E-11	1.9E-07	2.5E-12	7.7E-14	2.5E-09	2.1E-10	-2.4E-07
AP Air	Acidification potential for air emissions	kg SO <sub>2</sub> -Eq.	3.6E-02	3.8E-05	2.7E-06	3.6E-02	1.3E-03	1.2E-05	5.7E-05	8.8E-06	-5.5E-02
EP	Eutrophication potential	kg N-Eq.	2.3E-02	2.1E-06	3.9E-05	2.3E-02	1.8E-05	6.7E-07	3.0E-05	2.7E-05	-3.4E-02
SP	Smog formation potential	kg O <sub>3</sub> -Eq.	3.2E-01	1.0E-03	7.3E-05	3.3E-01	8.7E-03	3.3E-04	9.1E-04	1.9E-04	-4.8E-01
FFD	Fossil Fuel Depletion	MJ-surplus	2.1E+00	1.2E-02	8.9E-04	2.1E+00	1.3E-01	3.9E-03	1.2E-02	2.1E-03	-2.5E+00

<sup>\*</sup>All use phase and disposal stages have been considered and only those with non-zero values have been reported



Southwire AL 600V UD

Energy Distribution Networks Cable





According to ISO 14025, EN 15804, and ISO 21930:2017

Results shown below were calculated using CML 2001 - April 2013 Methodology.

<b>CML</b> 4.1 li	mpact Assessment										
Parameter	Parameter	Unit	A1-A3	A4	A5	B4	В6	C2	C3	C4	D
GWP	Global warming potential	kg CO <sub>2</sub> -Eq.	4.6E+00	6.4E-03	7.7E-04	4.7E+00	1.5E-01	2.0E-03	1.3E-01	3.0E-03	-6.7E+00
ODP	Depletion potential of the stratospheric ozone layer	kg CFC-11 Eq.	1.3E-07	2.4E-13	2.1E-11	1.4E-07	2.5E-12	7.7E-14	2.5E-09	2.1E-10	-2.4E-07
AP Air	Acidification potential for air emissions	kg SO <sub>2</sub> -Eq.	3.7E-02	3.1E-05	2.2E-06	3.7E-02	1.3E-03	1.2E-05	5.7E-05	8.8E-06	-5.5E-02
EP	Eutrophication potential	kg(PO <sub>4</sub> ) <sup>3</sup> -Eq.	1.1E-02	5.6E-06	1.4E-05	1.1E-02	1.8E-05	6.7E-07	3.0E-05	2.7E-05	-3.4E-02
POCP	Formation potential of tropospheric ozone photochemical oxidants	kg ethane-Eq.	1.9E-03	1.4E-06	1.7E-07	3.3E-03	8.7E-03	3.3E-04	9.1E-04	1.9E-04	-4.8E-01
ADPE	Abiotic depletion potential for non-fossil resources	kg Sb-Eq.	5.0E-06	0.0E+00	2.9E-10	1.8E-02	1.3E-01	3.9E-03	1.2E-02	2.1E-03	-2.5E+00
ADPF	Abiotic depletion potential for fossil resources	MJ	4.4E+01	8.2E-02	6.1E-03	4.4E+01	1.5E-01	2.0E-03	1.3E-01	3.0E-03	-6.7E+00

<sup>\*</sup>All use phase and disposal stages have been considered and only those with non-zero values have been reported

Resource I	Use										
Parameter	Parameter	Unit	A1-A3	A4	A5	B4	В6	C2	C3	C4	D
$RPR_E$	Renewable primary energy as energy carrier	MJ	1.8E+00	0.0E+00	3.3E-05	1.8E+00	0.0E+00	0.0E+00	1.1E-02	8.3E-04	-1.2E+0
RPR <sub>M</sub>	Renewable primary energy resources as material utilization	MJ	4.2E-01	0.0E+00	2.1E-02	4.4E-01	0.0E+00	0.0E+00	0.0E+00	0.0E+00	0.0E+00
NRPR <sub>E</sub>	Nonrenewable primary energy as energy carrier	MJ	4.7E+01	8.2E-02	6.2E-03	4.7E+01	2.1E+00	2.6E-02	1.1E-01	2.0E-02	-6.9E+0
NRPR <sub>M</sub>	Nonrenewable primary energy as material utilization	MJ	1.4E+00	0.0E+00	7.0E-02	1.5E+00	0.0E+00	0.0E+00	0.0E+00	0.0E+00	0.0E+00
SM	Use of secondary material	kg	0.0E+00								
RSF	Use of renewable secondary fuels	MJ	0.0E+00								
NRSF	Use of nonrenewable secondary fuels	MJ	0.0E+00								
RE	Energy recovered from disposed waste	MJ	0.0E+00	-7.0E+0							
FW	Use of net fresh water	m <sup>3</sup>	1.1E-02	0.0E+00	1.3E-06	1.5E-02	0.0E+00	0.0E+00	3.5E-03	1.0E-05	-1.4E-02

<sup>\*</sup>All use phase and disposal stages have been considered and only those with non-zero values have been reported



Southwire AL 600V UD

Energy Distribution Networks Cable





According to ISO 14025, EN 15804, and ISO 21930:2017

Results below contain the output flows and wastes throughout the life cycle of the product.

<b>Output Flow</b>	s and Waste Categor	ries									
Parameter	Parameter	Unit	A1-A3	A4	A5	B4	В6	C2	C3	C4	D
HWD	Hazardous waste disposed	kg	3.9E-06	0.0E+00	1.9E-07	4.1E-06	0.0E+00	0.0E+00	0.0E+00	0.0E+00	0.0E+00
NHWD	Non-hazardous waste disposed	kg	3.5E-03	0.0E+00	8.2E-03	4.0E-02	0.0E+00	0.0E+00	0.0E+00	2.8E-02	0.0E+00
HLRW	High-level radioactive waste	kg	1.1E-02	0.0E+00	1.3E-06	1.1E-02	0.0E+00	0.0E+00	5.2E-07	9.6E-08	0.0E+00
ILLRW	Intermediate- and low- level radioactive waste	kg	0.0E+00								
CRU	Components for re-use	kg	0.0E+00								
MR	Materials for recycling	kg	1.1E-02	0.0E+00	2.5E-02	2.0E-01	0.0E+00	0.0E+00	1.6E-01	0.0E+00	0.0E+00
MER	Materials for energy recovery	kg	0.0E+00	0.0E+00	2.0E-03	3.3E-02	0.0E+00	0.0E+00	3.1E-02	0.0E+00	0.0E+00
EE	Recovered energy exported from system	MJ	0.0E+00	0.0E+00	0.0E+00	6.2E-01	0.0E+00	0.0E+00	6.2E-01	0.0E+00	0.0E+00

<sup>\*</sup>All use phase and disposal stages have been considered and only those with non-zero values have been reported

Resource Use         Parameter         Unit         A1-A3         A4         A5         B4         B6         C2         C3         C4         D													
Parameter	Parameter	Unit	A1-A3	A4	A5	B4	В6	C2	C3	C4	D		
BCRP	Biogenic Carbon Removal from Product	kg CO₂	0.0E+00										
BCEP	Biogenic Carbon Emissions from Product	kg CO <sub>2</sub>	0.0E+00										
BCRK	Biogenic Carbon Removal from Packaging	kg CO <sub>2</sub>	6.9E-03	0.0E+00	0.0E+00	6.9E-03	0.0E+00	0.0E+00	0.0E+00	0.0E+00	0.0E+00		
BCEK	Biogenic Carbon Emissions from Packaging	kg CO₂	0.0E+00	0.0E+00	6.9E-03	6.9E-03	0.0E+00	0.0E+00	0.0E+00	0.0E+00	0.0E+00		
BCEW	Biogenic Carbon Emissions from Combustion of Waste from Renewable Sources Used in Production Process	kg CO₂	0.0E+00										
CCE	Calcination Carbon Emissions	kg CO <sub>2</sub>	0.0E+00										
CCR	Carbonation Carbon Removal	kg CO <sub>2</sub>	0.0E+00										
CWNR	Carbon Emissions from Combustion of Waste from Non-renewable Sources Used in Production Process	kg CO₂	0.0E+00										

<sup>\*</sup>All use phase and disposal stages have been considered and only those with non-zero values have been reported



Southwire AL 600V UD

**Energy Distribution Networks Cable** 

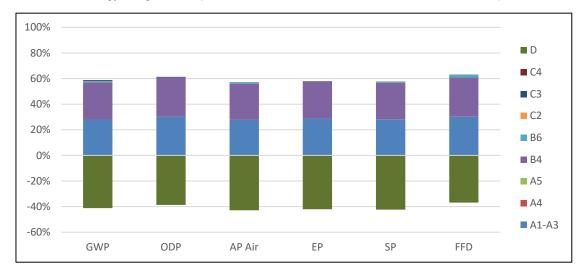




According to ISO 14025, EN 15804, and ISO 21930:2017

## LCA Interpretation - 10462002 (2/2)

The production life cycle stage (A1-A3) and in life energy usage (B6) dominate the impacts across all impact categories. This is due to the upstream production of materials used in the product, along with electricity use in the manufacturing of the product and the consumption of electricity during the cable's usage. With one replacement required over a life-span of a building, the replacement stage (B4) dominates from duplicating these stages. Module B4 excludes operational energy use and all benefits and loads beyond the system boundary. As one replacement occurs in the specified building service life, module B6 includes the energy usage of two products and module D includes the benefits of two products.



## LCA Results - 22731401 (336.4/3)

Results shown below were calculated using TRACI 2.1 Methodology.

TRACI 2.1 I	mpact Assessment										
Parameter	Parameter	Unit	A1-A3	A4	A5	B4	В6	C2	C3	C4	D
GWP	Global warming potential	kg CO <sub>2</sub> -Eq.	3.1E+01	4.7E-02	5.2E-03	3.2E+01	3.3E-02	1.5E-02	9.9E-01	2.3E-02	-4.5E+01
ODP	Depletion potential of the stratospheric ozone layer	kg CFC-11 Eq.	1.3E-06	1.8E-12	2.1E-10	1.3E-06	5.3E-13	5.7E-13	1.9E-08	1.6E-09	-1.6E-06
AP Air	Acidification potential for air emissions	kg SO <sub>2</sub> -Eq.	2.4E-01	2.8E-04	2.0E-05	2.4E-01	2.8E-04	9.0E-05	4.3E-04	6.7E-05	-3.6E-01
EP	Eutrophication potential	kg N-Eq.	1.6E-01	1.6E-05	2.9E-04	1.6E-01	3.8E-06	5.0E-06	2.2E-04	2.0E-04	-2.2E-01
SP	Smog formation potential	kg O <sub>3</sub> -Eq.	2.2E+00	7.7E-03	5.4E-04	2.2E+00	1.9E-03	2.5E-03	6.9E-03	1.4E-03	-3.2E+00
FFD	Fossil Fuel Depletion	MJ-surplus	1.4E+01	9.1E-02	6.6E-03	1.5E+01	2.8E-02	2.9E-02	9.0E-02	1.6E-02	-1.7E+01

<sup>\*</sup>All use phase and disposal stages have been considered and only those with non-zero values have been reported



Southwire AL 600V UD

Energy Distribution Networks Cable





According to ISO 14025, EN 15804, and ISO 21930:2017

Results shown below were calculated using CML 2001 - April 2013 Methodology.

CML 4.1 li	mpact Assessment										
Parameter	Parameter	Unit	A1-A3	A4	A5	B4	В6	C2	C3	C4	D
GWP	Global warming potential	kg CO <sub>2</sub> -Eq.	3.1E+01	4.7E-02	5.7E-03	3.2E+01	3.3E-02	1.5E-02	9.9E-01	2.3E-02	-4.5E+01
ODP	Depletion potential of the stratospheric ozone layer	kg CFC-11 Eq.	9.1E-07	1.8E-12	1.5E-10	9.3E-07	5.3E-13	5.7E-13	1.9E-08	1.6E-09	-1.6E-06
AP Air	Acidification potential for air emissions	kg SO <sub>2</sub> -Eq.	2.5E-01	2.3E-04	1.7E-05	2.5E-01	2.8E-04	9.0E-05	4.3E-04	6.7E-05	-3.6E-01
EP	Eutrophication potential	kg(PO <sub>4</sub> ) <sup>3</sup> -Eq.	7.4E-02	4.1E-05	1.1E-04	7.5E-02	3.8E-06	5.0E-06	2.2E-04	2.0E-04	-2.2E-01
POCP	Formation potential of tropospheric ozone photochemical oxidants	kg ethane-Eq.	1.3E-02	1.1E-05	1.3E-06	2.3E-02	1.9E-03	2.5E-03	6.9E-03	1.4E-03	-3.2E+00
ADPE	Abiotic depletion potential for non-fossil resources	kg Sb-Eq.	1.2E-04	0.0E+00	2.1E-09	1.3E-01	2.8E-02	2.9E-02	9.0E-02	1.6E-02	-1.7E+01
ADPF	Abiotic depletion potential for fossil resources	MJ	3.0E+02	6.1E-01	4.5E-02	3.0E+02	3.3E-02	1.5E-02	9.9E-01	2.3E-02	-4.5E+01

<sup>\*</sup>All use phase and disposal stages have been considered and only those with non-zero values have been reported

Resource l	Jse										
Parameter	Parameter	Unit	A1-A3	A4	A5	B4	В6	C2	C3	C4	D
RPR <sub>E</sub>	Renewable primary energy as energy carrier	MJ	1.3E+01	0.0E+00	2.5E-04	1.3E+01	0.0E+00	0.0E+00	8.0E-02	6.3E-03	-7.8E+0
RPR <sub>M</sub>	Renewable primary energy resources as material utilization	MJ	3.1E+00	0.0E+00	1.6E-01	3.3E+00	0.0E+00	0.0E+00	0.0E+00	0.0E+00	0.0E+00
NRPR <sub>E</sub>	Nonrenewable primary energy as energy carrier	MJ	3.2E+02	6.1E-01	4.6E-02	3.2E+02	4.6E-01	1.9E-01	8.4E-01	1.5E-01	-4.6E+0
NRPR <sub>M</sub>	Nonrenewable primary energy as material utilization	MJ	1.1E+01	0.0E+00	5.4E-01	1.1E+01	0.0E+00	0.0E+00	0.0E+00	0.0E+00	0.0E+00
SM	Use of secondary material	kg	0.0E+00								
RSF	Use of renewable secondary fuels	MJ	0.0E+00								
NRSF	Use of nonrenewable secondary fuels	MJ	0.0E+00								
RE	Energy recovered from disposed waste	MJ	0.0E+00	-4.7E+0							
FW	Use of net fresh water	m <sup>3</sup>	7.7E-02	0.0E+00	9.7E-06	1.0E-01	0.0E+00	0.0E+00	2.7E-02	7.8E-05	-9.6E-0

<sup>\*</sup>All use phase and disposal stages have been considered and only those with non-zero values have been reported



Southwire AL 600V UD

Energy Distribution Networks Cable





According to ISO 14025, EN 15804, and ISO 21930:2017

Results below contain the output flows and wastes throughout the life cycle of the product.

<b>Output Flow</b>	s and Waste Categor	ries									
Parameter	Parameter	Unit	A1-A3	A4	A5	B4	В6	C2	C3	C4	D
HWD	Hazardous waste disposed	kg	2.9E-05	0.0E+00	1.4E-06	3.0E-05	0.0E+00	0.0E+00	0.0E+00	0.0E+00	0.0E+00
NHWD	Non-hazardous waste disposed	kg	2.6E-02	0.0E+00	6.1E-02	2.7E-01	0.0E+00	0.0E+00	0.0E+00	1.9E-01	0.0E+00
HLRW	High-level radioactive waste	kg	7.7E-02	0.0E+00	9.7E-06	7.7E-02	0.0E+00	0.0E+00	4.0E-06	7.3E-07	0.0E+00
ILLRW	Intermediate- and low- level radioactive waste	kg	0.0E+00								
CRU	Components for re-use	kg	0.0E+00								
MR	Materials for recycling	kg	8.4E-02	0.0E+00	1.9E-01	1.3E+00	0.0E+00	0.0E+00	1.1E+00	0.0E+00	0.0E+00
MER	Materials for energy recovery	kg	0.0E+00	0.0E+00	1.5E-02	3.9E-01	0.0E+00	0.0E+00	3.8E-01	0.0E+00	0.0E+00
EE	Recovered energy exported from system	MJ	0.0E+00	0.0E+00	0.0E+00	4.7E+00	0.0E+00	0.0E+00	4.7E+00	0.0E+00	0.0E+00

<sup>\*</sup>All use phase and disposal stages have been considered and only those with non-zero values have been reported

Resource Use         Parameter         Unit         A1-A3         A4         A5         B4         B6         C2         C3         C4         D													
Parameter	Parameter	Unit	A1-A3	A4	A5	B4	В6	C2	C3	C4	D		
BCRP	Biogenic Carbon Removal from Product	kg CO <sub>2</sub>	0.0E+00										
BCEP	Biogenic Carbon Emissions from Product	kg CO <sub>2</sub>	0.0E+00										
BCRK	Biogenic Carbon Removal from Packaging	kg CO <sub>2</sub>	5.1E-02	0.0E+00	0.0E+00	5.1E-02	0.0E+00	0.0E+00	0.0E+00	0.0E+00	0.0E+00		
BCEK	Biogenic Carbon Emissions from Packaging	kg CO <sub>2</sub>	0.0E+00	0.0E+00	5.1E-02	5.1E-02	0.0E+00	0.0E+00	0.0E+00	0.0E+00	0.0E+00		
BCEW	Biogenic Carbon Emissions from Combustion of Waste from Renewable Sources Used in Production Process	kg CO₂	0.0E+00										
CCE	Calcination Carbon Emissions	kg CO <sub>2</sub>	0.0E+00										
CCR	Carbonation Carbon Removal	kg CO₂	0.0E+00										
CWNR	Carbon Emissions from Combustion of Waste from Non-renewable Sources Used in Production Process	kg CO₂	0.0E+00										

<sup>\*</sup>All use phase and disposal stages have been considered and only those with non-zero values have been reported



Southwire AL 600V UD

**Energy Distribution Networks Cable** 

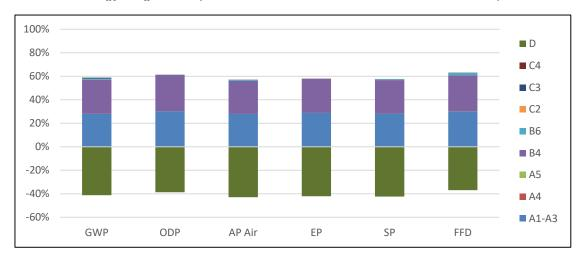




According to ISO 14025, EN 15804, and ISO 21930:2017

## LCA Interpretation - 22731401 (336.4/3)

The production life cycle stage (A1-A3) and in life energy usage (B6) dominate the impacts across all impact categories. This is due to the upstream production of materials used in the product, along with electricity use in the manufacturing of the product and the consumption of electricity during the cable's usage. With one replacement required over a life-span of a building, the replacement stage (B4) dominates from duplicating these stages. Module B4 excludes operational energy use and all benefits and loads beyond the system boundary. As one replacement occurs in the specified building service life, module B6 includes the energy usage of two products and module D includes the benefits of two products.



## LCA Results - 27091803 (2/2)

Results shown below were calculated using TRACI 2.1 Methodology.

	1												
<b>TRACI 2.1 I</b>	mpact Assessment												
Parameter	Parameter	Unit	A1-A3	A4	A5	B4	В6	C2	C3	C4	D		
GWP	Global warming potential	kg CO <sub>2</sub> -Eq.	5.0E+00	1.0E-02	1.1E-03	5.4E+00	1.0E-01	3.3E-03	4.3E-01	1.0E-02	-7.5E+00		
ODP	Depletion potential of the stratospheric ozone layer	kg CFC-11 Eq.	2.1E-07	3.9E-13	4.5E-11	2.2E-07	1.7E-12	1.2E-13	8.4E-09	6.9E-10	-2.4E-07		
AP Air	Acidification potential for air emissions	kg SO <sub>2</sub> -Eq.	3.7E-02	6.1E-05	4.3E-06	3.7E-02	9.0E-04	1.9E-05	1.9E-04	2.9E-05	-6.1E-02		
EP	Eutrophication potential	kg N-Eq.	2.4E-02	3.4E-06	6.3E-05	2.4E-02	1.2E-05	1.1E-06	9.7E-05	8.8E-05	-3.3E-02		
SP	Smog formation potential	kg O₃-Eq.	3.4E-01	1.7E-03	1.2E-04	3.5E-01	6.0E-03	5.3E-04	3.0E-03	6.2E-04	-5.2E-01		
FFD	Fossil Fuel Depletion	MJ-surplus	3.3E+00	2.0E-02	1.4E-03	3.4E+00	9.1E-02	6.3E-03	3.9E-02	7.0E-03	-3.8E+00		

<sup>\*</sup>All use phase and disposal stages have been considered and only those with non-zero values have been reported



Southwire AL 600V UD

Energy Distribution Networks Cable





According to ISO 14025, EN 15804, and ISO 21930:2017

Results shown below were calculated using CML 2001 - April 2013 Methodology.

CML 4.1 li	mpact Assessment										
Parameter	Parameter	Unit	A1-A3	A4	A5	B4	В6	C2	C3	C4	D
GWP	Global warming potential	kg CO <sub>2</sub> -Eq.	5.0E+00	1.0E-02	1.2E-03	5.4E+00	1.0E-01	3.3E-03	4.3E-01	1.0E-02	-7.5E+00
ODP	Depletion potential of the stratospheric ozone layer	kg CFC-11 Eq.	1.5E-07	3.9E-13	3.4E-11	1.6E-07	1.7E-12	1.2E-13	8.4E-09	6.9E-10	-2.4E-07
AP Air	Acidification potential for air emissions	kg SO <sub>2</sub> -Eq.	3.8E-02	5.1E-05	3.6E-06	3.8E-02	9.0E-04	1.9E-05	1.9E-04	2.9E-05	-6.1E-02
EP	Eutrophication potential	$kg(PO_4)^3$ -Eq.	1.2E-02	9.0E-06	2.3E-05	1.2E-02	1.2E-05	1.1E-06	9.7E-05	8.8E-05	-3.3E-02
POCP	Formation potential of tropospheric ozone photochemical oxidants	kg ethane-Eq.	2.0E-03	2.3E-06	2.8E-07	6.1E-03	6.0E-03	5.3E-04	3.0E-03	6.2E-04	-5.2E-01
ADPE	Abiotic depletion potential for non-fossil resources	kg Sb-Eq.	7.2E-06	0.0E+00	4.6E-10	5.2E-02	9.1E-02	6.3E-03	3.9E-02	7.0E-03	-3.8E+00
ADPF	Abiotic depletion potential for fossil resources	MJ	5.3E+01	1.3E-01	9.8E-03	5.4E+01	1.1E-01	3.3E-03	4.3E-01	1.0E-02	-7.5E+00

<sup>\*</sup>All use phase and disposal stages have been considered and only those with non-zero values have been reported

Resource l	Resource Use         Parameter         Parameter         Unit         A1-A3         A4         A5         B4         B6         C2         C3         C4         D													
Parameter	Parameter	Unit	A1-A3	A4	A5	B4	В6	C2	C3	C4	D			
RPR <sub>E</sub>	Renewable primary energy as energy carrier	MJ	2.7E+00	0.0E+00	5.4E-05	2.7E+00	0.0E+00	0.0E+00	3.5E-02	2.7E-03	-1.1E+00			
$RPR_M$	Renewable primary energy resources as material utilization	MJ	6.8E-01	0.0E+00	3.4E-02	7.1E-01	0.0E+00	0.0E+00	0.0E+00	0.0E+00	0.0E+00			
NRPR <sub>E</sub>	Nonrenewable primary energy as energy carrier	MJ	5.1E+01	1.3E-01	9.9E-03	5.2E+01	1.5E+00	4.2E-02	3.6E-01	6.6E-02	-8.0E+01			
$NRPR_M$	Nonrenewable primary energy as material utilization	MJ	7.4E+00	0.0E+00	3.7E-01	7.8E+00	0.0E+00	0.0E+00	0.0E+00	0.0E+00	0.0E+00			
SM	Use of secondary material	kg	0.0E+00											
RSF	Use of renewable secondary fuels	MJ	0.0E+00											
NRSF	Use of nonrenewable secondary fuels	MJ	0.0E+00											
RE	Energy recovered from disposed waste	MJ	0.0E+00	-8.1E+01										
FW	Use of net fresh water	m <sup>3</sup>	1.4E-02	0.0E+00	2.1E-06	2.6E-02	0.0E+00	0.0E+00	1.2E-02	3.4E-05	-1.4E-02			

<sup>\*</sup>All use phase and disposal stages have been considered and only those with non-zero values have been reported



Southwire AL 600V UD

Energy Distribution Networks Cable





According to ISO 14025, EN 15804, and ISO 21930:2017

Results below contain the output flows and wastes throughout the life cycle of the product.

Output Flows and Waste Categories													
Parameter	Parameter	Unit	A1-A3	A4	A5	B4	В6	C2	C3	C4	D		
HWD	Hazardous waste disposed	kg	6.3E-06	0.0E+00	3.1E-07	6.6E-06	0.0E+00	0.0E+00	0.0E+00	0.0E+00	0.0E+00		
NHWD	Non-hazardous waste disposed	kg	5.6E-03	0.0E+00	1.3E-02	4.7E-02	0.0E+00	0.0E+00	0.0E+00	2.8E-02	0.0E+00		
HLRW	High-level radioactive waste	kg	1.4E-02	0.0E+00	2.1E-06	1.4E-02	0.0E+00	0.0E+00	1.7E-06	3.2E-07	0.0E+00		
ILLRW	Intermediate- and low- level radioactive waste	kg	0.0E+00										
CRU	Components for re-use	kg	0.0E+00										
MR	Materials for recycling	kg	1.8E-02	0.0E+00	4.0E-02	2.2E-01	0.0E+00	0.0E+00	1.6E-01	0.0E+00	0.0E+00		
MER	Materials for energy recovery	kg	0.0E+00	0.0E+00	3.3E-03	1.7E-01	0.0E+00	0.0E+00	1.7E-01	0.0E+00	0.0E+00		
EE	Recovered energy exported from system	MJ	0.0E+00	0.0E+00	0.0E+00	3.3E+00	0.0E+00	0.0E+00	3.3E+00	0.0E+00	0.0E+00		

<sup>\*</sup>All use phase and disposal stages have been considered and only those with non-zero values have been reported

Resource Use         Parameter         Parameter         Unit         A1-A3         A4         A5         B4         B6         C2         C3         C4         D													
Parameter	Parameter	Unit	A1-A3	A4	A5	B4	В6	C2	C3	C4	D		
BCRP	Biogenic Carbon Removal from Product	kg CO <sub>2</sub>	0.0E+00										
BCEP	Biogenic Carbon Emissions from Product	kg CO <sub>2</sub>	0.0E+00										
BCRK	Biogenic Carbon Removal from Packaging	kg CO <sub>2</sub>	1.1E-02	0.0E+00	0.0E+00	1.1E-02	0.0E+00	0.0E+00	0.0E+00	0.0E+00	0.0E+00		
BCEK	Biogenic Carbon Emissions from Packaging	kg CO <sub>2</sub>	0.0E+00	0.0E+00	1.1E-02	1.1E-02	0.0E+00	0.0E+00	0.0E+00	0.0E+00	0.0E+00		
BCEW	Biogenic Carbon Emissions from Combustion of Waste from Renewable Sources Used in Production Process	kg CO₂	0.0E+00										
CCE	Calcination Carbon Emissions	kg CO <sub>2</sub>	0.0E+00										
CCR	Carbonation Carbon Removal	kg CO <sub>2</sub>	0.0E+00										
CWNR	Carbon Emissions from Combustion of Waste from Non-renewable Sources Used in Production Process	kg CO₂	0.0E+00										

<sup>\*</sup>All use phase and disposal stages have been considered and only those with non-zero values have been reported



Southwire AL 600V UD

**Energy Distribution Networks Cable** 

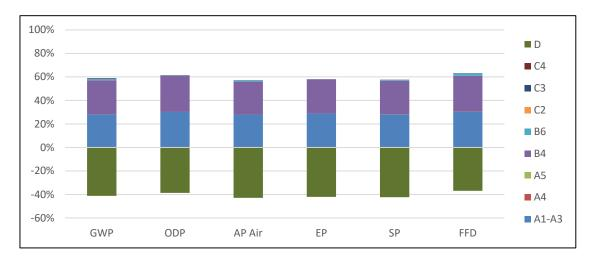




According to ISO 14025, EN 15804, and ISO 21930:2017

## LCA Interpretation - 27091803 (2/2)

The production life cycle stage (A1-A3) and in life energy usage (B6) dominate the impacts across all impact categories. This is due to the upstream production of materials used in the product, along with electricity use in the manufacturing of the product and the consumption of electricity during the cable's usage. With one replacement required over a life-span of a building, the replacement stage (B4) dominates from duplicating these stages. Module B4 excludes operational energy use and all benefits and loads beyond the system boundary. As one replacement occurs in the specified building service life, module B6 includes the energy usage of two products and module D includes the benefits of two products.



# LCA Results - 30856901 (4/4)

Results shown below were calculated using TRACI 2.1 Methodology.

TRACI 2.1 I	mpact Assessment										
Parameter	Parameter	Unit	A1-A3	A4	A5	B4	В6	C2	C3	C4	D
GWP	Global warming potential	kg CO <sub>2</sub> -Eq.	6.1E+00	1.1E-02	1.2E-03	6.5E+00	9.9E-02	3.5E-03	3.9E-01	9.1E-03	-9.1E+00
ODP	Depletion potential of the stratospheric ozone layer	kg CFC-11 Eq.	2.5E-07	4.2E-13	4.8E-11	2.6E-07	1.6E-12	1.3E-13	7.6E-09	6.3E-10	-3.0E-07
AP Air	Acidification potential for air emissions	kg SO <sub>2</sub> -Eq.	4.6E-02	6.6E-05	4.7E-06	4.6E-02	8.5E-04	2.1E-05	1.7E-04	2.6E-05	-7.4E-02
EP	Eutrophication potential	kg N-Eq.	3.0E-02	3.7E-06	6.7E-05	3.0E-02	1.2E-05	1.2E-06	8.8E-05	8.0E-05	-4.2E-02
SP	Smog formation potential	kg O₃-Eq.	4.2E-01	1.8E-03	1.3E-04	4.3E-01	5.7E-03	5.7E-04	2.7E-03	5.6E-04	-6.4E-01
FFD	Fossil Fuel Depletion	MJ-surplus	3.5E+00	2.1E-02	1.5E-03	3.6E+00	8.6E-02	6.7E-03	3.5E-02	6.3E-03	-4.2E+00

<sup>\*</sup>All use phase and disposal stages have been considered and only those with non-zero values have been reported



Southwire AL 600V UD

Energy Distribution Networks Cable





According to ISO 14025, EN 15804, and ISO 21930:2017

Results shown below were calculated using CML 2001 - April 2013 Methodology.

CML 4.1 li	mpact Assessment										
Parameter	Parameter	Unit	A1-A3	A4	A5	B4	В6	C2	C3	C4	D
GWP	Global warming potential	kg CO <sub>2</sub> -Eq.	6.1E+00	1.1E-02	1.3E-03	6.5E+00	9.9E-02	3.5E-03	3.9E-01	9.1E-03	-9.1E+00
ODP	Depletion potential of the stratospheric ozone layer	kg CFC-11 Eq.	1.8E-07	4.1E-13	3.6E-11	1.9E-07	1.6E-12	1.3E-13	7.6E-09	6.3E-10	-3.0E-07
AP Air	Acidification potential for air emissions	kg SO <sub>2</sub> -Eq.	4.8E-02	5.4E-05	3.8E-06	4.8E-02	8.5E-04	2.1E-05	1.7E-04	2.6E-05	-7.4E-02
EP	Eutrophication potential	kg(PO <sub>4</sub> ) <sup>3</sup> -Eq.	1.4E-02	9.6E-06	2.5E-05	1.4E-02	1.2E-05	1.2E-06	8.8E-05	8.0E-05	-4.2E-02
POCP	Formation potential of tropospheric ozone photochemical oxidants	kg ethane-Eq.	2.4E-03	2.5E-06	3.0E-07	6.3E-03	5.7E-03	5.7E-04	2.7E-03	5.6E-04	-6.4E-01
ADPE	Abiotic depletion potential for non-fossil resources	kg Sb-Eq.	8.0E-06	0.0E+00	4.9E-10	4.8E-02	8.6E-02	6.7E-03	3.5E-02	6.3E-03	-4.2E+00
ADPF	Abiotic depletion potential for fossil resources	MJ	6.3E+01	1.4E-01	1.1E-02	6.3E+01	1.0E-01	3.5E-03	3.9E-01	9.1E-03	-9.1E+00

<sup>\*</sup>All use phase and disposal stages have been considered and only those with non-zero values have been reported

Resource l	Jse										
Parameter	Parameter	Unit	A1-A3	A4	A5	B4	В6	C2	C3	C4	D
$RPR_E$	Renewable primary energy as energy carrier	MJ	2.9E+00	0.0E+00	5.7E-05	3.0E+00	0.0E+00	0.0E+00	3.2E-02	2.5E-03	-1.5E+0
RPR <sub>M</sub>	Renewable primary energy resources as material utilization	MJ	7.3E-01	0.0E+00	3.6E-02	7.6E-01	0.0E+00	0.0E+00	0.0E+00	0.0E+00	0.0E+0
NRPR <sub>E</sub>	Nonrenewable primary energy as energy carrier	MJ	6.3E+01	1.4E-01	1.1E-02	6.3E+01	1.4E+00	4.5E-02	3.3E-01	6.0E-02	-9.5E+0
NRPR <sub>M</sub>	Nonrenewable primary energy as material utilization	MJ	6.3E+00	0.0E+00	3.1E-01	6.6E+00	0.0E+00	0.0E+00	0.0E+00	0.0E+00	0.0E+0
SM	Use of secondary material	kg	0.0E+00	0.0E+0							
RSF	Use of renewable secondary fuels	MJ	0.0E+00	0.0E+0							
NRSF	Use of nonrenewable secondary fuels	MJ	0.0E+00	0.0E+0							
RE	Energy recovered from disposed waste	MJ	0.0E+00	-9.7E+(							
FW	Use of net fresh water	m <sup>3</sup>	1.6E-02	0.0E+00	2.2E-06	2.7E-02	0.0E+00	0.0E+00	1.1E-02	3.1E-05	-1.8E-0

<sup>\*</sup>All use phase and disposal stages have been considered and only those with non-zero values have been reported



Southwire AL 600V UD

Energy Distribution Networks Cable





According to ISO 14025, EN 15804, and ISO 21930:2017

Results below contain the output flows and wastes throughout the life cycle of the product.

<b>Output Flow</b>	s and Waste Categor	ries									
Parameter	Parameter	Unit	A1-A3	A4	A5	B4	В6	C2	C3	C4	D
HWD	Hazardous waste disposed	kg	6.7E-06	0.0E+00	3.3E-07	7.0E-06	0.0E+00	0.0E+00	0.0E+00	0.0E+00	0.0E+00
NHWD	Non-hazardous waste disposed	kg	6.0E-03	0.0E+00	1.4E-02	5.5E-02	0.0E+00	0.0E+00	0.0E+00	3.5E-02	0.0E+00
HLRW	High-level radioactive waste	kg	1.6E-02	0.0E+00	2.2E-06	1.6E-02	0.0E+00	0.0E+00	1.6E-06	2.9E-07	0.0E+00
ILLRW	Intermediate- and low- level radioactive waste	kg	0.0E+00								
CRU	Components for re-use	kg	0.0E+00								
MR	Materials for recycling	kg	1.9E-02	0.0E+00	4.3E-02	2.6E-01	0.0E+00	0.0E+00	2.0E-01	0.0E+00	0.0E+00
MER	Materials for energy recovery	kg	0.0E+00	0.0E+00	3.5E-03	1.4E-01	0.0E+00	0.0E+00	1.4E-01	0.0E+00	0.0E+00
EE	Recovered energy exported from system	MJ	0.0E+00	0.0E+00	0.0E+00	2.8E+00	0.0E+00	0.0E+00	2.8E+00	0.0E+00	0.0E+00

<sup>\*</sup>All use phase and disposal stages have been considered and only those with non-zero values have been reported

Resource l	Use										
Parameter	Parameter	Unit	A1-A3	A4	A5	B4	В6	C2	C3	C4	D
BCRP	Biogenic Carbon Removal from Product	kg CO <sub>2</sub>	0.0E+00								
BCEP	Biogenic Carbon Emissions from Product	kg CO₂	0.0E+00								
BCRK	Biogenic Carbon Removal from Packaging	kg CO <sub>2</sub>	1.2E-02	0.0E+00	0.0E+00	1.2E-02	0.0E+00	0.0E+00	0.0E+00	0.0E+00	0.0E+00
BCEK	Biogenic Carbon Emissions from Packaging	kg CO <sub>2</sub>	0.0E+00	0.0E+00	1.2E-02	1.2E-02	0.0E+00	0.0E+00	0.0E+00	0.0E+00	0.0E+00
BCEW	Biogenic Carbon Emissions from Combustion of Waste from Renewable Sources Used in Production Process	kg CO₂	0.0E+00								
CCE	Calcination Carbon Emissions	kg CO <sub>2</sub>	0.0E+00								
CCR	Carbonation Carbon Removal	kg CO <sub>2</sub>	0.0E+00								
CWNR	Carbon Emissions from Combustion of Waste from Non-renewable Sources Used in Production Process	kg CO₂	0.0E+00								

<sup>\*</sup>All use phase and disposal stages have been considered and only those with non-zero values have been reported



Southwire AL 600V UD

**Energy Distribution Networks Cable** 

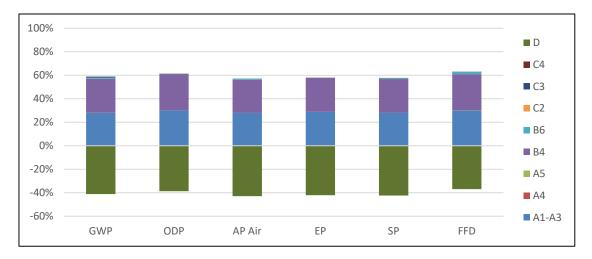




According to ISO 14025, EN 15804, and ISO 21930:2017

## LCA Interpretation - 30856901 (4/4)

The production life cycle stage (A1-A3) and in life energy usage (B6) dominate the impacts across all impact categories. This is due to the upstream production of materials used in the product, along with electricity use in the manufacturing of the product and the consumption of electricity during the cable's usage. With one replacement required over a life-span of a building, the replacement stage (B4) dominates from duplicating these stages. Module B4 excludes operational energy use and all benefits and loads beyond the system boundary. As one replacement occurs in the specified building service life, module B6 includes the energy usage of two products and module D includes the benefits of two products.



# LCA Results - 31079701 (500/4)

Results shown below were calculated using TRACI 2.1 Methodology.

TRACI 2.1 I	FRACI 2.1 Impact Assessment													
Parameter	Parameter	Unit	A1-A3	A4	A5	B4	В6	C2	C3	C4	D			
GWP	Global warming potential	kg CO <sub>2</sub> -Eq.	6.5E+01	9.4E-02	1.0E-02	6.7E+01	3.3E-02	3.0E-02	2.2E+00	5.2E-02	-9.5E+01			
ODP	Depletion potential of the stratospheric ozone layer	kg CFC-11 Eq.	2.6E-06	3.6E-12	4.1E-10	2.7E-06	5.3E-13	1.1E-12	4.3E-08	3.6E-09	-3.3E-06			
AP Air	Acidification potential for air emissions	kg SO <sub>2</sub> -Eq.	5.0E-01	5.6E-04	4.0E-05	5.0E-01	2.8E-04	1.8E-04	9.7E-04	1.5E-04	-7.7E-01			
EP	Eutrophication potential	kg N-Eq.	3.2E-01	3.1E-05	5.8E-04	3.2E-01	3.8E-06	9.9E-06	5.0E-04	4.5E-04	-4.7E-01			
SP	Smog formation potential	kg O₃-Eq.	4.5E+00	1.5E-02	1.1E-03	4.6E+00	1.9E-03	4.9E-03	1.5E-02	3.2E-03	-6.8E+00			
FFD	Fossil Fuel Depletion	MJ-surplus	3.0E+01	1.8E-01	1.3E-02	3.1E+01	2.8E-02	5.7E-02	2.0E-01	3.6E-02	-3.7E+01			

<sup>\*</sup>All use phase and disposal stages have been considered and only those with non-zero values have been reported



Southwire AL 600V UD

Energy Distribution Networks Cable





According to ISO 14025, EN 15804, and ISO 21930:2017

Results shown below were calculated using CML 2001 - April 2013 Methodology.

CML 4.1 li	mpact Assessment										
Parameter	Parameter	Unit	A1-A3	A4	A5	B4	В6	C2	C3	C4	D
GWP	Global warming potential	kg CO <sub>2</sub> -Eq.	6.5E+01	9.4E-02	1.1E-02	6.7E+01	3.3E-02	3.0E-02	2.2E+00	5.2E-02	-9.5E+01
ODP	Depletion potential of the stratospheric ozone layer	kg CFC-11 Eq.	1.9E-06	3.6E-12	3.1E-10	1.9E-06	5.3E-13	1.1E-12	4.3E-08	3.6E-09	-3.3E-06
AP Air	Acidification potential for air emissions	kg SO <sub>2</sub> -Eq.	5.2E-01	4.6E-04	3.3E-05	5.2E-01	2.8E-04	1.8E-04	9.7E-04	1.5E-04	-7.7E-01
EP	Eutrophication potential	kg(PO <sub>4</sub> ) <sup>3</sup> -Eq.	1.5E-01	8.2E-05	2.1E-04	1.5E-01	3.8E-06	9.9E-06	5.0E-04	4.5E-04	-4.7E-01
POCP	Formation potential of tropospheric ozone photochemical oxidants	kg ethane-Eq.	2.6E-02	2.1E-05	2.6E-06	5.0E-02	1.9E-03	4.9E-03	1.5E-02	3.2E-03	-6.8E+00
ADPE	Abiotic depletion potential for non-fossil resources	kg Sb-Eq.	7.3E-05	0.0E+00	4.2E-09	2.9E-01	2.8E-02	5.7E-02	2.0E-01	3.6E-02	-3.7E+01
ADPF	Abiotic depletion potential for fossil resources	MJ	6.3E+02	1.2E+00	9.0E-02	6.3E+02	3.3E-02	3.0E-02	2.2E+00	5.2E-02	-9.5E+01

<sup>\*</sup>All use phase and disposal stages have been considered and only those with non-zero values have been reported

Resource l	Jse										
Parameter	Parameter	Unit	A1-A3	A4	A5	B4	В6	C2	C3	C4	D
RPRE	Renewable primary energy as energy carrier	MJ	2.7E+01	0.0E+00	4.9E-04	2.7E+01	0.0E+00	0.0E+00	1.8E-01	1.4E-02	-1.6E+01
$RPR_{M}$	Renewable primary energy resources as material utilization	MJ	6.2E+00	0.0E+00	3.1E-01	6.5E+00	0.0E+00	0.0E+00	0.0E+00	0.0E+00	0.0E+00
$NRPR_{E}$	Nonrenewable primary energy as energy carrier	MJ	6.6E+02	1.2E+00	9.1E-02	6.7E+02	4.6E-01	3.8E-01	1.9E+00	3.4E-01	-9.7E+02
$NRPR_M$	Nonrenewable primary energy as material utilization	MJ	2.7E+01	0.0E+00	1.4E+00	2.9E+01	0.0E+00	0.0E+00	0.0E+00	0.0E+00	0.0E+00
SM	Use of secondary material	kg	0.0E+00								
RSF	Use of renewable secondary fuels	MJ	0.0E+00								
NRSF	Use of nonrenewable secondary fuels	MJ	0.0E+00								
RE	Energy recovered from disposed waste	MJ	0.0E+00	-9.9E+02							
FW	Use of net fresh water	m <sup>3</sup>	1.6E-01	0.0E+00	1.9E-05	2.2E-01	0.0E+00	0.0E+00	6.0E-02	1.7E-04	-2.0E-01

<sup>\*</sup>All use phase and disposal stages have been considered and only those with non-zero values have been reported



Southwire AL 600V UD

Energy Distribution Networks Cable





According to ISO 14025, EN 15804, and ISO 21930:2017

Results below contain the output flows and wastes throughout the life cycle of the product.

Output Flow	s and Waste Catego	ries									
Parameter	Parameter	Unit	A1-A3	A4	A5	B4	В6	C2	C3	C4	D
HWD	Hazardous waste disposed	kg	5.7E-05	0.0E+00	2.9E-06	6.0E-05	0.0E+00	0.0E+00	0.0E+00	0.0E+00	0.0E+00
NHWD	Non-hazardous waste disposed	kg	5.1E-02	0.0E+00	1.2E-01	5.6E-01	0.0E+00	0.0E+00	0.0E+00	3.9E-01	0.0E+00
HLRW	High-level radioactive waste	kg	1.6E-01	0.0E+00	1.9E-05	1.6E-01	0.0E+00	0.0E+00	8.9E-06	1.6E-06	0.0E+00
ILLRW	Intermediate- and low- level radioactive waste	kg	0.0E+00								
CRU	Components for re-use	kg	0.0E+00								
MR	Materials for recycling	kg	1.7E-01	0.0E+00	3.7E-01	2.8E+00	0.0E+00	0.0E+00	2.2E+00	0.0E+00	0.0E+00
MER	Materials for energy recovery	kg	0.0E+00	0.0E+00	3.0E-02	6.5E-01	0.0E+00	0.0E+00	6.2E-01	0.0E+00	0.0E+00
EE	Recovered energy exported from system	MJ	0.0E+00	0.0E+00	0.0E+00	1.2E+01	0.0E+00	0.0E+00	1.2E+01	0.0E+00	0.0E+00

<sup>\*</sup>All use phase and disposal stages have been considered and only those with non-zero values have been reported

esource l	Use										
Parameter	Parameter	Unit	A1-A3	A4	A5	B4	В6	C2	C3	C4	D
BCRP	Biogenic Carbon Removal from Product	kg CO <sub>2</sub>	0.0E+00								
BCEP	Biogenic Carbon Emissions from Product	kg CO <sub>2</sub>	0.0E+00								
BCRK	Biogenic Carbon Removal from Packaging	kg CO <sub>2</sub>	1.0E-01	0.0E+00	0.0E+00	1.0E-01	0.0E+00	0.0E+00	0.0E+00	0.0E+00	0.0E+00
BCEK	Biogenic Carbon Emissions from Packaging	kg CO <sub>2</sub>	0.0E+00	0.0E+00	1.0E-01	1.0E-01	0.0E+00	0.0E+00	0.0E+00	0.0E+00	0.0E+00
BCEW	Biogenic Carbon Emissions from Combustion of Waste from Renewable Sources Used in Production Process	kg CO₂	0.0E+00								
CCE	Calcination Carbon Emissions	kg CO <sub>2</sub>	0.0E+00								
CCR	Carbonation Carbon Removal	kg CO <sub>2</sub>	0.0E+00								
CWNR	Carbon Emissions from Combustion of Waste from Non-renewable Sources Used in Production Process	kg CO₂	0.0E+00								

<sup>\*</sup>All use phase and disposal stages have been considered and only those with non-zero values have been reported



Southwire AL 600V UD

**Energy Distribution Networks Cable** 

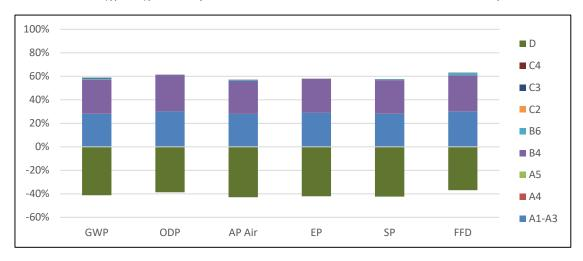




According to ISO 14025, EN 15804, and ISO 21930:2017

## LCA Interpretation - 31079701 (500/4)

The production life cycle stage (A1-A3) and in life energy usage (B6) dominate the impacts across all impact categories. This is due to the upstream production of materials used in the product, along with electricity use in the manufacturing of the product and the consumption of electricity during the cable's usage. With one replacement required over a life-span of a building, the replacement stage (B4) dominates from duplicating these stages. Module B4 excludes operational energy use and all benefits and loads beyond the system boundary. As one replacement occurs in the specified building service life, module B6 includes the energy usage of two products and module D includes the benefits of two products.



## LCA Results - 39906301 (350/3)

Results shown below were calculated using TRACI 2.1 Methodology.

<b>TRACI 2.1 I</b>	mpact Assessment										
Parameter	Parameter	Unit	A1-A3	A4	A5	B4	В6	C2	C3	C4	D
GWP	Global warming potential	kg CO <sub>2</sub> -Eq.	4.5E+01	6.9E-02	7.5E-03	4.7E+01	3.3E-02	2.2E-02	1.9E+00	4.4E-02	-6.6E+01
ODP	Depletion potential of the stratospheric ozone layer	kg CFC-11 Eq.	1.8E-06	2.6E-12	3.0E-10	1.9E-06	5.3E-13	8.4E-13	3.7E-08	3.0E-09	-2.3E-06
AP Air	Acidification potential for air emissions	kg SO <sub>2</sub> -Eq.	3.4E-01	4.1E-04	2.9E-05	3.5E-01	2.8E-04	1.3E-04	8.2E-04	1.3E-04	-5.4E-01
EP	Eutrophication potential	kg N-Eq.	2.2E-01	2.3E-05	4.2E-04	2.2E-01	3.8E-06	7.3E-06	4.2E-04	3.8E-04	-3.2E-01
SP	Smog formation potential	kg O <sub>3</sub> -Eq.	3.1E+00	1.1E-02	7.9E-04	3.2E+00	1.9E-03	3.6E-03	1.3E-02	2.7E-03	-4.7E+00
FFD	Fossil Fuel Depletion	MJ-surplus	2.2E+01	1.3E-01	9.7E-03	2.3E+01	2.8E-02	4.2E-02	1.7E-01	3.1E-02	-2.7E+01

<sup>\*</sup>All use phase and disposal stages have been considered and only those with non-zero values have been reported



Southwire AL 600V UD

Energy Distribution Networks Cable





According to ISO 14025, EN 15804, and ISO 21930:2017

Results shown below were calculated using CML 2001 - April 2013 Methodology.

CML 4.1 li	mpact Assessment										
Parameter	Parameter	Unit	A1-A3	A4	A5	B4	В6	C2	C3	C4	D
GWP	Global warming potential	kg CO <sub>2</sub> -Eq.	4.5E+01	6.9E-02	8.3E-03	4.7E+01	3.3E-02	2.2E-02	1.9E+00	4.4E-02	-6.6E+01
ODP	Depletion potential of the stratospheric ozone layer	kg CFC-11 Eq.	1.3E-06	2.6E-12	2.3E-10	1.3E-06	5.3E-13	8.4E-13	3.7E-08	3.0E-09	-2.3E-06
AP Air	Acidification potential for air emissions	kg SO <sub>2</sub> -Eq.	3.6E-01	3.4E-04	2.4E-05	3.6E-01	2.8E-04	1.3E-04	8.2E-04	1.3E-04	-5.4E-01
EP	Eutrophication potential	kg(PO <sub>4</sub> ) <sup>3</sup> -Eq.	1.1E-01	6.0E-05	1.6E-04	1.1E-01	3.8E-06	7.3E-06	4.2E-04	3.8E-04	-3.2E-01
POCP	Formation potential of tropospheric ozone photochemical oxidants	kg ethane-Eq.	1.8E-02	1.6E-05	1.9E-06	3.8E-02	1.9E-03	3.6E-03	1.3E-02	2.7E-03	-4.7E+00
ADPE	Abiotic depletion potential for non-fossil resources	kg Sb-Eq.	5.3E-05	0.0E+00	3.1E-09	2.4E-01	2.8E-02	4.2E-02	1.7E-01	3.1E-02	-2.7E+01
ADPF	Abiotic depletion potential for fossil resources	MJ	4.4E+02	8.9E-01	6.6E-02	4.5E+02	3.3E-02	2.2E-02	1.9E+00	4.4E-02	-6.6E+01

<sup>\*</sup>All use phase and disposal stages have been considered and only those with non-zero values have been reported

Resource l	Jse										
Parameter	Parameter	Unit	A1-A3	A4	A5	B4	В6	C2	C3	C4	D
RPRE	Renewable primary energy as energy carrier	MJ	1.9E+01	0.0E+00	3.6E-04	1.9E+01	0.0E+00	0.0E+00	1.5E-01	1.2E-02	-1.1E+01
$RPR_{M}$	Renewable primary energy resources as material utilization	MJ	4.6E+00	0.0E+00	2.3E-01	4.8E+00	0.0E+00	0.0E+00	0.0E+00	0.0E+00	0.0E+00
$NRPR_{E}$	Nonrenewable primary energy as energy carrier	MJ	4.6E+02	8.9E-01	6.7E-02	4.6E+02	4.6E-01	2.8E-01	1.6E+00	2.9E-01	-6.8E+02
$NRPR_M$	Nonrenewable primary energy as material utilization	MJ	2.6E+01	0.0E+00	1.3E+00	2.7E+01	0.0E+00	0.0E+00	0.0E+00	0.0E+00	0.0E+00
SM	Use of secondary material	kg	0.0E+00								
RSF	Use of renewable secondary fuels	MJ	0.0E+00								
NRSF	Use of nonrenewable secondary fuels	MJ	0.0E+00								
RE	Energy recovered from disposed waste	MJ	0.0E+00	-6.9E+02							
FW	Use of net fresh water	m <sup>3</sup>	1.1E-01	0.0E+00	1.4E-05	1.6E-01	0.0E+00	0.0E+00	5.1E-02	1.5E-04	-1.4E-01

<sup>\*</sup>All use phase and disposal stages have been considered and only those with non-zero values have been reported



Southwire AL 600V UD

**Energy Distribution Networks Cable** 





According to ISO 14025, EN 15804, and ISO 21930:2017

Results below contain the output flows and wastes throughout the life cycle of the product.

Output Flow	s and Waste Catego	ries									
Parameter	Parameter	Unit	A1-A3	A4	A5	B4	В6	C2	C3	C4	D
HWD	Hazardous waste disposed	kg	4.2E-05	0.0E+00	2.1E-06	4.4E-05	0.0E+00	0.0E+00	0.0E+00	0.0E+00	0.0E+00
NHWD	Non-hazardous waste disposed	kg	3.8E-02	0.0E+00	8.9E-02	3.9E-01	0.0E+00	0.0E+00	0.0E+00	2.7E-01	0.0E+00
HLRW	High-level radioactive waste	kg	1.1E-01	0.0E+00	1.4E-05	1.1E-01	0.0E+00	0.0E+00	7.5E-06	1.4E-06	0.0E+00
ILLRW	Intermediate- and low- level radioactive waste	kg	0.0E+00								
CRU	Components for re-use	kg	0.0E+00								
MR	Materials for recycling	kg	1.2E-01	0.0E+00	2.7E-01	1.9E+00	0.0E+00	0.0E+00	1.5E+00	0.0E+00	0.0E+00
MER	Materials for energy recovery	kg	0.0E+00	0.0E+00	2.2E-02	6.1E-01	0.0E+00	0.0E+00	5.8E-01	0.0E+00	0.0E+00
EE	Recovered energy exported from system	MJ	0.0E+00	0.0E+00	0.0E+00	1.1E+01	0.0E+00	0.0E+00	1.1E+01	0.0E+00	0.0E+00

<sup>\*</sup>All use phase and disposal stages have been considered and only those with non-zero values have been reported

Resource l	Jse										
Parameter	Parameter	Unit	A1-A3	A4	A5	B4	В6	C2	C3	C4	D
BCRP	Biogenic Carbon Removal from Product	kg CO <sub>2</sub>	0.0E+00								
BCEP	Biogenic Carbon Emissions from Product	kg CO <sub>2</sub>	0.0E+00								
BCRK	Biogenic Carbon Removal from Packaging	kg CO <sub>2</sub>	7.5E-02	0.0E+00	0.0E+00	7.5E-02	0.0E+00	0.0E+00	0.0E+00	0.0E+00	0.0E+00
BCEK	Biogenic Carbon Emissions from Packaging	kg CO <sub>2</sub>	0.0E+00	0.0E+00	7.5E-02	7.5E-02	0.0E+00	0.0E+00	0.0E+00	0.0E+00	0.0E+00
BCEW	Biogenic Carbon Emissions from Combustion of Waste from Renewable Sources Used in Production Process	kg CO₂	0.0E+00								
CCE	Calcination Carbon Emissions	kg CO <sub>2</sub>	0.0E+00								
CCR	Carbonation Carbon Removal	kg CO₂	0.0E+00								
CWNR	Carbon Emissions from Combustion of Waste from Non-renewable Sources Used in Production Process	kg CO₂	0.0E+00								

<sup>\*</sup>All use phase and disposal stages have been considered and only those with non-zero values have been reported



Southwire AL 600V UD

**Energy Distribution Networks Cable** 

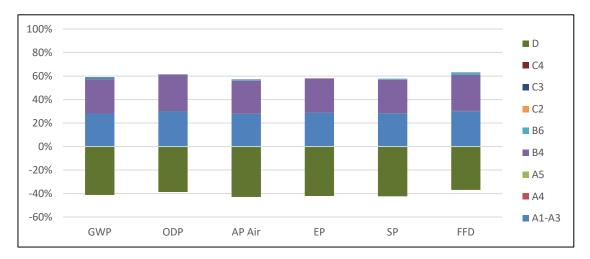




According to ISO 14025, EN 15804, and ISO 21930:2017

### LCA Interpretation - 39906301 (350/3)

The production life cycle stage (A1-A3) and in life energy usage (B6) dominate the impacts across all impact categories. This is due to the upstream production of materials used in the product, along with electricity use in the manufacturing of the product and the consumption of electricity during the cable's usage. With one replacement required over a life-span of a building, the replacement stage (B4) dominates from duplicating these stages. Module B4 excludes operational energy use and all benefits and loads beyond the system boundary. As one replacement occurs in the specified building service life, module B6 includes the energy usage of two products and module D includes the benefits of two products.



#### LCA Results - 47240726 (1000/1)

TRACI 2.1 I	mpact Assessment										
Parameter	Parameter	Unit	A1-A3	A4	A5	B4	В6	C2	C3	C4	D
GWP	Global warming potential	kg CO <sub>2</sub> -Eq.	3.4E+01	4.9E-02	5.3E-03	3.5E+01	3.7E-02	1.5E-02	1.1E+00	2.5E-02	-5.0E+01
ODP	Depletion potential of the stratospheric ozone layer	kg CFC-11 Eq.	1.4E-06	1.9E-12	2.1E-10	1.4E-06	5.9E-13	5.9E-13	2.1E-08	1.7E-09	-1.8E-06
AP Air	Acidification potential for air emissions	kg SO <sub>2</sub> -Eq.	2.7E-01	2.9E-04	2.1E-05	2.7E-01	3.2E-04	9.2E-05	4.7E-04	7.3E-05	-4.1E-01
EP	Eutrophication potential	kg N-Eq.	1.7E-01	1.6E-05	3.0E-04	1.7E-01	4.3E-06	5.2E-06	2.4E-04	2.2E-04	-2.5E-01
SP	Smog formation potential	kg O <sub>3</sub> -Eq.	2.4E+00	8.0E-03	5.6E-04	2.4E+00	2.1E-03	2.5E-03	7.5E-03	1.5E-03	-3.6E+00
FFD	Fossil Fuel Depletion	MJ-surplus	1.6E+01	9.3E-02	6.8E-03	1.6E+01	3.2E-02	3.0E-02	9.8E-02	1.8E-02	-1.9E+01

<sup>\*</sup>All use phase and disposal stages have been considered and only those with non-zero values have been reported



Southwire AL 600V UD

Energy Distribution Networks Cable





According to ISO 14025, EN 15804, and ISO 21930:2017

Results shown below were calculated using CML 2001 - April 2013 Methodology.

<b>CML</b> 4.1 li	CML 4.1 Impact Assessment  Parameter Parameter Unit A1-A3 A4 A5 B4 B6 C2 C3 C4 D													
Parameter	Parameter	Unit	A1-A3	A4	A5	B4	В6	C2	C3	C4	D			
GWP	Global warming potential	kg CO <sub>2</sub> -Eq.	3.4E+01	4.9E-02	5.9E-03	3.5E+01	3.7E-02	1.5E-02	1.1E+00	2.5E-02	-5.0E+01			
ODP	Depletion potential of the stratospheric ozone layer	kg CFC-11 Eq.	9.9E-07	1.8E-12	1.6E-10	1.0E-06	5.9E-13	5.9E-13	2.1E-08	1.7E-09	-1.8E-06			
AP Air	Acidification potential for air emissions	kg SO <sub>2</sub> -Eq.	2.7E-01	2.4E-04	1.7E-05	2.7E-01	3.2E-04	9.2E-05	4.7E-04	7.3E-05	-4.1E-01			
EP	Eutrophication potential	kg(PO <sub>4</sub> ) <sup>3</sup> -Eq.	8.1E-02	4.3E-05	1.1E-04	8.2E-02	4.3E-06	5.2E-06	2.4E-04	2.2E-04	-2.5E-01			
POCP	Formation potential of tropospheric ozone photochemical oxidants	kg ethane-Eq.	1.4E-02	1.1E-05	1.3E-06	2.6E-02	2.1E-03	2.5E-03	7.5E-03	1.5E-03	-3.6E+00			
ADPE	Abiotic depletion potential for non-fossil resources	kg Sb-Eq.	3.8E-05	0.0E+00	2.2E-09	1.5E-01	3.2E-02	3.0E-02	9.8E-02	1.8E-02	-1.9E+01			
ADPF	Abiotic depletion potential for fossil resources	MJ	3.3E+02	6.3E-01	4.7E-02	3.3E+02	3.7E-02	1.6E-02	1.1E+00	2.5E-02	-5.0E+01			

<sup>\*</sup>All use phase and disposal stages have been considered and only those with non-zero values have been reported

Resource l	Jse										
Parameter	Parameter	Unit	A1-A3	A4	A5	B4	В6	C2	C3	C4	D
RPR <sub>E</sub>	Renewable primary energy as energy carrier	MJ	1.4E+01	0.0E+00	2.6E-04	1.4E+01	0.0E+00	0.0E+00	8.8E-02	6.9E-03	-8.6E+00
$RPR_M$	Renewable primary energy resources as material utilization	MJ	3.2E+00	0.0E+00	1.6E-01	3.4E+00	0.0E+00	0.0E+00	0.0E+00	0.0E+00	0.0E+00
NRPR <sub>E</sub>	Nonrenewable primary energy as energy carrier	MJ	3.5E+02	6.3E-01	4.7E-02	3.5E+02	5.1E-01	2.0E-01	9.1E-01	1.6E-01	-5.1E+02
$NRPR_M$	Nonrenewable primary energy as material utilization	MJ	1.2E+01	0.0E+00	6.1E-01	1.3E+01	0.0E+00	0.0E+00	0.0E+00	0.0E+00	0.0E+00
SM	Use of secondary material	kg	0.0E+00								
RSF	Use of renewable secondary fuels	MJ	0.0E+00								
NRSF	Use of nonrenewable secondary fuels	MJ	0.0E+00								
RE	Energy recovered from disposed waste	MJ	0.0E+00	-5.2E+02							
FW	Use of net fresh water	$m^3$	8.3E-02	0.0E+00	1.0E-05	1.1E-01	0.0E+00	0.0E+00	2.9E-02	8.5E-05	-1.1E-01

<sup>\*</sup>All use phase and disposal stages have been considered and only those with non-zero values have been reported



Southwire AL 600V UD

Energy Distribution Networks Cable





According to ISO 14025, EN 15804, and ISO 21930:2017

Results below contain the output flows and wastes throughout the life cycle of the product.

<b>Output Flow</b>	s and Waste Categor	ries									
Parameter	Parameter	Unit	A1-A3	A4	A5	B4	В6	C2	C3	C4	D
HWD	Hazardous waste disposed	kg	3.0E-05	0.0E+00	1.5E-06	3.1E-05	0.0E+00	0.0E+00	0.0E+00	0.0E+00	0.0E+00
NHWD	Non-hazardous waste disposed	kg	2.6E-02	0.0E+00	6.3E-02	3.0E-01	0.0E+00	0.0E+00	0.0E+00	2.1E-01	0.0E+00
HLRW	High-level radioactive waste	kg	8.3E-02	0.0E+00	1.0E-05	8.3E-02	0.0E+00	0.0E+00	4.3E-06	7.9E-07	0.0E+00
ILLRW	Intermediate- and low- level radioactive waste	kg	0.0E+00								
CRU	Components for re-use	kg	0.0E+00								
MR	Materials for recycling	kg	8.6E-02	0.0E+00	1.9E-01	1.5E+00	0.0E+00	0.0E+00	1.2E+00	0.0E+00	0.0E+00
MER	Materials for energy recovery	kg	0.0E+00	0.0E+00	1.6E-02	2.9E-01	0.0E+00	0.0E+00	2.7E-01	0.0E+00	0.0E+00
EE	Recovered energy exported from system	MJ	0.0E+00	0.0E+00	0.0E+00	5.3E+00	0.0E+00	0.0E+00	5.3E+00	0.0E+00	0.0E+00

<sup>\*</sup>All use phase and disposal stages have been considered and only those with non-zero values have been reported

Parameter         Parameter         Unit         A1-A3         A4         A5         B4         B6         C2         C3         C4         D													
Parameter	Parameter	Unit	A1-A3	A4	A5	B4	В6	C2	C3	C4	D		
BCRP	Biogenic Carbon Removal from Product	kg CO₂	0.0E+00										
BCEP	Biogenic Carbon Emissions from Product	kg CO <sub>2</sub>	0.0E+00										
BCRK	Biogenic Carbon Removal from Packaging	kg CO <sub>2</sub>	5.3E-02	0.0E+00	0.0E+00	5.3E-02	0.0E+00	0.0E+00	0.0E+00	0.0E+00	0.0E+00		
BCEK	Biogenic Carbon Emissions from Packaging	kg CO₂	0.0E+00	0.0E+00	5.3E-02	5.3E-02	0.0E+00	0.0E+00	0.0E+00	0.0E+00	0.0E+00		
BCEW	Biogenic Carbon Emissions from Combustion of Waste from Renewable Sources Used in Production Process	kg CO <sub>2</sub>	0.0E+00	0.0E+0									
CCE	Calcination Carbon Emissions	kg CO <sub>2</sub>	0.0E+00										
CCR	Carbonation Carbon Removal	kg CO <sub>2</sub>	0.0E+00										
CWNR	Carbon Emissions from Combustion of Waste from Non-renewable Sources Used in Production Process	kg CO₂	0.0E+00										

<sup>\*</sup>All use phase and disposal stages have been considered and only those with non-zero values have been reported



Southwire AL 600V UD

**Energy Distribution Networks Cable** 

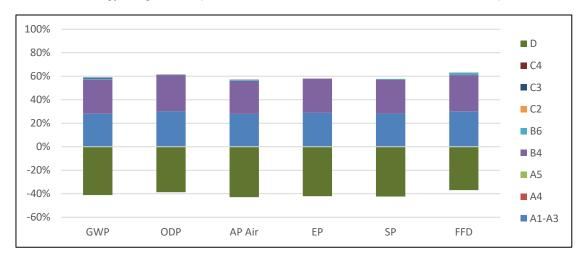




According to ISO 14025, EN 15804, and ISO 21930:2017

### LCA Interpretation - 47240726 (1000/1)

The production life cycle stage (A1-A3) and in life energy usage (B6) dominate the impacts across all impact categories. This is due to the upstream production of materials used in the product, along with electricity use in the manufacturing of the product and the consumption of electricity during the cable's usage. With one replacement required over a life-span of a building, the replacement stage (B4) dominates from duplicating these stages. Module B4 excludes operational energy use and all benefits and loads beyond the system boundary. As one replacement occurs in the specified building service life, module B6 includes the energy usage of two products and module D includes the benefits of two products.



# LCA Results - 55417801 (350/4)

				0,							
TRACI 2.1 I	mpact Assessment										
Parameter	Parameter	Unit	A1-A3	A4	A5	B4	В6	C2	C3	C4	D
GWP	Global warming potential	kg CO <sub>2</sub> -Eq.	4.4E+01	6.7E-02	7.3E-03	4.6E+01	3.3E-02	2.1E-02	1.7E+00	4.0E-02	-6.5E+01
ODP	Depletion potential of the stratospheric ozone layer	kg CFC-11 Eq.	1.8E-06	2.6E-12	2.9E-10	1.8E-06	5.3E-13	8.1E-13	3.4E-08	2.8E-09	-2.3E-06
AP Air	Acidification potential for air emissions	kg SO₂-Eq.	3.4E-01	4.0E-04	2.8E-05	3.4E-01	2.8E-04	1.3E-04	7.5E-04	1.2E-04	-5.3E-01
EP	Eutrophication potential	kg N-Eq.	2.2E-01	2.2E-05	4.1E-04	2.2E-01	3.8E-06	7.1E-06	3.9E-04	3.5E-04	-3.2E-01
SP	Smog formation potential	kg O <sub>3</sub> -Eq.	3.1E+00	1.1E-02	7.6E-04	3.1E+00	1.9E-03	3.5E-03	1.2E-02	2.5E-03	-4.7E+00
FFD	Fossil Fuel Depletion	MJ-surplus	2.2E+01	1.3E-01	9.4E-03	2.2E+01	2.8E-02	4.1E-02	1.6E-01	2.8E-02	-2.6E+01

<sup>\*</sup>All use phase and disposal stages have been considered and only those with non-zero values have been reported



Southwire AL 600V UD

Energy Distribution Networks Cable





According to ISO 14025, EN 15804, and ISO 21930:2017

Results shown below were calculated using CML 2001 - April 2013 Methodology.

<b>CML 4.1 I</b> I	mpact Assessment										
Parameter	Parameter	Unit	A1-A3	A4	A5	B4	В6	C2	C3	C4	D
GWP	Global warming potential	kg CO <sub>2</sub> -Eq.	4.4E+01	6.7E-02	8.0E-03	4.6E+01	3.3E-02	2.1E-02	1.7E+00	4.0E-02	-6.5E+01
ODP	Depletion potential of the stratospheric ozone layer	kg CFC-11 Eq.	1.3E-06	2.5E-12	2.2E-10	1.3E-06	5.3E-13	8.1E-13	3.4E-08	2.8E-09	-2.3E-06
AP Air	Acidification potential for air emissions	kg SO <sub>2</sub> -Eq.	3.5E-01	3.3E-04	2.3E-05	3.5E-01	2.8E-04	1.3E-04	7.5E-04	1.2E-04	-5.3E-01
EP	Eutrophication potential	kg(PO <sub>4</sub> ) <sup>3</sup> -Eq.	1.0E-01	5.8E-05	1.5E-04	1.1E-01	3.8E-06	7.1E-06	3.9E-04	3.5E-04	-3.2E-01
POCP	Formation potential of tropospheric ozone photochemical oxidants	kg ethane-Eq.	1.8E-02	1.5E-05	1.8E-06	3.6E-02	1.9E-03	3.5E-03	1.2E-02	2.5E-03	-4.7E+00
ADPE	Abiotic depletion potential for non-fossil resources	kg Sb-Eq.	5.2E-05	0.0E+00	3.0E-09	2.2E-01	2.8E-02	4.1E-02	1.6E-01	2.8E-02	-2.6E+01
ADPF	Abiotic depletion potential for fossil resources	MJ	4.4E+02	8.6E-01	6.4E-02	4.4E+02	3.3E-02	2.1E-02	1.7E+00	4.0E-02	-6.5E+01

<sup>\*</sup>All use phase and disposal stages have been considered and only those with non-zero values have been reported

Resource l	Use										
Parameter	Parameter	Unit	A1-A3	A4	A5	B4	В6	C2	C3	C4	D
RPR <sub>E</sub>	Renewable primary energy as energy carrier	MJ	1.9E+01	0.0E+00	3.5E-04	1.9E+01	0.0E+00	0.0E+00	1.4E-01	1.1E-02	-1.1E+01
$RPR_M$	Renewable primary energy resources as material utilization	MJ	4.4E+00	0.0E+00	2.2E-01	4.6E+00	0.0E+00	0.0E+00	0.0E+00	0.0E+00	0.0E+00
NRPR <sub>E</sub>	Nonrenewable primary energy as energy carrier	MJ	4.6E+02	8.6E-01	6.4E-02	4.6E+02	4.6E-01	2.7E-01	1.5E+00	2.6E-01	-6.7E+02
NRPR <sub>M</sub>	Nonrenewable primary energy as material utilization	MJ	2.3E+01	0.0E+00	1.1E+00	2.4E+01	0.0E+00	0.0E+00	0.0E+00	0.0E+00	0.0E+00
SM	Use of secondary material	kg	0.0E+00								
RSF	Use of renewable secondary fuels	MJ	0.0E+00								
NRSF	Use of nonrenewable secondary fuels	MJ	0.0E+00								
RE	Energy recovered from disposed waste	MJ	0.0E+00	-6.8E+02							
FW	Use of net fresh water	m <sup>3</sup>	1.1E-01	0.0E+00	1.4E-05	1.6E-01	0.0E+00	0.0E+00	4.6E-02	1.4E-04	-1.4E-01

<sup>\*</sup>All use phase and disposal stages have been considered and only those with non-zero values have been reported



Southwire AL 600V UD

Energy Distribution Networks Cable





According to ISO 14025, EN 15804, and ISO 21930:2017

Results below contain the output flows and wastes throughout the life cycle of the product.

<b>Output Flow</b>	s and Waste Categor	ries									
Parameter	Parameter	Unit	A1-A3	A4	A5	B4	В6	C2	C3	C4	D
HWD	Hazardous waste disposed	kg	4.1E-05	0.0E+00	2.0E-06	4.3E-05	0.0E+00	0.0E+00	0.0E+00	0.0E+00	0.0E+00
NHWD	Non-hazardous waste disposed	kg	3.6E-02	0.0E+00	8.6E-02	3.9E-01	0.0E+00	0.0E+00	0.0E+00	2.7E-01	0.0E+00
HLRW	High-level radioactive waste	kg	1.1E-01	0.0E+00	1.4E-05	1.1E-01	0.0E+00	0.0E+00	6.9E-06	1.3E-06	0.0E+00
ILLRW	Intermediate- and low- level radioactive waste	kg	0.0E+00								
CRU	Components for re-use	kg	0.0E+00								
MR	Materials for recycling	kg	1.2E-01	0.0E+00	2.6E-01	1.9E+00	0.0E+00	0.0E+00	1.5E+00	0.0E+00	0.0E+00
MER	Materials for energy recovery	kg	0.0E+00	0.0E+00	2.1E-02	5.3E-01	0.0E+00	0.0E+00	5.1E-01	0.0E+00	0.0E+00
EE	Recovered energy exported from system	MJ	0.0E+00	0.0E+00	0.0E+00	1.0E+01	0.0E+00	0.0E+00	1.0E+01	0.0E+00	0.0E+00

<sup>\*</sup>All use phase and disposal stages have been considered and only those with non-zero values have been reported

Resource Use         Parameter         Unit         A1-A3         A4         A5         B4         B6         C2         C3         C4         D													
Parameter	Parameter	Unit	A1-A3	A4	A5	B4	В6	C2	C3	C4	D		
BCRP	Biogenic Carbon Removal from Product	kg CO <sub>2</sub>	0.0E+00										
BCEP	Biogenic Carbon Emissions from Product	kg CO₂	0.0E+00										
BCRK	Biogenic Carbon Removal from Packaging	kg CO <sub>2</sub>	7.2E-02	0.0E+00	0.0E+00	7.2E-02	0.0E+00	0.0E+00	0.0E+00	0.0E+00	0.0E+00		
BCEK	Biogenic Carbon Emissions from Packaging	kg CO <sub>2</sub>	0.0E+00	0.0E+00	7.2E-02	7.2E-02	0.0E+00	0.0E+00	0.0E+00	0.0E+00	0.0E+00		
BCEW	Biogenic Carbon Emissions from Combustion of Waste from Renewable Sources Used in Production Process	kg CO <sub>2</sub>	0.0E+00										
CCE	Calcination Carbon Emissions	kg CO₂	0.0E+00										
CCR	Carbonation Carbon Removal	kg CO <sub>2</sub>	0.0E+00										
CWNR	Carbon Emissions from Combustion of Waste from Non-renewable Sources Used in Production Process	kg CO₂	0.0E+00										

<sup>\*</sup>All use phase and disposal stages have been considered and only those with non-zero values have been reported



Southwire AL 600V UD

**Energy Distribution Networks Cable** 

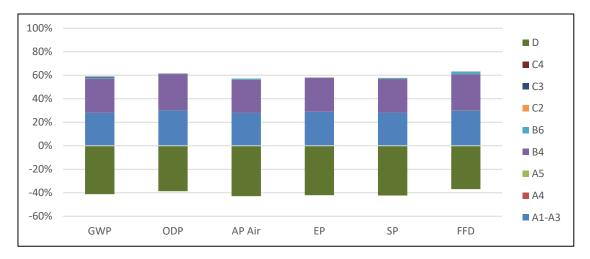




According to ISO 14025, EN 15804, and ISO 21930:2017

### LCA Interpretation - 55417801 (350/4)

The production life cycle stage (A1-A3) and in life energy usage (B6) dominate the impacts across all impact categories. This is due to the upstream production of materials used in the product, along with electricity use in the manufacturing of the product and the consumption of electricity during the cable's usage. With one replacement required over a life-span of a building, the replacement stage (B4) dominates from duplicating these stages. Module B4 excludes operational energy use and all benefits and loads beyond the system boundary. As one replacement occurs in the specified building service life, module B6 includes the energy usage of two products and module D includes the benefits of two products.



## LCA Results - 55418801 (500/3)

				- 0,							
TRACI 2.1 I	mpact Assessment										
Parameter	Parameter	Unit	A1-A3	A4	A5	B4	В6	C2	C3	C4	D
GWP	Global warming potential	kg CO <sub>2</sub> -Eq.	4.7E+01	7.0E-02	7.6E-03	4.9E+01	3.3E-02	2.2E-02	1.7E+00	3.9E-02	-6.9E+01
ODP	Depletion potential of the stratospheric ozone layer	kg CFC-11 Eq.	1.9E-06	2.7E-12	3.0E-10	2.0E-06	5.3E-13	8.4E-13	3.3E-08	2.7E-09	-2.4E-06
AP Air	Acidification potential for air emissions	kg SO₂-Eq.	3.6E-01	4.2E-04	3.0E-05	3.7E-01	2.8E-04	1.3E-04	7.4E-04	1.1E-04	-5.6E-01
EP	Eutrophication potential	kg N-Eq.	2.4E-01	2.3E-05	4.3E-04	2.4E-01	3.8E-06	7.3E-06	3.8E-04	3.5E-04	-3.4E-01
SP	Smog formation potential	kg O <sub>3</sub> -Eq.	3.3E+00	1.1E-02	8.0E-04	3.3E+00	1.9E-03	3.6E-03	1.2E-02	2.4E-03	-5.0E+00
FFD	Fossil Fuel Depletion	MJ-surplus	2.2E+01	1.3E-01	9.8E-03	2.3E+01	2.8E-02	4.2E-02	1.5E-01	2.8E-02	-2.7E+01

<sup>\*</sup>All use phase and disposal stages have been considered and only those with non-zero values have been reported



Southwire AL 600V UD

Energy Distribution Networks Cable





According to ISO 14025, EN 15804, and ISO 21930:2017

Results shown below were calculated using CML 2001 - April 2013 Methodology.

CML 4.1 li	mpact Assessment										
Parameter	Parameter	Unit	A1-A3	A4	A5	B4	В6	C2	C3	C4	D
GWP	Global warming potential	kg CO <sub>2</sub> -Eq.	4.7E+01	7.0E-02	8.4E-03	4.9E+01	3.3E-02	2.2E-02	1.7E+00	3.9E-02	-6.9E+01
ODP	Depletion potential of the stratospheric ozone layer	kg CFC-11 Eq.	1.4E-06	2.6E-12	2.3E-10	1.4E-06	5.3E-13	8.4E-13	3.3E-08	2.7E-09	-2.4E-06
AP Air	Acidification potential for air emissions	kg SO <sub>2</sub> -Eq.	3.8E-01	3.4E-04	2.4E-05	3.8E-01	2.8E-04	1.3E-04	7.4E-04	1.1E-04	-5.6E-01
EP	Eutrophication potential	kg(PO <sub>4</sub> ) <sup>3</sup> -Eq.	1.1E-01	6.1E-05	1.6E-04	1.1E-01	3.8E-06	7.3E-06	3.8E-04	3.5E-04	-3.4E-01
POCP	Formation potential of tropospheric ozone photochemical oxidants	kg ethane-Eq.	1.9E-02	1.6E-05	1.9E-06	3.7E-02	1.9E-03	3.6E-03	1.2E-02	2.4E-03	-5.0E+00
ADPE	Abiotic depletion potential for non-fossil resources	kg Sb-Eq.	5.4E-05	0.0E+00	3.1E-09	2.2E-01	2.8E-02	4.2E-02	1.5E-01	2.8E-02	-2.7E+01
ADPF	Abiotic depletion potential for fossil resources	MJ	4.6E+02	8.9E-01	6.7E-02	4.6E+02	3.3E-02	2.2E-02	1.7E+00	3.9E-02	-6.9E+01

<sup>\*</sup>All use phase and disposal stages have been considered and only those with non-zero values have been reported

Resource l	Use										
Parameter	Parameter	Unit	A1-A3	A4	A5	B4	В6	C2	C3	C4	D
$RPR_{E}$	Renewable primary energy as energy carrier	MJ	2.0E+01	0.0E+00	3.6E-04	2.0E+01	0.0E+00	0.0E+00	1.4E-01	1.1E-02	-1.2E+0
$RPR_M$	Renewable primary energy resources as material utilization	MJ	4.6E+00	0.0E+00	2.3E-01	4.8E+00	0.0E+00	0.0E+00	0.0E+00	0.0E+00	0.0E+00
NRPR <sub>E</sub>	Nonrenewable primary energy as energy carrier	MJ	4.8E+02	8.9E-01	6.7E-02	4.9E+02	4.6E-01	2.8E-01	1.4E+00	2.6E-01	-7.1E+02
NRPR <sub>M</sub>	Nonrenewable primary energy as material utilization	MJ	2.1E+01	0.0E+00	1.1E+00	2.3E+01	0.0E+00	0.0E+00	0.0E+00	0.0E+00	0.0E+00
SM	Use of secondary material	kg	0.0E+00								
RSF	Use of renewable secondary fuels	MJ	0.0E+00								
NRSF	Use of nonrenewable secondary fuels	MJ	0.0E+00								
RE	Energy recovered from disposed waste	MJ	0.0E+00	-7.2E+02							
FW	Use of net fresh water	m <sup>3</sup>	1.2E-01	0.0E+00	1.4E-05	1.6E-01	0.0E+00	0.0E+00	4.6E-02	1.3E-04	-1.5E-01

<sup>\*</sup>All use phase and disposal stages have been considered and only those with non-zero values have been reported



Southwire AL 600V UD

Energy Distribution Networks Cable





According to ISO 14025, EN 15804, and ISO 21930:2017

Results below contain the output flows and wastes throughout the life cycle of the product.

<b>Output Flow</b>	s and Waste Categoi	ries									
Parameter	Parameter	Unit	A1-A3	A4	A5	B4	В6	C2	C3	C4	D
HWD	Hazardous waste disposed	kg	4.2E-05	0.0E+00	2.1E-06	4.5E-05	0.0E+00	0.0E+00	0.0E+00	0.0E+00	0.0E+00
NHWD	Non-hazardous waste disposed	kg	3.8E-02	0.0E+00	8.9E-02	4.1E-01	0.0E+00	0.0E+00	0.0E+00	2.9E-01	0.0E+00
HLRW	High-level radioactive waste	kg	1.2E-01	0.0E+00	1.4E-05	1.2E-01	0.0E+00	0.0E+00	6.8E-06	1.2E-06	0.0E+00
ILLRW	Intermediate- and low- level radioactive waste	kg	0.0E+00								
CRU	Components for re-use	kg	0.0E+00								
MR	Materials for recycling	kg	1.2E-01	0.0E+00	2.7E-01	2.0E+00	0.0E+00	0.0E+00	1.6E+00	0.0E+00	0.0E+00
MER	Materials for energy recovery	kg	0.0E+00	0.0E+00	2.2E-02	5.0E-01	0.0E+00	0.0E+00	4.8E-01	0.0E+00	0.0E+00
EE	Recovered energy exported from system	MJ	0.0E+00	0.0E+00	0.0E+00	9.4E+00	0.0E+00	0.0E+00	9.4E+00	0.0E+00	0.0E+00

<sup>\*</sup>All use phase and disposal stages have been considered and only those with non-zero values have been reported

Resource	Use										
Parameter	Parameter	Unit	A1-A3	A4	A5	B4	В6	C2	C3	C4	D
BCRP	Biogenic Carbon Removal from Product	kg CO₂	0.0E+00								
BCEP	Biogenic Carbon Emissions from Product	kg CO₂	0.0E+00								
BCRK	Biogenic Carbon Removal from Packaging	kg CO₂	7.5E-02	0.0E+00	0.0E+00	7.5E-02	0.0E+00	0.0E+00	0.0E+00	0.0E+00	0.0E+00
BCEK	Biogenic Carbon Emissions from Packaging	kg CO₂	0.0E+00	0.0E+00	7.5E-02	7.5E-02	0.0E+00	0.0E+00	0.0E+00	0.0E+00	0.0E+00
BCEW	Biogenic Carbon Emissions from Combustion of Waste from Renewable Sources Used in Production Process	kg CO₂	0.0E+00								
CCE	Calcination Carbon Emissions	kg CO <sub>2</sub>	0.0E+00								
CCR	Carbonation Carbon Removal	kg CO₂	0.0E+00								
CWNR	Carbon Emissions from Combustion of Waste from Non-renewable Sources Used in Production Process	kg CO₂	0.0E+00								

<sup>\*</sup>All use phase and disposal stages have been considered and only those with non-zero values have been reported



Southwire AL 600V UD

**Energy Distribution Networks Cable** 

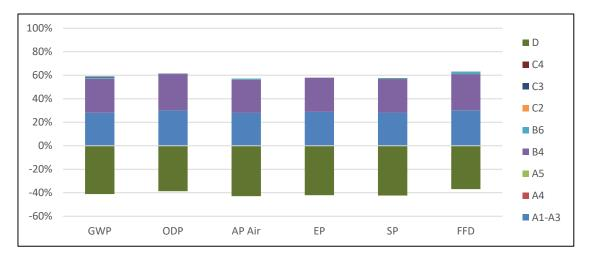




According to ISO 14025, EN 15804, and ISO 21930:2017

### LCA Interpretation - 55418801 (500/3)

The production life cycle stage (A1-A3) and in life energy usage (B6) dominate the impacts across all impact categories. This is due to the upstream production of materials used in the product, along with electricity use in the manufacturing of the product and the consumption of electricity during the cable's usage. With one replacement required over a life-span of a building, the replacement stage (B4) dominates from duplicating these stages. Module B4 excludes operational energy use and all benefits and loads beyond the system boundary. As one replacement occurs in the specified building service life, module B6 includes the energy usage of two products and module D includes the benefits of two products.



# LCA Results - 69231901 (350/4)

<b>TRACI 2.1 I</b>	mpact Assessment										
Parameter	Parameter	Unit	A1-A3	A4	A5	B4	В6	C2	C3	C4	D
GWP	Global warming potential	kg CO <sub>2</sub> -Eq.	4.5E+01	6.9E-02	7.5E-03	4.7E+01	3.3E-02	2.2E-02	1.9E+00	4.4E-02	-6.6E+01
ODP	Depletion potential of the stratospheric ozone layer	kg CFC-11 Eq.	1.8E-06	2.6E-12	3.0E-10	1.9E-06	5.3E-13	8.4E-13	3.7E-08	3.0E-09	-2.3E-06
AP Air	Acidification potential for air emissions	kg SO <sub>2</sub> -Eq.	3.4E-01	4.1E-04	2.9E-05	3.5E-01	2.8E-04	1.3E-04	8.2E-04	1.3E-04	-5.4E-01
EP	Eutrophication potential	kg N-Eq.	2.2E-01	2.3E-05	4.2E-04	2.2E-01	3.8E-06	7.3E-06	4.2E-04	3.8E-04	-3.2E-01
SP	Smog formation potential	kg O₃-Eq.	3.1E+00	1.1E-02	7.9E-04	3.2E+00	1.9E-03	3.6E-03	1.3E-02	2.7E-03	-4.7E+00
FFD	Fossil Fuel Depletion	MJ-surplus	2.2E+01	1.3E-01	9.7E-03	2.3E+01	2.8E-02	4.2E-02	1.7E-01	3.1E-02	-2.7E+01

<sup>\*</sup>All use phase and disposal stages have been considered and only those with non-zero values have been reported



Southwire AL 600V UD

Energy Distribution Networks Cable





According to ISO 14025, EN 15804, and ISO 21930:2017

Results shown below were calculated using CML 2001 - April 2013 Methodology.

CML 4.1 li	mpact Assessment										
Parameter	Parameter	Unit	A1-A3	A4	A5	B4	В6	C2	C3	C4	D
GWP	Global warming potential	kg CO <sub>2</sub> -Eq.	4.5E+01	6.9E-02	8.3E-03	4.7E+01	3.3E-02	2.2E-02	1.9E+00	4.4E-02	-6.6E+01
ODP	Depletion potential of the stratospheric ozone layer	kg CFC-11 Eq.	1.3E-06	2.6E-12	2.3E-10	1.3E-06	5.3E-13	8.4E-13	3.7E-08	3.0E-09	-2.3E-06
AP Air	Acidification potential for air emissions	kg SO <sub>2</sub> -Eq.	3.6E-01	3.4E-04	2.4E-05	3.6E-01	2.8E-04	1.3E-04	8.2E-04	1.3E-04	-5.4E-01
EP	Eutrophication potential	$kg(PO_4)^3$ -Eq.	1.1E-01	6.0E-05	1.6E-04	1.1E-01	3.8E-06	7.3E-06	4.2E-04	3.8E-04	-3.2E-01
POCP	Formation potential of tropospheric ozone photochemical oxidants	kg ethane-Eq.	1.8E-02	1.6E-05	1.9E-06	3.8E-02	1.9E-03	3.6E-03	1.3E-02	2.7E-03	-4.7E+00
ADPE	Abiotic depletion potential for non-fossil resources	kg Sb-Eq.	5.3E-05	0.0E+00	3.1E-09	2.4E-01	2.8E-02	4.2E-02	1.7E-01	3.1E-02	-2.7E+01
ADPF	Abiotic depletion potential for fossil resources	MJ	4.4E+02	8.9E-01	6.6E-02	4.5E+02	3.3E-02	2.2E-02	1.9E+00	4.4E-02	-6.6E+01

<sup>\*</sup>All use phase and disposal stages have been considered and only those with non-zero values have been reported

Resource l	Jse										
Parameter	Parameter	Unit	A1-A3	A4	A5	B4	В6	C2	C3	C4	D
RPRE	Renewable primary energy as energy carrier	MJ	1.9E+01	0.0E+00	3.6E-04	1.9E+01	0.0E+00	0.0E+00	1.5E-01	1.2E-02	-1.1E+01
RPR <sub>M</sub>	Renewable primary energy resources as material utilization	MJ	4.6E+00	0.0E+00	2.3E-01	4.8E+00	0.0E+00	0.0E+00	0.0E+00	0.0E+00	0.0E+00
NRPR <sub>E</sub>	Nonrenewable primary energy as energy carrier	MJ	4.6E+02	8.9E-01	6.7E-02	4.6E+02	4.6E-01	2.8E-01	1.6E+00	2.9E-01	-6.8E+02
$NRPR_{M}$	Nonrenewable primary energy as material utilization	MJ	2.6E+01	0.0E+00	1.3E+00	2.7E+01	0.0E+00	0.0E+00	0.0E+00	0.0E+00	0.0E+00
SM	Use of secondary material	kg	0.0E+00								
RSF	Use of renewable secondary fuels	MJ	0.0E+00								
NRSF	Use of nonrenewable secondary fuels	MJ	0.0E+00								
RE	Energy recovered from disposed waste	MJ	0.0E+00	-6.9E+02							
FW	Use of net fresh water	m <sup>3</sup>	1.1E-01	0.0E+00	1.4E-05	1.6E-01	0.0E+00	0.0E+00	5.1E-02	1.5E-04	-1.4E-01

<sup>\*</sup>All use phase and disposal stages have been considered and only those with non-zero values have been reported



Southwire AL 600V UD

**Energy Distribution Networks Cable** 





According to ISO 14025, EN 15804, and ISO 21930:2017

Results below contain the output flows and wastes throughout the life cycle of the product.

<b>Output Flow</b>	s and Waste Categor	ries									
Parameter	Parameter	Unit	A1-A3	A4	A5	B4	В6	C2	C3	C4	D
HWD	Hazardous waste disposed	kg	4.2E-05	0.0E+00	2.1E-06	4.4E-05	0.0E+00	0.0E+00	0.0E+00	0.0E+00	0.0E+00
NHWD	Non-hazardous waste disposed	kg	3.8E-02	0.0E+00	8.9E-02	3.9E-01	0.0E+00	0.0E+00	0.0E+00	2.7E-01	0.0E+00
HLRW	High-level radioactive waste	kg	1.1E-01	0.0E+00	1.4E-05	1.1E-01	0.0E+00	0.0E+00	7.5E-06	1.4E-06	0.0E+00
ILLRW	Intermediate- and low- level radioactive waste	kg	0.0E+00								
CRU	Components for re-use	kg	0.0E+00								
MR	Materials for recycling	kg	1.2E-01	0.0E+00	2.7E-01	1.9E+00	0.0E+00	0.0E+00	1.5E+00	0.0E+00	0.0E+00
MER	Materials for energy recovery	kg	0.0E+00	0.0E+00	2.2E-02	6.1E-01	0.0E+00	0.0E+00	5.8E-01	0.0E+00	0.0E+00
EE	Recovered energy exported from system	MJ	0.0E+00	0.0E+00	0.0E+00	1.1E+01	0.0E+00	0.0E+00	1.1E+01	0.0E+00	0.0E+00

<sup>\*</sup>All use phase and disposal stages have been considered and only those with non-zero values have been reported

Resource l	Jse										
Parameter	Parameter	Unit	A1-A3	A4	A5	B4	В6	C2	C3	C4	D
BCRP	Biogenic Carbon Removal from Product	kg CO <sub>2</sub>	0.0E+00								
BCEP	Biogenic Carbon Emissions from Product	kg CO <sub>2</sub>	0.0E+00								
BCRK	Biogenic Carbon Removal from Packaging	kg CO <sub>2</sub>	7.5E-02	0.0E+00	0.0E+00	7.5E-02	0.0E+00	0.0E+00	0.0E+00	0.0E+00	0.0E+00
BCEK	Biogenic Carbon Emissions from Packaging	kg CO <sub>2</sub>	0.0E+00	0.0E+00	7.5E-02	7.5E-02	0.0E+00	0.0E+00	0.0E+00	0.0E+00	0.0E+00
BCEW	Biogenic Carbon Emissions from Combustion of Waste from Renewable Sources Used in Production Process	kg CO₂	0.0E+00								
CCE	Calcination Carbon Emissions	kg CO <sub>2</sub>	0.0E+00								
CCR	Carbonation Carbon Removal	kg CO <sub>2</sub>	0.0E+00								
CWNR	Carbon Emissions from Combustion of Waste from Non-renewable Sources Used in Production Process	kg CO₂	0.0E+00								

<sup>\*</sup>All use phase and disposal stages have been considered and only those with non-zero values have been reported



Southwire AL 600V UD

Energy Distribution Networks Cable

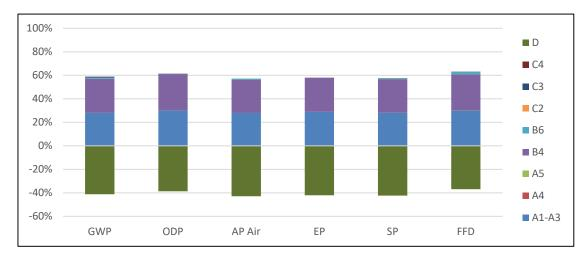




According to ISO 14025, EN 15804, and ISO 21930:2017

### LCA Interpretation - 69231901 (350/4)

The production life cycle stage (A1-A3) and in life energy usage (B6) dominate the impacts across all impact categories. This is due to the upstream production of materials used in the product, along with electricity use in the manufacturing of the product and the consumption of electricity during the cable's usage. With one replacement required over a life-span of a building, the replacement stage (B4) dominates from duplicating these stages. Module B4 excludes operational energy use and all benefits and loads beyond the system boundary. As one replacement occurs in the specified building service life, module B6 includes the energy usage of two products and module D includes the benefits of two products.





Southwire AL 600V UD

**Energy Distribution Networks Cable** 





According to ISO 14025, EN 15804, and ISO 21930:2017

### **Additional Environmental Information**

#### **Environmental and Health During Manufacturing**

At Southwire, we nurture the culture of a "Southwire family" and we work each day to enhance the lives of our employees by building a workplace that is diverse, supportive and engaging. Safety and health are top priorities, and we will always treat each other with dignity and respect. Southwire is committed to operating its facilities in compliance with applicable local, state/provincial, and federal environmental, health and safety (EHS) regulations, as well as implementing more stringent internal standards when necessary to protect our environment, our employees, and the general public. We are dedicated to prevent, reduce or eliminate pollution and health and safety risks at the source and are committed to continual improvement of our management systems to enhance performance, engage employees, and work toward a culture of zero incidents. Southwire recognizes the universal need for care and protection of our natural resources. In addition, Southwire acknowledges that our greatest asset is our people, and we seek to create a workplace where employee safety and health are always top priority.

#### **Environmental and Health During Installation**

There is no harmful emissive potential. No damage to health or impairment is expected under normal use corresponding to the intended use of the product.

#### **Extraordinary Effects**

#### Fire

Cable is specified for use up to 60C and complies with EN50575 EuroClass performance such as Dca, s2, d2, a1 or the IEC 60332-1 flammability test.

Water

None.

**Mechanical Destruction** 

None.

#### **Delayed Emissions**

Global warming potential is calculated using the TRACI 2.1 and CML 4.1 impact assessment methodologies. Delayed emissions are not considered.

#### **Environmental Activities and Certifications**

Southwire monitors and changes processes and/or raw materials, where feasible, to reduce the volume and toxicity of waste generated. Wastes that are unavoidably generated are managed in accordance with regulatory agency-approved methods, and we recycle and reuse waste materials to the greatest extent feasible. Healthy air is vital to the well-being of the Southwire employees, the general public, and the environment. Through a variety of control technologies and operational measures, Southwire strives to minimize our pollutant emissions from our activities. In addition, we have established voluntary targets to reduce some of our air emissions beyond regulatory requirements. Southwire recognizes that water is an essential natural resource that is critical to our communities, the environment, and our business operations. We conserve water by minimizing the water consumption intensity associated with our operations and activities. We also seek to reduce or eliminate wastewaters from our processes where feasible and maintain the quality of our wastewater discharges within applicable regulatory limits. Southwire has achieved ISO 14001 certification at several of our manufacturing facilities.

#### **Further Information**

Southwire Company One Southwire Drive Carrollton, GA 30119 USA



### Southwire AL 600V UD

Energy Distribution Networks Cable





According to ISO 14025, EN 15804, and ISO 21930:2017

# References

- PCR Part A	The Norwegian EPD Foundation: NPCR Part A: Construction Products and Services, v1.0, 2017.
- PCR Part B	The Norwegian EPD Foundation: NPCR 027 Part B: Electrical Cables and Wires, v1.0, October 2020.
- Secondary PCR Part A	PEP ecopassport Program: Product Category Rules for Electrical, Electronic and HVAC-R Products, v3.0, April 2015.
- Secondary PCR Part B	PEP ecopassport Program: Product Specific Rules for Wores, Cables and Accessories, v3.0, October 2015.
- SimaPro v9.2	PRe Sustainability. SimaPro Life Cycle Assessment version 9.2 (software).
- ISO 14025	ISO 14025:2011-10, Environmental labels and declarations — Type III environmental declarations — Principles and procedures.
- ISO 14040	ISO 14040:2009-11, Environmental management — Life cycle assessment — Principles and framework.
- ISO 14044	ISO 14044:2006-10, Environmental management — Life cycle assessment — Requirements and guidelines.
- EN 15804	EN 15804:2012-04: Sustainability of construction works — Environmental Product Declarations — Core rules for the product category of construction product
- ULE 2020	UL Environment, General Program Instructions, v2.5, March 2020.
- ULE 2020 - ISO 21930: 2017	
	ISO 21930:2017, Sustainability in buildings and civil engineering works - Core rules for environmental product declarations of
<ul><li>ISO 21930: 2017</li><li>Characterization</li></ul>	ISO 21930:2017, Sustainability in buildings and civil engineering works - Core rules for environmental product declarations of construction products and services.
<ul><li>ISO 21930: 2017</li><li>Characterization Method</li><li>Characterization</li></ul>	ISO 21930:2017, Sustainability in buildings and civil engineering works - Core rules for environmental product declarations of construction products and services.  IPCC. 2014. Climate Change 2013. The Physical Science Basis. Cambridge University Press. (http://www.ipcc.ch/report/ar5/wg1/).
<ul> <li>ISO 21930: 2017</li> <li>Characterization Method</li> <li>Characterization Method</li> <li>Characterization</li> </ul>	ISO 21930:2017, Sustainability in buildings and civil engineering works - Core rules for environmental product declarations of construction products and services.  IPCC. 2014. Climate Change 2013. The Physical Science Basis. Cambridge University Press. (http://www.ipcc.ch/report/ar5/wg1/).  Hauschild M.Z., & Wenzel H. Environmental Assessment of Products. Springer, US, Vol. 2, 1998.  Heijungs R., Guinée J.B., Huppes G., Lankreijer R.M., Udo de Haes H.A., Wegener Sleeswijk A. Environmental Life Cycle
<ul> <li>ISO 21930: 2017</li> <li>Characterization Method</li> <li>Characterization Method</li> <li>Characterization Method</li> <li>Characterization Characterization</li> </ul>	ISO 21930:2017, Sustainability in buildings and civil engineering works - Core rules for environmental product declarations of construction products and services.  IPCC. 2014. Climate Change 2013. The Physical Science Basis. Cambridge University Press. (http://www.ipcc.ch/report/ar5/wg1/).  Hauschild M.Z., & Wenzel H. Environmental Assessment of Products. Springer, US, Vol. 2, 1998.  Heijungs R., Guinée J.B., Huppes G., Lankreijer R.M., Udo de Haes H.A., Wegener Sleeswijk A. Environmental Life Cycle Assessment of Products: Guide and Backgrounds. CML. Leiden University, Leiden, 1992.  Jenkin M.E., & Hayman G.D. Photochemical ozone creation potentials for oxygenated volatile organic compounds: sensitivity to
<ul> <li>ISO 21930: 2017</li> <li>Characterization Method</li> <li>Characterization Method</li> <li>Characterization Method</li> <li>Characterization Method</li> <li>Characterization Method</li> <li>Characterization Method</li> </ul>	ISO 21930:2017, Sustainability in buildings and civil engineering works - Core rules for environmental product declarations of construction products and services.  IPCC. 2014. Climate Change 2013. The Physical Science Basis. Cambridge University Press. (http://www.ipcc.ch/report/ar5/wg1/).  Hauschild M.Z., & Wenzel H. Environmental Assessment of Products. Springer, US, Vol. 2, 1998.  Heijungs R., Guinée J.B., Huppes G., Lankreijer R.M., Udo de Haes H.A., Wegener Sleeswijk A. Environmental Life Cycle Assessment of Products: Guide and Backgrounds. CML. Leiden University, Leiden, 1992.  Jenkin M.E., & Hayman G.D. Photochemical ozone creation potentials for oxygenated volatile organic compounds: sensitivity to variations in kinetic and mechanistic parameters. Atmospheric Environment. 1999, 33 (8) pp. 1275-1293.  WMO. 1999. Scientific Assessment of Ozone Depletion: 1998, World Meteorological Organization Global Ozone Research and



Southwire AL 600V UD

**Energy Distribution Networks Cable** 





According to ISO 14025, EN 15804, and ISO 21930:2017

### **Contact Information**

#### **Study Commissioner**



Mark Rogers Sr. Product Stewardship Coordinator Southwire Company One Southwire Drive Carrollton, Georgia 30119 Tel: (770) 832-5359

Email: mark.rogers@Southwire .com

#### **LCA Practitioner**



Sustainable Solutions Corporation 155 Railroad Plaza, Suite 203 Royersford, PA 19468 USA (+1) 610 569-1047 info@sustainablesolutionscorporation.com www.sustainablesolutionscorporation.com

